| EMISSIONS | OIL | FERROUS | FREIGHT | AGRI | METALS | ENERGY | PHYSICAL FREIGHT |

## **FIS** CONTAINER FFA REPORT

info@freightinvestor.com | freightinvestorservices.com | (+44) 2070901120

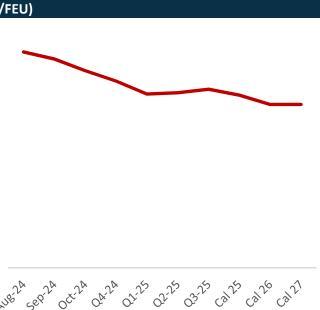
8/28/2024

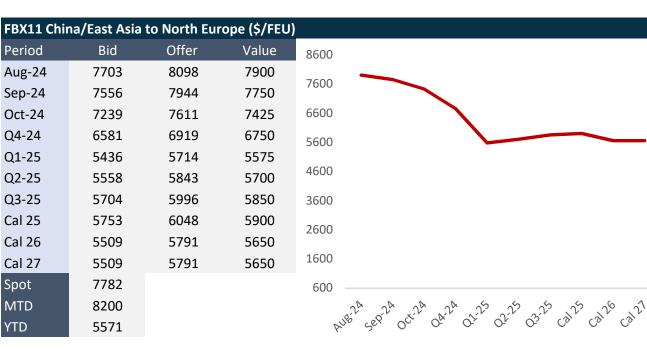
Over the last week, there was a large decline across the FBX indices. Most notably, FBX13 saw a 15% slide to \$6287, its lowest price since the end of May. FBX11 dropped by \$331, FBX03 by \$286 and FBX01 by \$242. FBX02 was the only route that saw an increase in price, up nearly 10%, to \$320.

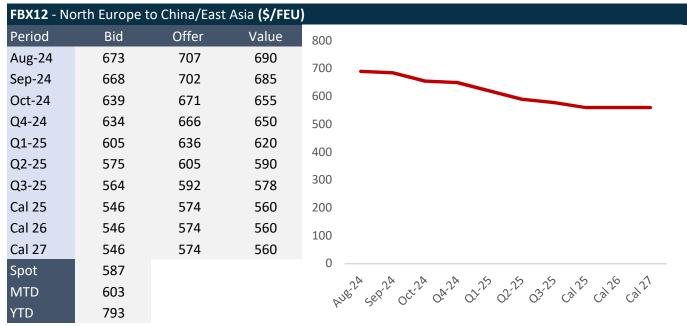
FBX01	- China/East	t Asia to North	America West	Coast (
Period	Bid	Offer	Value	8000
Aug-24	655	7 6893	6725	
Sep-24	660	6 6944	6775	7000
Oct-24	589	9 6201	6050	6000
Q4-24	560	6 5894	5750	5000
Q1-25	526	5 5535	5400	5000
Q2-25	526	5 5535	5400	4000
Q3-25	541	1 5689	5550	3000
Cal 25	531	4 5586	5450	
Cal 26	487	5 5125	5000	2000
Cal 27	487	5 5125	5000	1000
Spot	686	3		0
MTD	666	0		-
YTD	505	2		P

FBX02 - No	orth America	West Coast	to China/Eas	ist Asia
Period	Bid	Offer	Value	340
Aug-24	327	343	335	
Sep-24	327	343	335	335
Oct-24	325	341	333	330
Q4-24	302	318	310	325
Q1-25	268	282	275	525
Q2-25	300	316	308	320
Q3-25	297	313	305	315
Cal 25	300	316	308	310
Cal 26	297	313	305	
Cal 27	297	313	305	305
Spot	320			300
MTD	308			2° 2° 2° 2° 2° 2° 2° 2° 2° 2°
YTD	420			RUEL SERVE OFTE OFTE OFTE OFTE OFTE OFTE OFTE OFT

FBX03 - Ch	ina/East Asi	a to North Ai	merica East (	Coast (\$/FE
Period	Bid	Offer	Value	10000
Aug-24	9019	9481	9250	9000
Sep-24	8726	9174	8950	8000
Oct-24	8239	8661	8450	7000
Q4-24	7800	8200	8000	
Q1-25	7264	7636	7450	6000
Q2-25	7313	7688	7500	5000
Q3-25	7459	7841	7650	4000
Cal 25	7215	7585	7400	3000
Cal 26	6825	7175	7000	2000
Cal 27	6825	7175	7000	1000
Spot	9419			0 —
MTD	9525			
YTD	6769			AUB







FBX13 - Ch	ina/East Asia	to the Med	literranean (	\$/FEU)
Period	Bid	Offer	Value	8000
Aug-24	6594	6932	6763	7000
Sep-24	6428	6758	6593	7000
Oct-24	6136	6450	6293	6000
Q4-24	5704	5996	5850	5000
Q1-25	4388	4613	4500	
Q2-25	4534	4766	4650	4000
Q3-25	4583	4818	4700	3000
Cal 25	4436	4664	4550	2000
Cal 26	4290	4510	4400	
Cal 27	4290	4510	4400	1000
Spot	6287			0
MTD	7322			D
YTD	5998			P

## Written by Kieran Walsh

KieranW@freightinvestor.com t: +44 (0) 204 519 2856 m: +44 (0) 7749701509

The information provided in this communication is not intended for retail clients. It is general in nature only and does not constitute advice or an offer to sell, or the solicitation of an offer to purchase any swap or other financial instruments, nor constitute any recommendation on our part. The information has been prepared without considering your investment objectives, financial situation, or knowledge and experience. This material is not a research report and is not intended as such. FIS is not responsible for any trading decisions taken based on this communication. Trading swaps and over-the-counter derivatives, exchange-traded derivatives, and options involve substantial risk and are not suitable for all investors. You are advised to perform an independent investigation to determine whether a transaction is suitable for you. No part of this material may be copied or duplicated in any form by any means or redistributed without our prior written consent. Freight Investor Services Ltd (FIS) is authorised and regulated by the Financial Conduct Authority (FRN: 211452) and is a member of the National Futures Association ("NFA"). Freight Investor Services PTE Ltd ('FIS PTE') is a private limited company, incorporated and registered in Singapore with company number 200603922G, and has subsidiary offices in India and Shanghai. Freight Investor Solutions DMCC ('FIS DMCC') is a private limited company, incorporated and registered in Dubai with company number DMCC1225. Further information about FIS including the location of its offices can be found on our website