

Capesize & Panamax FFA Daily Report

London +44 20 7090 1120 - info@freightinvestor.com | Singapore +65 6535 5189 - info@freightinvestor.asia Shanghai +86 21 6335 4002 | Dubai +971 4 4493900

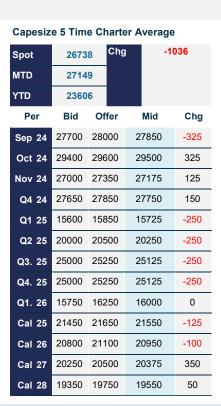
04 September 2024

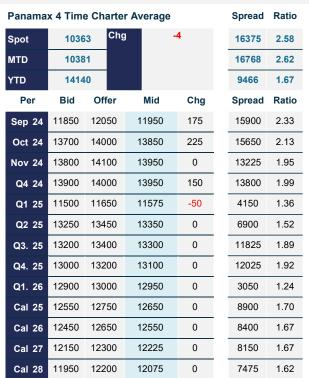
Capesize Commentary

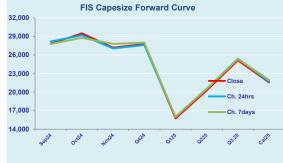
The market opened with some selling on the prompts, with Sept initially sold at \$28000, \$27900 and then \$27750 before dropping further with \$27500 sold. Oct traded at \$28750, Q4 sold down to \$27100, which printed a few times. The index came in -\$1036 which was in line with expectations and the market continued to trade at the levels seen pre index. As the afternoon went on, some curve rangebound with the market offered at the day's highs. strong buy flows came into the market with Sept paid up to a high of \$28000, Oct paid up to \$29500 and Q4 paid up to a high of \$27900, which was an impressive revival relative to the morning session. Have a great evening.

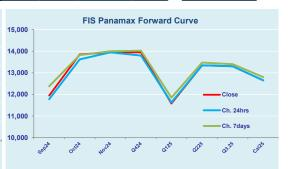
Panamax Commentary

A rangebound day once again for the Panamax market. Regardless of the Capes coming off in the morning the Panamax market remained stable at low levels. September traded up to \$12000 while the October and Q4 traded up to \$13750 and \$14000, respectively. Narrow intraday trading ranges left the









Disclaimer: The information provided in this communication is not intended for retail clients. It is general in nature only and does not constitute advice or an offer to sell, or the solicitation of an offer to purchase any swap or other financial instruments, nor constitute any recommendation on our part. The information has been prepared without considering your investment objectives, financial situation, or knowledge and experience. This material is not a research report and is not intended as such. FIS is not responsible for any trading decisions taken based on this communication. Trading swaps and over-thecounter derivatives, exchange-traded derivatives, and options involve substantial risk and are not suitable for all investors. You are advised to perform an independent investigation to determine whether a transaction is suitable for you. No part of this material may be copied or duplicated in any form by any means or redistributed without our prior written consent. Freight Investor Services Ltd (FIS) is authorised and regulated by the Financial Conduct Authority (FRN: 211452) and is a member of the National Futures Association ("NFA"). Freight Investor Services PTE Ltd ('FIS PTE') is a private limited company, incorporated and registered in Singapore with company number 200603922G, and has subsidiary offices in India and Shanghai. Freight Investor Solutions DMCC ('FIS DMCC') is a private limited company, incorporated and registered in Dubai with company number DMCC1225. Further information about FIS including the location of its offices can be found on our website at www.freightinvestorservices.com

FIS

Capesize & Panamax FFA Daily Report

London +44 20 7090 1120 - info@freightinvestor.com | Singapore +65 6535 5189 - info@freightinvestor.asia Shanghai +86 21 6335 4002 | Dubai +971 4 4493900

04 September 2024

Capesize C3

Spot	27.74	4	Chg		-0.38	
MTD	27.99	9				
YTD	25.90	0				
Per	Bid	Of	fer		Mid	Chg
Sep 24	27.00	28.	.00	2	27.50	0.00
Oct 24	26.75	28.00		27.38		0.00
Nov 24	26.75	28.00		2	27.38	0.00
Q4 24	27.00	28.	8.00		27.50	0.00
Q1 25	21.50	23.	.00	2	22.25	0.00
Cal 25	22.00	24.	.00	2	23.00	0.00
Cal 26	20.25	21.00		2	20.63	0.00

Capesize C5

Spot	11.1	4 C	hg	-0.63		16.61	2.49
MTD	11.5	6				16.42	2.42
YTD	10.3	9				15.52	2.49
Per	Bid	Offer	Mid	Chg		Spread	Ratio
Sep 24	10.75	11.00	10.88	-0.13		16.63	2.53
Oct 24	10.90	11.15	11.03	-0.03		16.35	2.48
Nov 24	10.75	11.25	11.00	0.00		16.38	2.49
Q4 24	10.75	11.25	11.00	0.00		16.50	2.50
Q1 25	8.25	8.75	8.50	0.00		13.75	2.62
Cal 25	9.10	9.60	9.35	0.00		13.65	2.46
Cal 26	8.75	9.75	9.25	0.00		11.38	2.23

Spread Ratio

Capesize C7

Capesize Ci						
Spot	12.4	12.41		ng	-0.09	
MTD	12.38	3				
YTD	12.93	3				
Per	Bid	Of	fer		Mid	Chg
Sep 24	14.20	15	.20	1	14.70	0.00
Oct 24	14.15	15	.15	14.65		0.00
Nov 24	13.90	14	.90	1	14.40	0.00
Q4 24	13.90	14	.00	1	13.95	0.00
Q1 25	12.00	14	.90	1	13.45	0.00
Cal 25	12.15	13.15		1	12.65	0.00
Cal 26	10.70	11.70		1	11.20	0.00
Cal 27	0.00	0.	00		0.00	0.00

Panamax P6

Spot	12627		Chg		-219	
MTD	12824					
YTD	1709	7				
Per	Bid	Of	fer		Mid	Chg
Sep 24	17600	18000		17800		0
Oct 24	17850	182	250	18050		0
Nov 24	17850	182	250	18050		0
Q4 24	17600	180	000	17800		0
Q1 25	14800	152	250	15025		0

Panamax P1A

Spot	8430	Chg	-160
MTD	8570		
YTD	13989		

Panamax 2A

Spot	21759	Chg	-274
MTD	22002		
YTD	25792		

Panamax 3A

Spot	12332	Chg	494
MTD	11946		
YTD	14468		

Spot Price Source: Baltic Page 2 of 2