

## **Capesize & Panamax FFA Daily Report**

London +44 20 7090 1120 - info@freightinvestor.com | Singapore +65 6535 5189 - info@freightinvestor.asia Shanghai +86 21 6335 4002 | Dubai +971 4 4493900

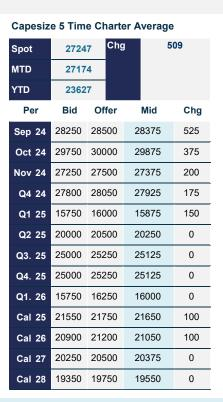
#### 05 September 2024

#### Capesize Commentary

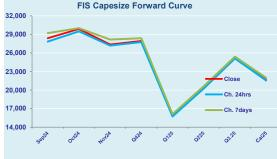
The market opened higher today with cape sept trading at 28700 and 28500 to kick of the days trading. Voyage was active trading between 11.0-11.10 on sept and oct trading 11.05. TC Oct was trading between 29500-30000. There was a mini sell off post index with q4 selling down to 27750 and sept down to 28000. This proved to be short lived with buyers returning to the mkt pushing back to 28500 on sept, 28000 on q4 and 29900 on oct. Have a very good evening.

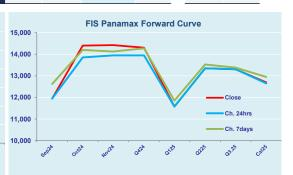
#### **Panamax Commentary**

Once again there was significant back-and-forth movement. Early morning bid support for the front with September and October trading above \$12,000 and \$14,000 respectively, was shortly lived with Cape selling impetus relive. Post index (-\$43) saw Panamax September and October contracts fell back below their early levels, while Q4 traded above \$14,000. The Cal25 traded up \$150 before coming back down to opening levels at the close. Close of play left us offered just below the highs.



| Panama |       | Spread | Ratio               |     |      |        |       |
|--------|-------|--------|---------------------|-----|------|--------|-------|
| Spot   | 1031  | 0 Chg  | ng <mark>-53</mark> |     |      | 16937  | 2.64  |
| MTD    | 1036  | 3      |                     |     |      | 16811  | 2.62  |
| YTD    | 1411  | 8      | 9509                |     | 9509 | 1.67   |       |
| Per    | Bid   | Offer  | Mid                 | Chg |      | Spread | Ratio |
| Sep 24 | 11900 | 12000  | 11950               | 0   |      | 16425  | 2.37  |
| Oct 24 | 14350 | 14450  | 14400               | 550 |      | 15475  | 2.07  |
| Nov 24 | 14250 | 14600  | 14425               | 475 |      | 12950  | 1.90  |
| Q4 24  | 14250 | 14350  | 14300               | 350 |      | 13625  | 1.95  |
| Q1 25  | 11500 | 11650  | 11575               | 0   |      | 4300   | 1.37  |
| Q2 25  | 13250 | 13450  | 13350               | 0   |      | 6900   | 1.52  |
| Q3. 25 | 13200 | 13400  | 13300               | 0   |      | 11825  | 1.89  |
| Q4. 25 | 13000 | 13200  | 13100               | 0   |      | 12025  | 1.92  |
| Q1. 26 | 12900 | 13000  | 12950               | 0   |      | 3050   | 1.24  |
| Cal 25 | 12600 | 12800  | 12700               | 50  |      | 8950   | 1.70  |
| Cal 26 | 12450 | 12650  | 12550               | 0   |      | 8500   | 1.68  |
| Cal 27 | 12150 | 12300  | 12225               | 0   |      | 8150   | 1.67  |
| Cal 28 | 11950 | 12200  | 12075               | 0   |      | 7475   | 1.62  |





Page 1 of 2

Disclaimer: The information provided in this communication is not intended for retail clients. It is general in nature only and does not constitute advice or an offer to sell, or the solicitation of an offer to purchase any swap or other financial instruments, nor constitute any recommendation on our part. The information has been prepared without considering your investment objectives, financial situation, or knowledge and experience. This material is not a research report and is not intended as such. FIS is not responsible for any trading decisions taken based on this communication. Trading swaps and over-the-counter derivatives, exchange-traded derivatives, and options involve substantial risk and are not suitable for all investors. You are advised to perform an independent investigation to determine whether a transaction is suitable for you. No part of this material may be copied or duplicated in any form by any means or redistributed without our prior written consent. Freight Investor Services Ltd (FIS) is authorised and regulated by the Financial Conduct Authority (FRN: 211452) and is a member of the National Futures Association ("NFA"). Freight Investor Services PTE Ltd ('FIS PTE') is a private limited company, incorporated and registered in Singapore with company number 200603922G, and has subsidiary offices in India and Shanghai. Freight Investor Solutions DMCC ('FIS DMCC') is a private limited company, incorporated and registered in Dubai with company number DMCC1225. Further information about FIS including the location of its offices can be found on our website at www.freightinvestorservices.com

# FIS

## Capesize & Panamax FFA Daily Report

London +44 20 7090 1120 - info@freightinvestor.com | Singapore +65 6535 5189 - info@freightinvestor.asia Shanghai +86 21 6335 4002 | Dubai +971 4 4493900

## 05 September 2024

### Capesize C3

| Spot   | 27.5  | 4     | CI  | ng | -0    | .20  |
|--------|-------|-------|-----|----|-------|------|
| MTD    | 27.8  | 7     |     |    |       |      |
| YTD    | 25.9  | 1     |     |    |       |      |
| Per    | Bid   | Of    | fer |    | Mid   | Chg  |
| Sep 24 | 27.00 | 28.   | .00 | 2  | 27.50 | 0.00 |
| Oct 24 | 26.75 | 28.   | .00 |    | 27.38 | 0.00 |
| Nov 24 | 26.75 | 28.00 |     | 2  | 27.38 | 0.00 |
| Q4 24  | 27.00 | 28.   | .00 |    | 27.50 | 0.00 |
| Q1 25  | 21.50 | 23.   | .00 | 2  | 22.25 | 0.00 |
| Cal 25 | 22.00 | 24.   | 00  |    | 23.00 | 0.00 |
| Cal 26 | 20.25 | 21.   | .00 | 2  | 20.63 | 0.00 |

### Capesize C5

| Spot   | 11.4  | 6   | Chg | 0.32  |      | 16.08  | 2.40  |
|--------|-------|-----|-----|-------|------|--------|-------|
| MTD    | 11.54 | 4   |     |       |      | 16.34  | 2.42  |
| YTD    | 10.3  | 9   |     |       |      | 15.52  | 2.49  |
| Per    | Bid   | Off | er  | Mid   | Chg  | Spread | Ratio |
| Sep 24 | 11.00 | 11. | 10  | 11.05 | 0.18 | 16.45  | 2.49  |
| Oct 24 | 11.05 | 11. | 10  | 11.08 | 0.05 | 16.30  | 2.47  |
| Nov 24 | 10.75 | 11. | 25  | 11.00 | 0.00 | 16.38  | 2.49  |
| Q4 24  | 10.75 | 11. | 25  | 11.00 | 0.00 | 16.50  | 2.50  |
| Q1 25  | 8.25  | 8.7 | 75  | 8.50  | 0.00 | 13.75  | 2.62  |
| Cal 25 | 9.10  | 9.6 | 60  | 9.35  | 0.00 | 13.65  | 2.46  |
| Cal 26 | 8.75  | 9.7 | 75  | 9.25  | 0.00 | 11.38  | 2.23  |

Spread Ratio

#### Capesize C7

| Capesize C1 |           |       |     |    |      |      |  |
|-------------|-----------|-------|-----|----|------|------|--|
| Spot        | oot 12.69 |       | CI  | ng | 0.   | 28   |  |
| MTD         | 12.46     |       |     |    |      |      |  |
| YTD         | 12.93     | 12.93 |     |    |      |      |  |
| Per         | Bid       | Of    | fer |    | Mid  | Chg  |  |
| Sep 24      | 14.20     | 15.   | .20 | 1  | 4.70 | 0.00 |  |
| Oct 24      | 14.15     | 15.   | .15 | 1  | 4.65 | 0.00 |  |
| Nov 24      | 13.90     | 14.   | .90 | 1  | 4.40 | 0.00 |  |
| Q4 24       | 13.90     | 14.   | .00 | 1  | 3.95 | 0.00 |  |
| Q1 25       | 12.00     | 14.   | .90 | 1  | 3.45 | 0.00 |  |
| Cal 25      | 12.15     | 13.   | .15 | 1  | 2.65 | 0.00 |  |
| Cal 26      | 10.70     | 11.   | .70 | 1  | 1.20 | 0.00 |  |
| Cal 27      | 0.00      | 0.0   | 00  |    | 0.00 | 0.00 |  |

#### Panamax P6

| Spot   | 1257      | 7     | CI    | ng    | -    | 50  |
|--------|-----------|-------|-------|-------|------|-----|
| MTD    | MTD 12763 |       |       |       |      |     |
| YTD    | 1707      | 1     |       |       |      |     |
| Per    | Bid       | Of    | Offer |       | Mid  | Chg |
| Sep 24 | 17600     | 180   | 000 1 |       | 7800 | 0   |
| Oct 24 | 17850     | 18250 |       | 18050 |      | 0   |
| Nov 24 | 17850     | 182   | 250   | 18050 |      | 0   |
| Q4 24  | 17600     | 18000 |       | 17800 |      | 0   |
| Q1 25  | 14800     | 152   | 250   | 1     | 5025 | 0   |

#### Panamax P1A

| Spot | 7935  | Chg | -495 |
|------|-------|-----|------|
| MTD  | 8411  |     |      |
| YTD  | 13954 |     |      |

#### Panamax 2A

| Spot | 21409 | Chg | -350 |
|------|-------|-----|------|
| MTD  | 21854 |     |      |
| YTD  | 25767 |     |      |
|      |       |     |      |

#### Panamax 3A

| Spot | 12775 | Chg | 443 |
|------|-------|-----|-----|
| MTD  | 12154 |     |     |
| YTD  | 14458 |     |     |

Spot Price Source: Baltic Page 2 of 2