

# **Capesize & Panamax FFA Daily Report**

London +44 20 7090 1120 - info@freightinvestor.com | Singapore +65 6535 5189 - info@freightinvestor.asia Shanghai +86 21 6335 4002 | Dubai +971 4 4493900

#### 10 September 2024

#### Capesize Commentary

A day of two halves for the Cape market. Prompt Capes saw the September and October trade down to \$27250 and \$28500 respectively as Early Asia selling drove the front end down while the Cal25 proceeded to trade down to \$21325. Post index (-\$520) saw the market rebound as every so slight on the front October trading back up to \$29200 while the Q4 traded back up to \$27500 (-\$200 lower than last nights close). A subdued day with majority of the valuing occurring in September. Close of play left the market bid just off the day's lows. Have a good evening.

#### **Panamax Commentary**

Panamax paper opened the day on weaker note as the Cape sentiment triggered some early pressure with prompts under fire. Selling continued throughout the morning session with pockets of activity seeing September selling off to \$11400, October trading down to \$13300 and dragging Q4 to \$13550 support as a result, while further out Cal25 traded down to \$12500. Post index and with a turn around on Capes and a slightly better than expected index we quickly pulled back the morning's losses and some. October traded back up to \$13800 and Q4 tested \$14k resistance while Cal25 bobbled back to \$12600 to leave us marginally higher on the day.

#### Spot 27712 MTD 27496 YTD 23700 Per Offer Mid Chg Bid 27375 -925 Sep 24 27250 27500 Oct 24 29200 29500 29350 Nov 24 27000 27400 27200 -100 Q4 24 27450 27750 27600 -250 15625 -275 Q1 25 15500 15750 19750 20150 19950 -50 Q2 25 25000 25250 25125 0 Q3. 25 24750 25250 25000 0 Q4. 25 Q1. 26 15500 16000 15750 0

21500

21200

20500

19750

21250

21000

20250

19350

Cal 25

Cal 26

**Cal 27** 

Cal 28

21375

21100

20375

19550

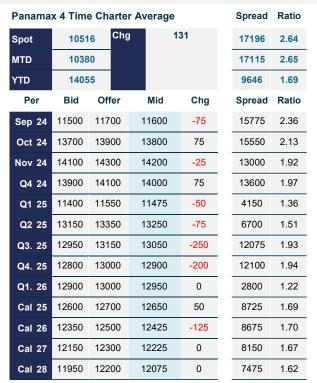
-100

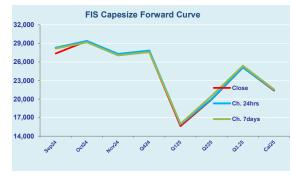
0

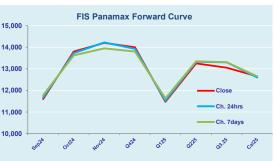
0

0

Capesize 5 Time Charter Average







Page 1 of 2

Disclaimer: The information provided in this communication is not intended for retail clients. It is general in nature only and does not constitute advice or an offer to sell, or the solicitation of an offer to purchase any swap or other financial instruments, nor constitute any recommendation on our part. The information has been prepared without considering your investment objectives, financial situation, or knowledge and experience. This material is not a research report and is not intended as such. FIS is not responsible for any trading decisions taken based on this communication. Trading swaps and over-the-counter derivatives, exchange-traded derivatives, and options involve substantial risk and are not suitable for all investors. You are advised to perform an independent investigation to determine whether a transaction is suitable for you. No part of this material may be copied or duplicated in any form by any means or redistributed without our prior written consent. Freight Investor Services Ltd (FIS) is authorised and regulated by the Financial Conduct Authority (FRN: 211452) and is a member of the National Futures Association ("NFA"). Freight Investor Services PTE Ltd ('FIS PTE') is a private limited company, incorporated and registered in Singapore with company number 200603922G, and has subsidiary offices in India and Shanghai. Freight Investor Solutions DMCC ('FIS DMCC') is a private limited company, incorporated and registered in Dubai with company number DMCC1225. Further information about FIS including the location of its offices can be found on our website at www.freightinvestorservices.com

# FIS

# Capesize & Panamax FFA Daily Report

London +44 20 7090 1120 - info@freightinvestor.com | Singapore +65 6535 5189 - info@freightinvestor.asia Shanghai +86 21 6335 4002 | Dubai +971 4 4493900

## 10 September 2024

### Capesize C3

Spot	27.78	3	CI	ng	-0.14	
MTD	27.83	3				
YTD	25.9	5				
Per	Bid	Of	fer		Mid	Chg
Sep 24	27.00	28	.00	2	27.50	0.00
Oct 24	26.75	28.00		2	27.38	0.00
Nov 24	26.75	28.00		2	27.38	0.00
Q4 24	27.00	28.	28.00		27.50	0.00
Q1 25	21.50	23.	.00 2		22.25	0.00
Cal 25	22.00	24.	.00	2	23.00	0.00
Cal 26	20.25	21.00		2	20.63	0.00

### Capesize C5

Spot	11.5	1	Ch	g	-0.	.45		16.27	2.41
MTD	11.6	4						16.19	2.39
YTD	10.4	2						15.53	2.49
Per	Bid	Off	er		Mid	С	hg	Spread	Ratio
Sep 24	11.20	11.	30	1	11.25	0.	.00	16.25	2.44
Oct 24	11.10	11.	20	1	11.15	0.	.00	16.23	2.46
Nov 24	10.75	11.	25	1	11.00	0.	.00	16.38	2.49
Q4 24	10.85	11.	35	1	11.10	0.	.00	16.40	2.48
Q1 25	8.25	8.7	'5		8.50	0.	.00	13.75	2.62
Cal 25	9.10	9.6	00		9.35	0.	.00	13.65	2.46
Cal 26	8.75	9.7	<b>'</b> 5		9.25	0.	.00	11.38	2.23

Spread Ratio

### Canesize C7

Capesize C7							
Spot	12.59		Chg		-0.14		
MTD	12.55						
YTD	12.92	2					
Per	Bid	Of	fer		Mid	Chg	
Sep 24	14.20	15.	.20	1	14.70	0.00	
Oct 24	14.15	15.	.15	14.65		0.00	
Nov 24	13.90	14.	.90	1	14.40	0.00	
Q4 24	13.90	14.	.00	1	13.95	0.00	
Q1 25	12.00	14.	.90	1	13.45	0.00	
Cal 25	12.15	13.	.15	1	12.65	0.00	
Cal 26	10.70	11.	.70	1	11.20	0.00	
Cal 27	0.00	0.0	00		0.00	0.00	

#### Panamax P6

Spot	12859		Chg		174	
MTD	12743					
YTD	1699	7				
Per	Bid	Offer			Mid	Chg
Sep 24	17600	18000		17800		0
Oct 24	17850	182	250	1	8050	0
Nov 24	17850	182	250	18050		0
Q4 24	17600	180	000	17800		0
Q1 25	14800	152	250	1	5025	0

#### Panamax P1A

Spot	7615	Chg	-5
MTD	8076		
YTD	13846		

#### Panamax 2A

Spot	20936	Chg	-114
MTD	21505		
YTD	25686		

#### Panamax 3A

Spot	13704	Chg	348
MTD	12682		
YTD	14440		

Spot Price Source: Baltic Page 2 of 2