

Capesize & Panamax FFA Daily Report

London +44 20 7090 1120 - info@freightinvestor.com | Singapore +65 6535 5189 - info@freightinvestor.asia Shanghai +86 21 6335 4002 | Dubai +971 4 4493900

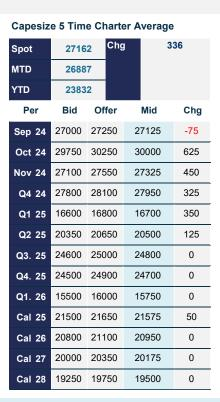
23 September 2024

Capesize Commentary

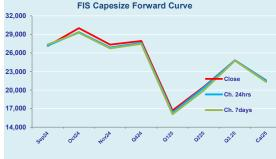
The Cape market saw slow Asia trading hours before European trading interest saw the Octobers first print at \$29750 (\$350 over Fridays close). Bid support remained consistent throughout the day as intraday trading ranges narrowed as liquidity reduced into the evening. Size was seen trading on the Oct vs Nov between \$2550 and \$2700 contributing to narrow intraday trading ranges. Further out saw Q4 traded up to \$28000 while the Cal25 and Cal26 traded up to \$21600 and \$20900 respectively while C5 Oct trade up to \$11.25. Close of play left the market offered at the day's highs.

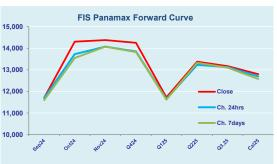
Panamax Commentary

The opening of the week saw the Asia trading hours provide minimal liquidity before the European bid support caused the front end of the market to push. October and November traded up to \$14300 and \$14350 respectively with the Q4 trading up to \$14200. Intraday trading ranges remained narrow throughout the afternoon as close of play left the front evenly weight at the day's highs as further out saw the Cal25 trade \$12800.









Page 1 of 2

Disclaimer: The information provided in this communication is not intended for retail clients. It is general in nature only and does not constitute advice or an offer to sell, or the solicitation of an offer to purchase any swap or other financial instruments, nor constitute any recommendation on our part. The information has been prepared without considering your investment objectives, financial situation, or knowledge and experience. This material is not a research report and is not intended as such. FIS is not responsible for any trading decisions taken based on this communication. Trading swaps and over-the-counter derivatives, exchange-traded derivatives, and options involve substantial risk and are not suitable for all investors. You are advised to perform an independent investigation to determine whether a transaction is suitable for you. No part of this material may be copied or duplicated in any form by any means or redistributed without our prior written consent. Freight Investor Services Ltd (FIS) is authorised and regulated by the Financial Conduct Authority (FRN: 211452) and is a member of the National Futures Association ("NFA"). Freight Investor Services PTE Ltd (FIS PTE') is a private limited company, incorporated and registered in Singapore with company number 200603922G, and has subsidiary offices in India and Shanghai. Freight Investor Solutions DMCC ("FIS DMCC") is a private limited company, incorporated and registered in Dubai with company number DMCC1225. Further information about FIS including the location of its offices can be found on our website at www.freightinvestorservices.com

FIS

Capesize & Panamax FFA Daily Report

London +44 20 7090 1120 - info@freightinvestor.com | Singapore +65 6535 5189 - info@freightinvestor.asia Shanghai +86 21 6335 4002 | Dubai +971 4 4493900

23 September 2024

Capesize C3

Spot	28.02	2	Chg		-0.02		
MTD	27.50	6					
YTD	26.0	1					
Per	Bid	Of	fer		Mid	Chg	
Sep 24	27.00	28.	.00	2	27.50	0.00	
Oct 24	27.50	28.	.25	2	27.88	0.00	
Nov 24	26.50	28.	.00	2	27.25	0.00	
Q4 24	27.00	28.	.00	2	27.50	0.00	
Q1 25	21.50	23.	.00	2	22.25	0.00	
Cal 25	22.00	23.	.00	2	22.50	0.00	
Cal 26	20.25	21.	.00	2	20.63	0.00	

Capesize C5

Spot	11.7	8	Chg	0.	0.09			2.38
MTD	11.6	5						2.37
YTD	10.48						15.54	2.48
Per	Bid	Off	er	Mid	Chg		Spread	Ratio
Sep 24	11.55	11.	65	11.60	0.00		15.90	2.37
Oct 24	11.20	11.	35	11.28	0.10		16.60	2.47
Nov 24	10.70	10.	90	10.80	0.00		16.45	2.52
Q4 24	10.65	11.	15	10.90	0.00		16.60	2.52
Q1 25	8.25	8.7	75	8.50	0.00		13.75	2.62
Cal 25	9.10	9.6	60	9.35	0.00		13.15	2.41
Cal 26	8.75	9.7	75	9.25	0.00		11.38	2.23

Spread Ratio

Capesize C7

Capesize C7							
Spot	12.06		Chg		0.06		
MTD	12.10						
YTD	12.87	12.87					
Per	Bid	Of	fer		Mid	Chg	
Sep 24	14.20	15.	.20	1	4.70	0.00	
Oct 24	14.15	15.	.15	1	4.65	0.00	
Nov 24	13.90	14.	.90	1	4.40	0.00	
Q4 24	13.90	14.	.00	1	3.95	0.00	
Q1 25	12.00	14.	.90	1	3.45	0.00	
Cal 25	12.15	13.	.15	1	2.65	0.00	
Cal 26	10.70	11.	.70	1	1.20	0.00	
Cal 27	0.00	0.0	00		0.00	0.00	

Panamax P6

Spot	14677		Chg		32	
MTD	1349	13497				
YTD	1685	5				
Per	Bid	Of	fer		Mid	Chg
Sep 24	17750	182	250	1	8000	0
Oct 24	18000	188	500	1	8250	0
Nov 24	18000	188	500	1	8250	0
Q4 24	17750	18250		250 18000		0
Q1 25	15000	158	500	1	5250	0

Panamax P1A

Spot	12220	Chg	190
MTD	9477		
YTD	13687		

Panamax 2A

Spot	23468	Chg	118
MTD	22024		
YTD	25528		

Panamax 3A

I dildillax on						
Spot	14229	Chg	211			
MTD	13458					
YTD	14421					

Spot Price Source: Baltic