## **FIS** CONTAINER FFA REPORT

info@freightinvestor.com | freightinvestorservices.com | (+44) 2070901120

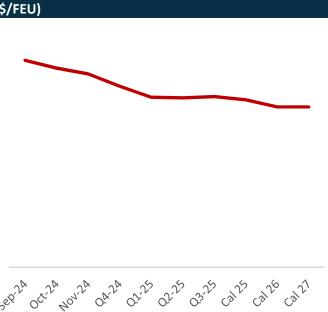
9/5/2024

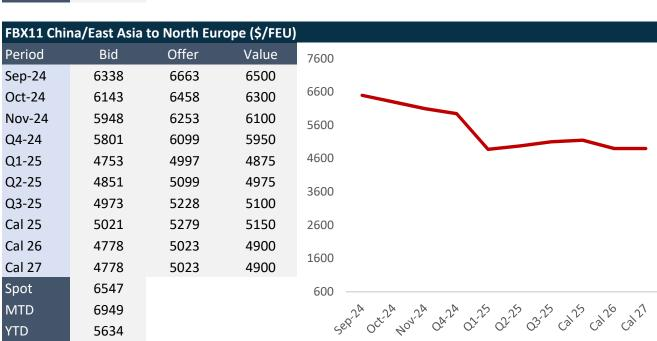
FBX11 saw the biggest decline over the last week with a 16% drop, down \$1235 to \$6547/FEU. FBX13
saw a 6% slide to \$5914, the lowest price seen since the end of May.
FBX01, FBX03 and FBX12 all saw a more modest fall in price this week.
On the contrary, FBX02 saw a near 50% spike in price with an \$151 jump to \$471/FEU.
In the market, FBX03 Q424 traded in 5 lots per month on SGX.

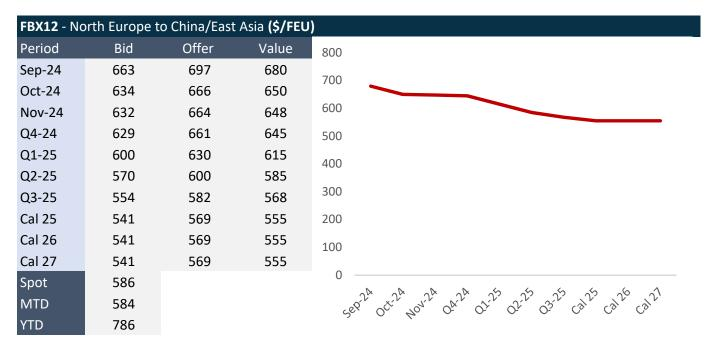
| FBX01 - C | China/East Asia | to North A | merica West | Coast ( |
|-----------|-----------------|------------|-------------|---------|
| Period    | Bid             | Offer      | Value       | 7000    |
| Sep-24    | 6167            | 6483       | 6325        | ,       |
| Oct-24    | 5850            | 6150       | 6000        | 6000    |
| Nov-24    | 5631            | 5919       | 5775        | 5000    |
| Q4-24     | 5606            | 5894       | 5750        | 5000    |
| Q1-25     | 5265            | 5535       | 5400        | 4000    |
| Q2-25     | 5265            | 5535       | 5400        |         |
| Q3-25     | 5411            | 5689       | 5550        | 3000    |
| Cal 25    | 5314            | 5586       | 5450        | 2000    |
| Cal 26    | 4875            | 5125       | 5000        |         |
| Cal 27    | 4875            | 5125       | 5000        | 1000    |
| Spot      | 6848            |            |             | 0       |
| MTD       | 6833            |            |             |         |
| YTD       | 5115            |            |             | 59      |

| FBX02 - North America West Coast to China/East Asia |     |       |       |     |  |
|---|-----|-------|-------|-----|--|
| Period  | Bid | Offer | Value | 390 |  |
| Sep-24  | 375 | 395   | 385   |     |  |
| Oct-24  | 373 | 393   | 383   | 380 |  |
| Nov-24  | 371 | 390   | 380   | 370 |  |
| Q4-24   | 351 | 369   | 360   | 360 |  |
| Q1-25   | 317 | 333   | 325   | 350 |  |
| Q2-25   | 349 | 367   | 358   | 340 |  |
| Q3-25   | 346 | 364   | 355   |     |  |
| Cal 25  | 349 | 367   | 358   | 330 |  |
| Cal 26  | 346 | 364   | 355   | 320 |  |
| Cal 27  | 346 | 364   | 355   | 310 |  |
| Spot  | 471 |       |       | 300 |  |
| MTD   | 421 |       |       |     |  |
| YTD   | 418 |       |       | S   |  |

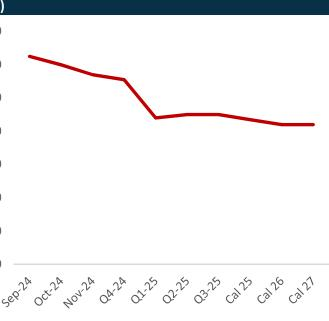
| FBX03 - Ch | ina/East Asi | a to North A | merica East ( | Coast (\$/I |
|------------|--------------|--------------|---------------|-------------|
| Period     | Bid          | Offer        | Value         | 9000        |
| Sep-24     | 7800         | 8200         | 8000          | 8000        |
| Oct-24     | 7508         | 7893         | 7700          |             |
| Nov-24     | 7288         | 7662         | 7475          | 7000        |
| Q4-24      | 6825         | 7175         | 7000          | 6000        |
| Q1-25      | 6411         | 6739         | 6575          | 5000        |
| Q2-25      | 6386         | 6714         | 6550          | 4000        |
| Q3-25      | 6435         | 6765         | 6600          | 3000        |
| Cal 25     | 6313         | 6637         | 6475          |             |
| Cal 26     | 6045         | 6355         | 6200          | 2000        |
| Cal 27     | 6045         | 6355         | 6200          | 1000        |
| Spot       | 9077         |              |               | 0 —         |
| MTD        | 9190         |              |               |             |
| YTD        | 6857         |              |               | Sel         |







| FBX13 - Ch | ina/East Asia | a to the Med | literranean ( | \$/FEU) |
|------------|---------------|--------------|---------------|---------|
| Period     | Bid           | Offer        | Value         | 7000    |
| Sep-24     | 6094          | 6406         | 6250          |         |
| Oct-24     | 5850          | 6150         | 6000          | 6000    |
| Nov-24     | 5558          | 5843         | 5700          | 5000    |
| Q4-24      | 5411          | 5689         | 5550          |         |
| Q1-25      | 4290          | 4510         | 4400          | 4000    |
| Q2-25      | 4388          | 4613         | 4500          | 3000    |
| Q3-25      | 4388          | 4613         | 4500          | 5000    |
| Cal 25     | 4241          | 4459         | 4350          | 2000    |
| Cal 26     | 4095          | 4305         | 4200          | 1000    |
| Cal 27     | 4095          | 4305         | 4200          | 1000    |
| Spot       | 5914          |              |               | 0       |
| MTD        | 6030          |              |               |         |
| YTD        | 6004          |              |               | 4       |



## Written by Kieran Walsh

KieranW@freightinvestor.com t: +44 (0) 204 519 2856 m: +44 (0) 7749701509

The information provided in this communication is not intended for retail clients. It is general in nature only and does not constitute advice or an offer to sell, or the solicitation of an offer to purchase any swap or other financial instruments, nor constitute any recommendation on our part. The information has been prepared without considering your investment objectives, financial situation, or knowledge and experience. This material is not a research report and is not intended as such. FIS is not responsible for any trading decisions taken based on this communication. Trading swaps and over-the-counter derivatives, exchange-traded derivatives, and options involve substantial risk and are not suitable for all investors. You are advised to perform an independent investigation to determine whether a transaction is suitable for you. No part of this material may be copied or duplicated in any form by any means or redistributed without our prior written consent. Freight Investor Services Ltd (FIS) is authorised and regulated by the Financial Conduct Authority (FRN: 211452) and is a member of the National Futures Association ("NFA"). Freight Investor Services PTE Ltd ('FIS PTE') is a private limited company, incorporated and registered in Singapore with company number 200603922G, and has subsidiary offices in India and Shanghai. Freight Investor Solutions DMCC ('FIS DMCC') is a private limited company, incorporated and registered in Dubai with company number DMCC1225. Further information about FIS including the location of its offices can be found on our website