EMISSIONS | OIL | FERROUS | FREIGHT | AGRI | METALS | ENERGY | PHYSICAL FREIGHT |

FIS

Fuel Oil Daily Evening Report

London +44 20 7090 1134 - info@freightinvestor.com | Singapore +65 6535 5189 - info@freightinvestor.asia | Shanghai +86 21 63012568

09 October 2024

Oil and Energy Market News

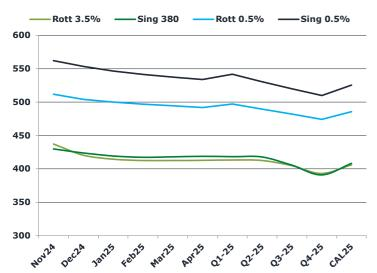
Front month Brent crude futures fell to daily lows of \$75.15/bbl before recovering some losses during the European window but is still in the red for the day.

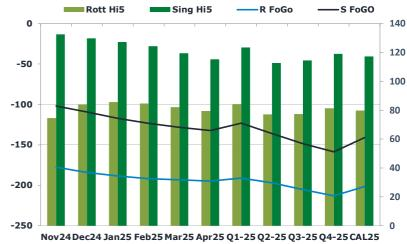
US DoE Oil Inventories (W/W) 04-Oct:

- Crude: +5.810M (est +1.600M; prev +3.889M)
- Distillate: -3.124M (est -1.754M; prev -1.284M)
- Cushing: +1.247M (prev +840K)
- Gasoline: -6.304M (est -1.000M; prev +1.119M)
- Refinery Utilization: -0.90% (est 0.00%; prev -3.30%)

Brent

76.60	Barges 3.5 %	Sing 380cst	Rott 0.5%	Sing 0.5%	Sing Hi5
Nov24	437.25	429.75	511.75	562.25	133
Dec24	420.50	423.75	504.25	553.50	130
Jan25	414.50	419.25	500.00	546.50	127
Feb25	412.50	417.25	497.00	541.50	124
Mar25	412.50	418.00	494.50	537.50	120
Apr25	412.75	418.75	492.00	534.00	115
Q1-25	413.25	418.25	497.25	541.75	124
Q2-25	412.50	417.75	489.50	530.50	113
Q3-25	404.75	405.50	482.00	520.00	115
Q4-25	393.00	391.00	474.25	510.00	119
CAL25	406.00	408.25	485.75	525.50	117





Fuel Oil Market News

We saw a lot of support in the VLSFO complex today, across both of the main hubs. Nov24 cracks are up \$1.10 and 80 cents on the day in the Sing and Rotterdam, respectively, to trade last at \$12.40/bbl and \$4.50/bbl.

The Nov24/Dec24 Sing 0.5% spread is \$1.75/mt higher than yesterday's settlement whilst the Rotterdam equivalent is \$1.25/mt higher.

	Rott GOFO	Sing GOFO	R FoGo	S FoGO	Rott Hi5
Nov24	251.96	234.71	-177.50	-102.25	75
Dec24	267.85	239.29	-184.00	-109.50	84
Jan25	274.02	244.46	-188.50	-117.25	86
Feb25	276.13	247.66	-191.75	-123.50	85
Mar25	275.21	248.10	-193.25	-128.50	82
Apr25	274.00	247.79	-194.75	-132.50	79
Q1-25	275.00	246.66	-191.00	-123.25	84
Q2-25	274.00	249.03	-197.00	-136.25	77
Q3-25	282.50	263.14	-205.25	-148.75	77
Q4-25	294.25	277.64	-213.00	-158.75	81
CAL25	281.25	258.53	-201.50	-141.25	80
CAL 26	295.75	282.96	0.00	-178.00	76

EMISSIONS | OIL | FERROUS | FREIGHT | AGRI | METALS | ENERGY | PHYSICAL FREIGHT |

FIS

Fuel Oil Daily Evening Report

London +44 20 7090 1134 - info@freightinvestor.com | Singapore +65 6535 5189 - info@freightinvestor.asia | Shanghai +86 21 63012568

09 October 2024

TIME SPREADS FUEL

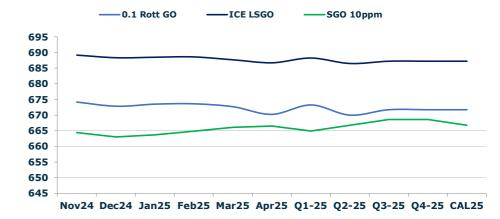
	Barges 3.5	S 380	Rott 0.5%	Sing 0.5%
Nov24/Dec24	16.75	6.00	7.50	8.75
Dec24/Jan25	6.00	4.50	4.25	7.00
Jan25/Feb25	2.00	2.00	3.00	5.00
Feb25/Mar25	0.00	-0.75	2.50	4.00
Mar25/Apr25	-0.25	-0.75	2.50	3.50
				-
Q1-25/Q2-25	0.75	0.50	7.75	11.25
Q2-25/Q3-25	7.75	12.25	7.50	10.50
Q3-25/Q4-25	14.50	14.50	7.75	10.00
CAL25/CAL26	17.75	21.75	21.5	34.00

GASOIL CURVES

	Rott 0.1	SGO 10ppm	ICE GO
Nov24	674.2	664.5	689.2
Dec24	672.8	663.0	688.3
Jan25	673.5	663.7	688.5
Feb25	673.6	664.9	688.6
Mar25	672.7	666.1	687.7
Apr25	670.3	666.5	686.8
Q1-25	673.3	664.9	688.3
Q2-25	670.0	666.8	686.5
Q3-25	671.8	668.6	687.3
Q4-25	671.8	668.6	687.3
CAL25	671.8	666.8	687.3

EW SPREAD

	EW380	EW0.5%
Nov24	-7.50	50.50
Dec24	3.25	49.25
Jan25	4.75	46.50
Feb25	4.75	44.50
Mar25	5.50	43.00
Apr25	6.00	42.00
Q1-25	5.00	44.50
Q2-25	5.25	41.00
Q3-25	0.75	38.00
Q4-25	-2.00	35.75
CAL25	4.00	39.75



Contact US:

Luke Longhurst

 $\textbf{Email:} \ \textbf{lukel@freightinvestor.com}$

Mobile: (+44) 7966 968761

Jessie Deng

Email: jessied@freightinvestor.com

Mobile: (+86) 13524516743

Ricky Forman

Email: rickyf@freightinvestor.com

Mobile: (+44) 7868 708719

Jarryd Smith

Email: jarryds@freightinvestor.com

Mobile: (+65) 8798 4987

Sam Twyford

Email: samt@freightinvestor.com

Mobile: (+44) 7729 118643

Min Bao

Email: minb@freightinvestor.com

Mobile: (+65) 9785 4627

Archie Smith

Email: archies@freightinvestor.com

Mobile: (+44) 7355 020663

The information provided in this communication is not intended for retail clients. It is general in nature only and does not constitute advice or an offer to sell, or the solicitation of an offer to purchase any swap or other financial instruments, nor constitute any recommendation on our part. The information has been prepared without considering your investment objectives, financial situation, or knowledge and experience. This material is not a research report and is not intended as such. FIS is not responsible for any trading decisions taken based on this communication. Trading swaps and over-the-counter derivatives, exchange-traded derivatives, and options involve substantial risk and are not suitable for all investors. You are advised to perform an independent investigation to determine whether a transaction is suitable for you. No part of this material may be copied or duplicated in any form by any means or redistributed without our prior written consent. Freight Investor Services Ltd (FIS) is authorised and regulated by the Financial Conduct Authority (FRN: 211452) and is a member of the National Futures Association ("NFA"). Freight Investor Services PTE Ltd ("FIS PTE") is a private limited company, incorporated and registered in Singapore with company number 200603922G, and has subsidiary offices in India and Shanghai. Freight Investor Solutions DMCC ("FIS DMCC") is a private limited company, incorporated and registered in Dubai with company number DMCC1225. Further information about FIS including the location of its offices can be found on our website at freightinvestorservices.com