EMISSIONS | OIL | FERROUS | FREIGHT | AGRI | METALS | ENERGY | PHYSICAL FREIGHT |

FIS

Fuel Oil Daily Morning Report

London +44 20 7090 1134 - info@freightinvestor.com | Singapore +65 6535 5189 - info@freightinvestor.asia | Shanghai +86 21 63012568

28 October 2024

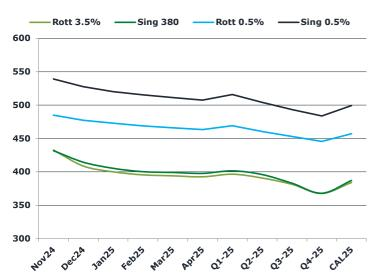
Oil and Energy Market News

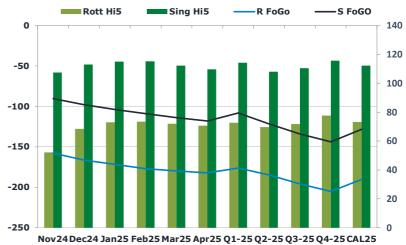
Crude oil prices began the week with a loss, after Israel's retaliatory strike against Iran failed to inflict substantial enough damage, according to the Iranian side, thus reducing the risk of another flare-up in violence. Israel did not target any oil or nuclear facilities.

Mid-morning brent trading around \$71.50 or -590bps from Fridays close.

Brent

71.61	Barges 3.5 %	Sing 380cst	Rott 0.5%	Sing 0.5%	Sing Hi5
Nov24	432.75	431.75	485.00	539.25	108
Dec24	408.75	414.50	477.25	527.50	113
Jan25	400.00	405.25	473.00	520.25	115
Feb25	395.50	400.25	469.00	515.50	115
Mar25	394.00	399.00	466.00	511.25	112
Apr25	392.50	397.75	463.25	507.50	110
Q1-25	396.50	401.50	469.25	515.75	114
Q2-25	390.75	396.00	460.50	504.00	108
Q3-25	381.25	383.00	453.00	493.50	111
Q4-25	367.75	368.00	445.50	483.75	116
CAL25	384.00	387.00	457.25	499.25	112





Fuel Oil Market News

VLSFO cracks are higher this morning, each about 40 cents up from Friday's settlement, but Sing 0.5% spreads are actually softer in the front. The Nov24/Dec24 is a dollar off from Friday, having settled there at \$12.75/mt.

Nov24 Rotterdam 3.5% crack is surging again, up 80 cents on the day at -\$3.10/bbl.

	Rott GOFO	Sing GOFO	R FoGo	S FoGO	Rott Hi5
Nov24	209.93	197.93	-157.75	-90.50	52
Dec24	234.71	211.09	-166.25	-98.00	69
Jan25	244.60	219.00	-171.50	-104.00	73
Feb25	250.44	224.52	-177.00	-109.25	74
Mar25	251.84	226.29	-179.75	-114.00	72
Apr25	252.88	227.99	-182.25	-118.25	71
Q1-25	249.00	222.44	-176.25	-108.25	73
Q2-25	254.50	229.80	-184.75	-121.75	70
Q3-25	267.50	244.66	-195.75	-134.25	72
Q4-25	282.75	259.66	-205.00	-144.00	78
CAL25	263.50	240.66	-190.25	-128.50	73
CAL 26	285.00	261.57	0.00	-155.50	75

EMISSIONS | OIL | FERROUS | FREIGHT | AGRI | METALS | ENERGY | PHYSICAL FREIGHT |

FIS

Fuel Oil Daily Morning Report

London +44 20 7090 1134 - info@freightinvestor.com | Singapore +65 6535 5189 - info@freightinvestor.asia | Shanghai +86 21 63012568

28 October 2024

TIME SPREADS FUEL

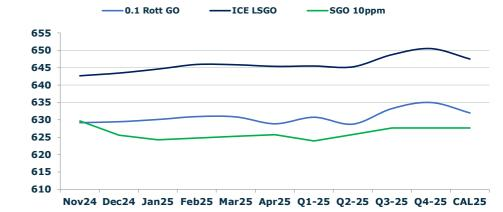
	Barges 3.5	S 380	Rott 0.5%	Sing 0.5%
Nov24/Dec24	24.00	17.25	7.75	11.75
Dec24/Jan25	8.75	9.25	4.25	7.25
Jan25/Feb25	4.50	5.00	4.00	4.75
Feb25/Mar25	1.50	1.25	3.00	4.25
Mar25/Apr25	1.50	1.25	2.75	3.75
				-
Q1-25/Q2-25	5.75	5.50	8.75	11.75
Q2-25/Q3-25	9.50	13.00	7.50	10.50
Q3-25/Q4-25	13.50	15.00	7.50	9.75
CAL25/CAL26	17.00	21.50	15.3	27.75

GASOIL CURVES

	Rott 0.1	SGO 10ppm	ICE GO
Nov24	629.2	629.7	642.7
Dec24	629.5	625.6	643.5
Jan25	630.1	624.2	644.6
Feb25	630.9	624.8	645.9
Mar25	630.8	625.3	645.8
Apr25	628.9	625.7	645.4
Q1-25	630.8	623.9	645.5
Q2-25	628.8	625.8	645.3
Q3-25	633.3	627.7	648.8
Q4-25	635.0	627.7	650.5
CAL25	632.0	627.7	647.5

EW SPREAD

_		
	EW380	EW0.5%
Nov24	-1.00	54.25
Dec24	5.75	50.25
Jan25	5.25	47.25
Feb25	4.75	46.50
Mar25	5.00	45.25
Apr25	5.25	44.25
Q1-25	5.00	46.50
Q2-25	5.25	43.50
Q3-25	1.75	40.50
Q4-25	0.25	38.25
CAL25	3.75	42.00



Contact US:

Luke Longhurst

Email: lukel@freightinvestor.com **Mobile:** (+44) 7966 968761

Jessie Deng

Email: jessied@freightinvestor.com

Mobile: (+86) 13524516743

Ricky Forman

Email: rickyf@freightinvestor.com

Mobile: (+44) 7868 708719

Jarryd Smith

Email: jarryds@freightinvestor.com

Mobile: (+65) 8798 4987

Sam Twyford

 $\textbf{Email:} \ samt@freightinvestor.com$

Mobile: (+44) 7729 118643

Min Bao

Email: minb@freightinvestor.com

Mobile: (+65) 9785 4627

Archie Smith

Email: archies@freightinvestor.com

Mobile: (+44) 7355 020663

The information provided in this communication is not intended for retail clients. It is general in nature only and does not constitute advice or an offer to sell, or the solicitation of an offer to purchase any swap or other financial instruments, nor constitute any recommendation on our part. The information has been prepared without considering your investment objectives, financial situation, or knowledge and experience. This material is not a research report and is not intended as such. FIS is not responsible for any trading decisions taken based on this communication. Trading swaps and over-the-counter derivatives, exchange-traded derivatives, and options involve substantial risk and are not suitable for all investors. You are advised to perform an independent investigation to determine whether a transaction is suitable for you. No part of this material may be copied or duplicated in any form by any means or redistributed without our prior written consent. Freight Investor Services Ltd (FIS) is authorised and regulated by the Financial Conduct Authority (FRN: 211452) and is a member of the National Futures Association ("NFA"). Freight Investor Services PTE Ltd ("FIS PTE") is a private limited company, incorporated and registered in Singapore with company number 200603922G, and has subsidiary offices in India and Shanghai. Freight Investor Solutions DMCC ("FIS DMCC") is a private limited company, incorporated and registered in Dubai with company number DMCC1225. Further information about FIS including the location of its offices can be found on our website at freightinvestorservices.com