FIS CONTAINER FFA REPORT

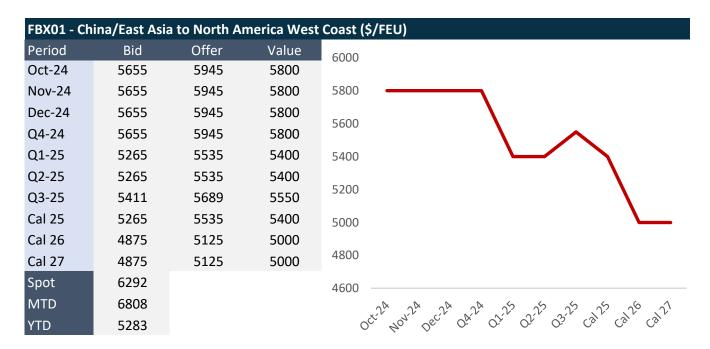
info@freightinvestor.com | freightinvestorservices.com | (+44) 2070901120

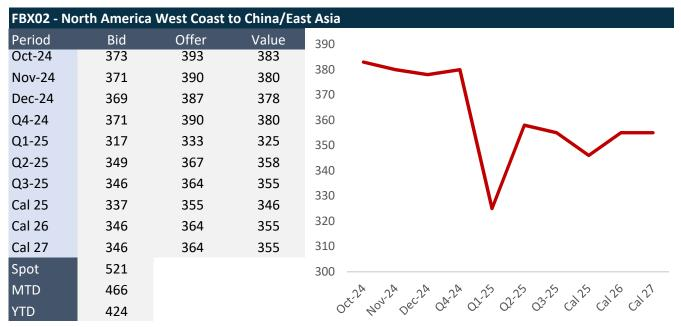
10/2/2024

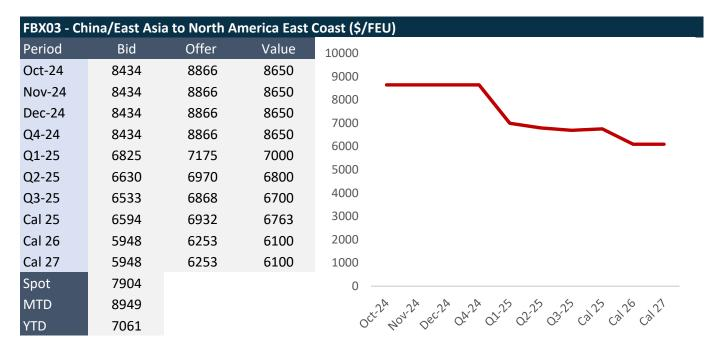
Over the last week all routes spot price have fallen, except FBX02, which rose by \$50. Most notably, FBX11 fell 18% to \$4222/FEU as well as FBX13 dropping 15% to \$4387. FBX01 and FBX03 both dropped 9% to \$6292 and \$7904 respectively.

The US East Coast port workers strike is underway, causing some diversions to the West Coast or the need for alternaitve methods of transport.

In the market, FBX03 Q424 traded in 5 lots per month on the SGX.







FBX11 Chi	na/East Asia t	to North Eu	rope (\$/FEU)	
Period	Bid	Offer	Value	4600
Oct-24	4217	4433	4325	4100
Nov-24	4193	4408	4300	4100
Dec-24	4144	4356	4250	3600
Q4-24	4185	4399	4292	3100
Q1-25	4095	4305	4200	
Q2-25	4095	4305	4200	2600
Q3-25	4095	4305	4200	2100
Cal 25	4083	4293	4188	1600
Cal 26	3754	3946	3850	
Cal 27	3754	3946	3850	1100
Spot	4222			600
MTD	5815			C
YTD	5634			C

FBX12	- North	n Europe	to China/East	Asia (\$/FE L)
Period		Bid	Offer	Value	660
Oct-24	l	634	666	650	640
Nov-24	4	632	664	648	040
Dec-24	1	627	659	643	620
Q4-24		631	663	647	600
Q1-25		600	630	615	580
Q2-25		570	600	585	300
Q3-25		554	582	568	560
Cal 25		559	587	573	540
Cal 26		541	569	555	520
Cal 27		541	569	555	
Spot		459			500
MTD		551			Oç,
YTD		762			O

FBX13 - Ch	ina/East Asia	a to the Med	iterranean (\$/FEU)
Period	Bid	Offer	Value	6000
Oct-24	4802	5048	4925	
Nov-24	4509	4741	4625	5000
Dec-24	4376	4600	4488	
Q4-24	4562	4796	4679	4000
Q1-25	4168	4382	4275	
Q2-25	4168	4382	4275	3000
Q3-25	4193	4408	4300	2000
Cal 25	4162	4376	4269	2000
Cal 26	3876	4074	3975	1000
Cal 27	3876	4074	3975	
Spot	4387			0
MTD	5483			C
YTD	5943			C

Written by Kieran Walsh

 ${\it Kieran W@freight investor.com}$

t: +44 (0) 204 519 2856 m: +44 (0) 7749701509

The information provided in this communication is not intended for retail clients. It is general in nature only and does not constitute advice or an offer to sell, or the solicitation of an offer to purchase any swap or other financial instruments, nor constitute any recommendation on our part. The information has been prepared without considering your investment objectives, financial situation, or knowledge and experience. This material is not a research report and is not intended as such. FIS is not responsible for any trading decisions taken based on this communication. Trading swaps and over-the-counter derivatives, exchange-traded derivatives, and options involve substantial risk and are not suitable for all investors. You are advised to perform an independent investigation to determine whether a transaction is suitable for you. No part of this material may be copied or duplicated in any form by any means or redistributed without our prior written consent. Freight Investor Services Ltd (FIS) is authorised and regulated by the Financial Conduct Authority (FRN: 211452) and is a member of the National Futures Association ("NFA"). Freight Investor Services PTE Ltd ('FIS PTE') is a private limited company, incorporated and registered in Singapore with company number 200603922G, and has subsidiary offices in India and Shanghai. Freight Investor Solutions DMCC ('FIS DMCC') is a private limited company, incorporated and registered in Dubai with company number DMCC1225. Further information about FIS including the location of its offices can be found on our website