EMISSIONS | OIL | FERROUS | FREIGHT | AGRI | METALS | ENERGY | PHYSICAL FREIGHT |

FIS

Fuel Oil Daily Evening Report

London +44 20 7090 1134 - info@freightinvestor.com | Singapore +65 6535 5189 - info@freightinvestor.asia | Shanghai +86 21 63012568

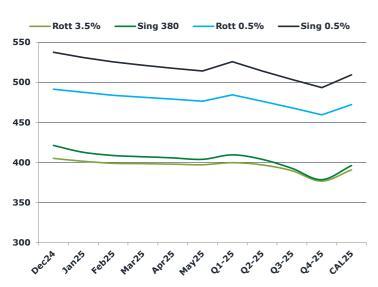
18 November 2024

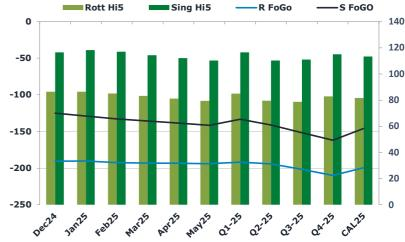
Oil and Energy Market News

Crude has rallied through the highs from Friday, with front Brent futures hovering just below the intraday highs of \$73.28/bbl here. A pull back in the US dollar has offered support today, as well as refinery run cuts in mopag and escalations in the Russia-Ukraine war. The US dollar BBDXY index is currently down 0.25% today. Reduced oil output from Tengiz this month and a temporary halt to Johan Sverdrup due to a power outage have also added support.

Brent

73.16	Barges 3.5 %	Sing 380cst	Rott 0.5%	Sing 0.5%	Sing Hi5
Dec24	405.25	421.25	491.50	537.75	117
Jan25	401.50	412.75	487.75	531.00	118
Feb25	399.00	408.75	484.00	525.75	117
Mar25	398.50	407.25	481.50	521.50	114
Apr25	398.00	405.75	479.00	517.75	112
May25	397.25	404.00	476.50	514.25	110
Q1-25	399.75	409.50	484.50	526.00	117
Q2-25	397.00	404.00	476.50	514.25	110
Q3-25	389.75	392.75	468.25	503.75	111
Q4-25	376.75	378.50	459.50	493.50	115
CAL25	390.75	396.25	472.25	509.50	113





Fuel Oil Market News

Sing 0.5% VLSFO spreads softened today, with most of the losses coming in the Dec24/Jan25 contract – down a dollar on the day. The following spreads down into mid 2025 are all off 25-50 cents.

Dec24 Rotterdam 3.5% crack is 70 cents weaker on the day, printing last at -\$9.05/bbl, whilst the equivalent VLSFO cracks fell about 30 cents each to \$11.85/bbl and \$4.50/bbl in the Sing and Rotterdam, respectively.

	Rott GOFO	Sing GOFO	R FoGo	S FoGO	Rott Hi5
Dec24	276.88	241.38	-190.75	-125.00	86
Jan25	276.83	247.19	-190.50	-129.00	86
Feb25	277.65	249.70	-192.75	-132.75	85
Mar25	276.25	249.94	-193.25	-135.75	83
Apr25	274.54	250.62	-193.50	-138.50	81
May25	273.46	251.70	-194.25	-141.50	79
Q1-25	276.75	249.83	-192.00	-133.25	85
Q2-25	274.00	251.60	-194.50	-141.25	80
Q3-25	280.50	262.85	-202.00	-151.75	79
Q4-25	293.00	277.10	-210.25	-162.00	83
CAL25	281.25	259.35	-199.75	-146.00	82
CAL 26	289.50	279.25	0.00	-175.25	75

EMISSIONS | OIL | FERROUS | FREIGHT | AGRI | METALS | ENERGY | PHYSICAL FREIGHT |

FIS

Fuel Oil Daily Evening Report

London +44 20 7090 1134 - info@freightinvestor.com | Singapore +65 6535 5189 - info@freightinvestor.asia | Shanghai +86 21 63012568

18 November 2024

TIME SPREADS FUEL

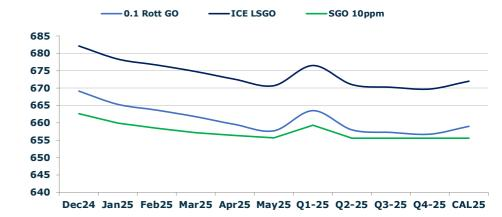
Barges 3.5 S 380 Rott 0.5% Sing 0.5% Dec24/Jan25 3.75 3.75 8.50 6.75 Jan25/Feb25 2.50 3.75 4.00 6.75 2.50 Feb25/Mar25 0.50 1.50 6.75 Mar25/Apr25 0.50 1.50 2.50 6.75 Apr25/May25 0.75 1.75 2.50 6.75 8.00 2.75 5.50 Q1-25/Q2-25 11.75 8.25 Q2-25/Q3-25 7.25 5.50 11.75 Q3-25/Q4-25 13.00 5.50 8.75 11.75 CAI 25/CAI 26 18.00 20.50 24.5 29.75

GASOIL CURVES

	Rott 0.1	SGO 10ppm	ICE GO
Dec24	669.1	662.6	682.1
Jan25	665.3	659.9	678.3
Feb25	663.6	658.5	676.6
Mar25	661.8	657.2	674.8
Apr25	659.5	656.4	672.5
May25	657.7	655.7	670.7
Q1-25	663.5	659.3	676.5
Q2-25	658.0	655.6	671.0
Q3-25	657.3	655.6	670.3
Q4-25	656.8	655.6	669.8
CAL25	659.0	655.6	672.0

EW SPREAD

	EW380	EW0.5%
Dec24	16.00	46.25
Jan25	11.25	43.25
Feb25	9.75	41.75
Mar25	8.75	40.00
Apr25	7.75	38.75
May25	6.75	37.75
Q1-25	9.75	36.75
Q2-25	7.00	36.00
Q3-25	3.00	35.50
Q4-25	1.75	35.00
CAL25	6.50	34.50



Contact US:

Luke Longhurst

Email: lukel@freightinvestor.com **Mobile:** (+44) 7966 968761

Jessie Deng

Email: jessied@freightinvestor.com

Mobile: (+86) 13524516743

Ricky Forman

 $\textbf{Email:} \ \mathsf{rickyf} @ \mathsf{freightinvestor.com}$

Mobile: (+44) 7868 708719

Jarryd Smith

Email: jarryds@freightinvestor.com

Mobile: (+65) 8798 4987

Sam Twyford

Email: samt@freightinvestor.com

Mobile: (+44) 7729 118643

Min Bao

Email: minb@freightinvestor.com

Mobile: (+65) 9785 4627

Archie Smith

Email: archies@freightinvestor.com

Mobile: (+44) 7355 020663

The information provided in this communication is not intended for retail clients. It is general in nature only and does not constitute advice or an offer to sell, or the solicitation of an offer to purchase any swap or other financial instruments, nor constitute any recommendation on our part. The information has been prepared without considering your investment objectives, financial situation, or knowledge and experience. This material is not a research report and is not intended as such. FIS is not responsible for any trading decisions taken based on this communication. Trading swaps and over-the-counter derivatives, exchange-traded derivatives, and options involve substantial risk and are not suitable for all investors. You are advised to perform an independent investigation to determine whether a transaction is suitable for you. No part of this material may be copied or duplicated in any form by any means or redistributed without our prior written consent. Freight Investor Services Ltd (FIS) is authorised and regulated by the Financial Conduct Authority (FRN: 211452) and is a member of the National Futures Association ("NFA"). Freight Investor Services PTE Ltd ("FIS PTE") is a private limited company, incorporated and registered in Singapore with company number 200603922G, and has subsidiary offices in India and Shanghai. Freight Investor Solutions DMCC ("FIS DMCC") is a private limited company, incorporated and registered in Dubai with company number DMCC1225. Further information about FIS including the location of its offices can be found on our website at freightinvestorservices.com