

Capesize & Panamax FFA Daily Report

London +44 20 7090 1120 - info@freightinvestor.com | Singapore +65 6535 5189 - info@freightinvestor.asia Shanghai +86 21 6335 4002 | Dubai +971 4 4493900

14 November 2024

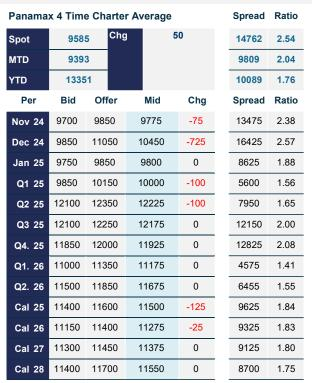
Capesize Commentary

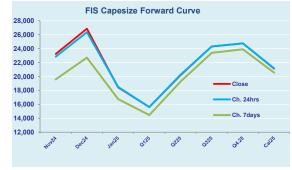
support in the morning and remain rangebound for the rest of the day. November and December traded up to \$23400 and \$27250 respectively while the Q1 traded up to \$16000. Further out saw size trade on the Cal25 at \$21250.

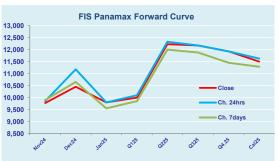
Panamax Commentary

Early bid support met with sustained pressure saw the market find A Rangebound bay for the Panamax market once again as we see December and January trade in a \$200 range for most of the day before the front came under pressure seeing December trade down to \$11000. Further out saw the Cal25 and Cal26 trade down to \$11500 and \$11150 respectively.

Capesize 5 Time Charter Average 1576 24347 Spot MTD 19202 YTD 23440 Per Bid Offer Mid Chg 23000 23500 23250 400 Nov 24 26800 Dec 24 26950 26875 500 Jan 25 18350 18500 18425 -75 Q1 25 15500 15700 15600 0 20000 20350 20175 -75 Q2 25 24150 24500 24325 0 Q3 25 24500 25000 24750 0 Q4. 25 15500 16000 15750 0 Q1. 26 Q2. 26 17880 18380 18130 0 21000 21250 21125 -50 Cal 25 Cal 26 20500 20700 20600 0 20250 20750 20500 **Cal 27** 0 Cal 28 20100 20400 20250 0







Disclaimer: The information provided in this communication is not intended for retail clients. It is general in nature only and does not constitute advice or an offer to sell, or the solicitation of an offer to purchase any swap or other financial instruments, nor constitute any recommendation on our part. The information has been prepared without considering your investment objectives, financial situation, or knowledge and experience. This material is not a research report and is not intended as such. FIS is not responsible for any trading decisions taken based on this communication. Trading swaps and over-thecounter derivatives, exchange-traded derivatives, and options involve substantial risk and are not suitable for all investors. You are advised to perform an independent investigation to determine whether a transaction is suitable for you. No part of this material may be copied or duplicated in any form by any means or redistributed without our prior written consent. Freight Investor Services Ltd (FIS) is authorised and regulated by the Financial Conduct Authority (FRN: 211452) and is a member of the National Futures Association ("NFA"). Freight Investor Services PTE Ltd ('FIS PTE') is a private limited company, incorporated and registered in Singapore with company number 200603922G, and has subsidiary offices in India and Shanghai. Freight Investor Solutions DMCC ('FIS DMCC') is a private limited company, incorporated and registered in Dubai with company number DMCC1225. Further information about FIS including the location of its offices can be found on our website at www.freightinvestorservices.com

FIS

Capesize & Panamax FFA Daily Report

London +44 20 7090 1120 - info@freightinvestor.com | Singapore +65 6535 5189 - info@freightinvestor.asia Shanghai +86 21 6335 4002 | Dubai +971 4 4493900

14 November 2024

Capesize C3

Spot	24.78	8	Chg		0.	63
MTD	22.32	2				
YTD	25.6	7				
Per	Bid	Of	fer		Mid	Chg
Nov 24	22.50	23	.00	2	22.75	0.00
Dec 24	23.00	24.00		2	23.50	0.00
Jan 25	21.25	21	.50	2	21.38	0.00
Q1 25	20.40	20.75		2	20.58	0.00
Q2 25	21.50	22	.50	2	22.00	0.00
Cal 25	22.00	23	23.00		22.50	0.00
Cal 26	20.50	21	.50	2	21.00	0.00

Capesize C5

Spot	10.4	5	Chg	0.26		Chg 0.26		14.33	2.37
MTD	9.61					12.71	2.32		
YTD	10.3	7				15.30	2.48		
Per	Bid	Off	er	Mid	Chg	Spread	Ratio		
Nov 24	9.80	10.	05	9.93	0.00	12.83	2.29		
Dec 24	10.20	10.	30	10.25	0.00	13.25	2.29		
Jan 25	8.40	8.5	50	8.45	0.00	12.93	2.53		
Q1 25	7.90	8.0)5	7.98	0.00	12.60	2.58		
Q2 25	9.00	9.5	50	9.25	0.00	12.75	2.38		
Cal 25	8.50	9.2	25	8.88	0.00	13.63	2.54		
Cal 26	8.50	9.5	50	9.00	0.00	12.00	2.33		

Spread Ratio

Capesize C7

Capesize C1						
Spot	13.29		Chg		0.76	
MTD	11.37	11.37				
YTD	12.73	3				
Per	Bid	Of	fer		Mid	Chg
Nov 24	11.50	12.	.30	1	1.90	0.00
Dec 24	12.75	13.	.25	1	3.00	0.00
Jan 25	11.50	12.	.50	1	2.00	0.00
Q1 25	11.50	12.25		1	1.88	0.00
Q2 25	12.00	12.	.70	1	2.35	0.00
Cal 25	12.20	13.	.00	1	2.60	0.00
Cal 26	10.70	11.	.70	1	1.20	0.00
Cal 27	0.00	0.0	00		0.00	0.00

Panamax P6

Spot	10118		Chg		23	
MTD	10070					
YTD	1605	7				
Per	Bid	Offer		Mid		Chg
Nov 24	14000	14500		14250		0
Dec 24	14000	14500		1	4250	0
Jan 25	12450	12950		12700		0
Q1 25	13000	13500		13250		0
Q2 25	14000	148	500	1	4250	0

Panamax P1A

Spot	9615	Chg	160
MTD	9441		
YTD	12996		

Panamax 2A

Spot	17316	Chg	32
MTD	17559		
YTD	24550		

Panamax 3A

Spot	12581	Chg	-7
MTD	12063		
YTD	14119		

Spot Price Source: Baltic