

Capesize & Panamax FFA Daily Report

London +44 20 7090 1120 - info@freightinvestor.com | Singapore +65 6535 5189 - info@freightinvestor.asia Shanghai +86 21 6335 4002 | Dubai +971 4 4493900

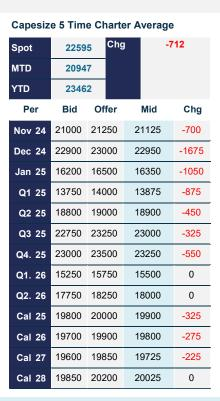
21 November 2024

Capesize Commentary

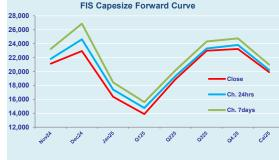
FIS charity day! Thank you very much for your support over the years! Another brutal day for the Cape market with offers coming in from the onset as November trades down to \$21250 while December and Q1 trades down to \$22800 and \$14000 respectively. Further out saw the Cal25 to Cal27 trade down to \$19800 as the curve take a full hit. C5 Dec traded down to \$10.0 while Jan traded down to \$8.35. Have a lovely evening.

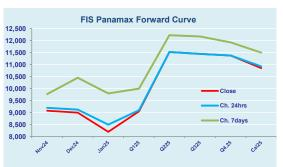
Panamax Commentary

Rates continued to come under pressure on Panamax albeit at a less severe rate than seen earlier in the week. Dec and Jan wobbles to \$8850 and \$8200 respectively, leaving Q1 testing support at 9k but ultimately holding with very little change further out as Cal25 held a tight \$10800 v \$10950 range throughout the day. Despite the bearish tone and the index slipping further into the red we remained well supported at the day's lows into the close. Thank you to everyone for support FIS' charity day. Have a good evening.









Page 1 of 2

Disclaimer: The information provided in this communication is not intended for retail clients. It is general in nature only and does not constitute advice or an offer to sell, or the solicitation of an offer to purchase any swap or other financial instruments, nor constitute any recommendation on our part. The information has been prepared without considering your investment objectives, financial situation, or knowledge and experience. This material is not a research report and is not intended as such. FIS is not responsible for any trading decisions taken based on this communication. Trading swaps and over-the-counter derivatives, exchange-traded derivatives, and options involve substantial risk and are not suitable for all investors. You are advised to perform an independent investigation to determine whether a transaction is suitable for you. No part of this material may be copied or duplicated in any form by any means or redistributed without our prior written consent. Freight Investor Services Ltd (FIS) is authorised and regulated by the Financial Conduct Authority (FRN: 211452) and is a member of the National Futures Association ("NFA"). Freight Investor Services PTE Ltd ('FIS PTE') is a private limited company, incorporated and registered in Singapore with company number 200603922G, and has subsidiary offices in India and Shanghai. Freight Investor Solutions DMCC ('FIS DMCC') is a private limited company, incorporated and registered in Dubai with company number DMCC1225. Further information about FIS including the location of its offices can be found on our website at www.freightinvestorservices.com

FIS

Capesize & Panamax FFA Daily Report

London +44 20 7090 1120 - info@freightinvestor.com | Singapore +65 6535 5189 - info@freightinvestor.asia Shanghai +86 21 6335 4002 | Dubai +971 4 4493900

21 November 2024

Capesize C3

Spot	23.7	7	Chg		-0.30	
MTD	23.12	2				
YTD	25.6	5				
Per	Bid	Of	fer		Mid	Chg
Nov 24	22.50	23.	.00	2	22.75	0.00
Dec 24	22.50	23.	.50	2	23.00	0.00
Jan 25	20.50	21.	.25	2	20.88	0.00
Q1 25	20.00	20.	.75	2	20.38	0.00
Q2 25	21.50	22	.50	2	22.00	0.00
Cal 25	21.75	22	.75	2	22.25	0.00
Cal 26	20.50	21.	.50	2	21.00	0.00

Capesize C5

Spot	10.3	3	Chg	-0.08		13.45	2.30	
MTD	9.97	,					13.15	2.32
YTD	10.3	7					15.27	2.47
Per	Bid	Off	er	Mid	Chg		Spread	Ratio
Nov 24	9.80	10.	05	9.93	0.00		12.83	2.29
Dec 24	9.90	10.	10	10.00	-0.30		13.00	2.30
Jan 25	8.30	8.6	60	8.45	0.00		12.43	2.47
Q1 25	7.80	8.0	05	7.93	0.00		12.45	2.57
Q2 25	9.00	9.5	50	9.25	0.00		12.75	2.38
Cal 25	8.90	9.0	00	8.95	0.00		13.30	2.49
Cal 26	8.50	9.5	50	9.00	0.00		12.00	2.33

Spread Ratio

Capesize C7

Capesize C1						
Spot	12.6	1	Chg		-0.26	
MTD	11.9	5				
YTD	12.73	3				
Per	Bid	Of	fer		Mid	Chg
Nov 24	11.50	12.	.30	1	11.90	0.00
Dec 24	12.50	13.	.00	1	12.75	0.00
Jan 25	11.25	12.	.25	1	11.75	0.00
Q1 25	11.50	12.	.25	1	11.88	0.00
Q2 25	12.00	12.	.70	1	12.35	0.00
Cal 25	12.20	13.	.00	1	12.60	0.00
Cal 26	10.70	11.	.70	1	11.20	0.00
Cal 27	0.00	0.0	00		0.00	0.00

Panamax P6

Spot	9053	9053		ng	-292	
MTD	9920)				
YTD	1591	6				
Per	Bid	Of	fer		Mid	Chg
Nov 24	10500	110	000	1	0750	0
Dec 24	11500	120	2000 1		1750	0
Jan 25	11000	115	1500		1250	0
Q1 25	11250	117	750		1500	0
Q2 25	13500	140	4000		3750	0

Panamax P1A

Spot	8945	Chg	-200
MTD	9413		
YTD	12916		

Panamax 2A

Spot	16114	Chg	-472
MTD	17329		
YTD	24382		

Panamax 3A

Spot	11223	Chg	-384
MTD	12019		
YTD	14071		

Spot Price Source: Baltic

Page 2 of 2