EMISSIONS | OIL | FERROUS | FREIGHT | AGRI | METALS | ENERGY | PHYSICAL FREIGHT |

FIS

Fuel Oil Daily Evening Report

London +44 20 7090 1134 - info@freightinvestor.com | Singapore +65 6535 5189 - info@freightinvestor.asia | Shanghai +86 21 63012568

03 December 2024

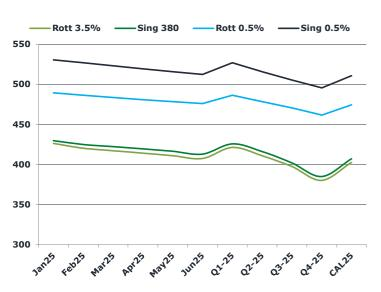
Oil and Energy Market News

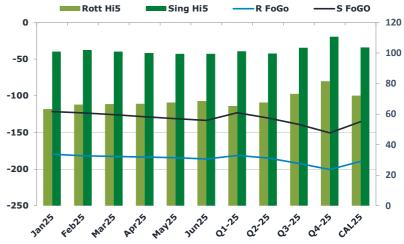
Brent crude oil prices have declined to 71.65 US Dollar per barrel as the commodity market remains tense ahead of this week's postponed OPEC+ meeting, now rescheduled for Thursday, 6 December.

The market is concerned about the direction of future global oil supply amid fears of oversaturation. The prevailing expectation is that OPEC+ might delay its planned increase in oil supply for the third time, reflecting persistent supply uncertainties.

Brent

73.31	Barges 3.5 %	Sing 380cst	Rott 0.5%	Sing 0.5%	Sing Hi5
Jan25	426.25	429.75	489.50	530.75	101
Feb25	420.25	425.00	486.50	527.00	102
Mar25	417.25	422.25	483.75	523.25	101
Apr25	414.25	419.50	481.00	519.50	100
May25	411.00	416.50	478.50	516.00	100
Jun25	407.50	413.00	476.00	512.50	100
Q1-25	421.25	425.75	486.50	527.00	101
Q2-25	411.00	416.25	478.50	516.00	100
Q3-25	397.50	402.00	470.75	505.50	104
Q4-25	380.25	385.00	461.75	495.75	111
CAL25	402.50	407.25	474.50	511.00	104





Fuel Oil Market News

HS cracks traded within a range of -5.40 to -6.00 closing weaker, -5.75 with the HS sing crack closing -5.20 down 50c.

Sing 0.5 crack remained unch on the day on good volumes with the euro crack also unch closing 4.15.

 $\ensuremath{\mathsf{HS}}$ & LS prompt spreads traded sideways throught out the day on average volume.

	Rott GOFO	Sing GOFO	R FoGo	S FoGO	Rott Hi5
Jan25	242.90	222.40	-179.75	-121.50	63
Feb25	248.14	225.29	-182.00	-123.25	66
Mar25	249.38	226.84	-183.00	-125.75	67
Apr25	250.38	228.62	-183.75	-128.50	67
May25	252.06	230.73	-184.50	-131.25	68
Jun25	255.05	233.11	-186.50	-133.50	69
Q1-25	246.75	224.26	-181.50	-123.00	65
Q2-25	252.50	230.04	-185.00	-130.25	68
Q3-25	265.75	242.43	-192.50	-139.00	73
Q4-25	282.25	261.29	-200.75	-150.50	82
CAL25	261.75	239.04	-189.75	-135.25	72
CAL 26	289.25	256.61	0.00	-155.50	75

EMISSIONS | OIL | FERROUS | FREIGHT | AGRI | METALS | ENERGY | PHYSICAL FREIGHT |

FIS

Fuel Oil Daily Morning Report

London +44 20 7090 1134 - info@freightinvestor.com | Singapore +65 6535 5189 - info@freightinvestor.asia | Shanghai +86 21 63012568

03 December 2024

TIME SPREADS FUEL

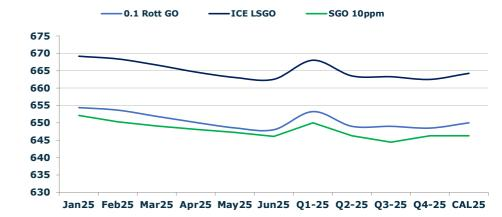
Barges 3.5 S 380 Rott 0.5% Sing 0.5% Jan25/Feb25 3.00 6.00 4.75 3.75 Feb25/Mar25 3.00 2.75 2.75 3.75 Mar25/Apr25 3.00 2.75 2.75 3.75 Apr25/May25 3.25 3.00 2.50 3.75 May25/Jun25 3.50 3.50 2.50 3.75 9.50 8.00 10.25 11.00 Q1-25/Q2-25 7.75 Q2-25/Q3-25 13.50 9.50 11.00 Q3-25/Q4-25 17.25 9.50 9.00 11.00 CAL25/CAL26 28 00 28.00 25.0 30.75

GASOIL CURVES

	Rott 0.1	SGO 10ppm	ICE GO
Jan25	654.4	652.1	669.1
Feb25	653.6	650.3	668.4
Mar25	651.9	649.1	666.6
Apr25	650.1	648.1	664.6
May25	648.6	647.2	663.1
Jun25	648.0	646.1	662.5
Q1-25	653.3	650.0	668.0
Q2-25	649.0	646.3	663.5
Q3-25	649.0	644.4	663.3
Q4-25	648.5	646.3	662.5
CAL25	650.0	646.3	664.3

EW SPREAD

	EW380	EW0.5%
Jan25	3.50	41.25
Feb25	4.75	40.50
Mar25	5.00	39.50
Apr25	5.25	38.50
May25	5.50	37.50
Jun25	5.50	36.50
Q1-25	4.50	35.50
Q2-25	5.25	34.75
Q3-25	4.50	34.25
Q4-25	4.75	34.00
CAL25	4.00	34.00



Contact US:

Luke Longhurst

Email: lukel@freightinvestor.com Mobile: (+44) 7966 968761

Jessie Deng

Email: jessied@freightinvestor.com

Mobile: (+86) 13524516743

Ricky Forman

 $\textbf{Email:} \ rickyf @ freight investor.com$

Mobile: (+44) 7868 708719

Jarryd Smith

Email: jarryds@freightinvestor.com

Mobile: (+65) 8798 4987

Sam Twyford

Email: samt@freightinvestor.com

Mobile: (+44) 7729 118643

Min Bao

Email: minb@freightinvestor.com

Mobile: (+65) 9785 4627

Archie Smith

Email: archies@freightinvestor.com

Mobile: (+44) 7355 020663

The information provided in this communication is not intended for retail clients. It is general in nature only and does not constitute advice or an offer to sell, or the solicitation of an offer to purchase any swap or other financial instruments, nor constitute any recommendation on our part. The information has been prepared without considering your investment objectives, financial situation, or knowledge and experience. This material is not a research report and is not intended as such. FIS is not responsible for any trading decisions taken based on this communication. Trading swaps and over-the-counter derivatives, exchange-traded derivatives, and options involve substantial risk and are not suitable for all investors. You are advised to perform an independent investigation to determine whether a transaction is suitable for you. No part of this material may be copied or duplicated in any form by any means or redistributed without our prior written consent. Freight Investor Services Ltd (FIS) is authorised and regulated by the Financial Conduct Authority (FRN: 211452) and is a member of the National Futures Association ("NFA"). Freight Investor Services PTE Ltd ("FIS PTE") is a private limited company, incorporated and registered in Singapore with company number 200603922G, and has subsidiary offices in India and Shanghai. Freight Investor Solutions DMCC ("FIS DMCC") is a private limited company, incorporated and registered in Dubai with company number DMCC1225. Further information about FIS including the location of its offices can be found on our website at freightinvestorservices.com