EMISSIONS | OIL | FERROUS | FREIGHT | AGRI | METALS | ENERGY | PHYSICAL FREIGHT |

# FIS

## **Fuel Oil Daily Morning Report**

London +44 20 7090 1134 - info@freightinvestor.com | Singapore +65 6535 5189 - info@freightinvestor.asia | Shanghai +86 21 63012568

### 04 December 2024

### Oil and Energy Market News

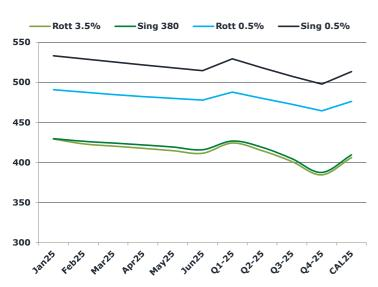
Brent crude futures are holding gains after a \$1.8/bbl rally yesterday driven by further expectations of an OPEC+ rollover to cuts, coupled with Middle East ceasefire instability.

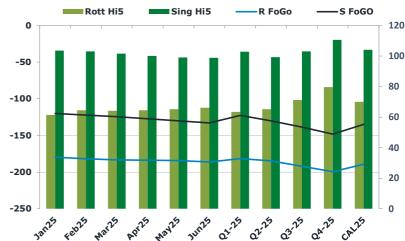
API weekly oil stock data from late yesterday according to Bloomberg.

Crude +1.2mbbl Cushing +0.112mbbl Gasoline +4.6mbbl Distillate +1.0mbbl

#### **Brent**

73.84	Barges 3.5 %	Sing 380cst	Rott 0.5%	Sing 0.5%	Sing Hi5
Jan25	429.25	429.75	490.75	533.25	104
Feb25	423.25	426.50	487.75	529.50	103
Mar25	420.50	424.25	484.75	525.75	102
Apr25	417.75	422.00	482.25	522.00	100
May25	414.75	419.25	480.00	518.25	99
Jun25	411.50	416.00	477.75	514.75	99
Q1-25	424.25	426.75	487.75	529.50	103
Q2-25	414.75	419.00	480.00	518.25	99
Q3-25	401.25	404.75	472.50	507.75	103
Q4-25	384.50	387.50	464.25	498.00	111
CAL25	406.25	409.50	476.25	513.50	104





### Fuel Oil Market News

Jan25 Sing 0.5% crack is 20 cents softer this morning, trading last at \$10.60/bbl and the Jan25/Feb25 spread is going offered in the market.

Sing 380cst spreads are coming off from the front end and down into Q225.

	Rott GOFO	Sing GOFO	R FoGo	S FoGO	Rott Hi5
Jan25	240.92	223.42	-179.50	-120.00	62
Feb25	246.34	224.88	-181.75	-122.00	65
Mar25	247.38	225.79	-183.25	-124.25	64
Apr25	248.13	227.30	-183.75	-127.25	65
May25	249.56	229.08	-184.25	-130.00	65
Jun25	252.30	231.58	-186.00	-132.75	66
Q1-25	245.00	225.13	-181.50	-122.50	64
Q2-25	250.00	229.15	-184.75	-130.00	65
Q3-25	263.25	241.54	-192.00	-138.50	71
Q4-25	279.25	258.79	-199.50	-148.25	80
CAL25	259.25	238.65	-189.25	-134.75	70
CAL 26	286.50	256.22	0.00	-155.25	75

EMISSIONS | OIL | FERROUS | FREIGHT | AGRI | METALS | ENERGY | PHYSICAL FREIGHT |

# FIS

### **Fuel Oil Daily Morning Report**

London +44 20 7090 1134 - info@freightinvestor.com | Singapore +65 6535 5189 - info@freightinvestor.asia | Shanghai +86 21 63012568

### 04 December 2024

### **TIME SPREADS FUEL**

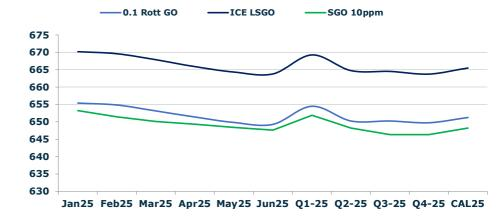
	Barges 3.5	S 380	Rott 0.5%	Sing 0.5%
Jan25/Feb25	6.00	3.25	3.00	3.75
Feb25/Mar25	2.75	2.25	3.00	3.75
Mar25/Apr25	2.75	2.25	2.50	3.75
Apr25/May25	3.00	2.75	2.25	3.75
May25/Jun25	3.25	3.25	2.25	3.75
				_
Q1-25/Q2-25	9.50	7.75	7.75	11.25
Q2-25/Q3-25	13.50	7.75	7.50	11.25
Q3-25/Q4-25	16.75	7.75	8.25	11.25
CAL25/CAL26	28.00	28.00	23.0	31.00
EW ODDE AD				

### **GASOIL CURVES**

	Rott 0.1	SGO 10ppm	ICE GO
Jan25	655.4	653.2	670.2
Feb25	654.8	651.4	669.6
Mar25	653.1	650.0	667.9
Apr25	651.4	649.3	665.9
May25	649.8	648.3	664.3
Jun25	649.3	647.6	663.8
Q1-25	654.5	651.9	669.3
Q2-25	650.3	648.2	664.8
Q3-25	650.3	646.3	664.5
Q4-25	649.8	646.3	663.8
CAL25	651.3	648.2	665.5

#### **EW SPREAD**

	EW380	EW0.5%
Jan25	0.50	42.50
Feb25	3.25	41.75
Mar25	3.75	41.00
Apr25	4.25	39.75
May25	4.50	38.25
Jun25	4.50	37.00
Q1-25	2.50	36.00
Q2-25	4.25	35.25
Q3-25	3.50	34.75
Q4-25	3.00	34.25
CAL25	4.00	33.75
	•	



### Contact US:

Luke Longhurst

Email: lukel@freightinvestor.com Mobile: (+44) 7966 968761

Jessie Deng

Email: jessied@freightinvestor.com

Mobile: (+86) 13524516743

**Ricky Forman** 

 $\textbf{Email:} \ rickyf@freightinvestor.com$ 

Mobile: (+44) 7868 708719

**Jarryd Smith** 

Email: jarryds@freightinvestor.com

Mobile: (+65) 8798 4987

Sam Twyford

 $\textbf{Email:} \ samt@freightinvestor.com$ 

Mobile: (+44) 7729 118643

Min Bao

Email: minb@freightinvestor.com

Mobile: (+65) 9785 4627

**Archie Smith** 

Email: archies@freightinvestor.com

Mobile: (+44) 7355 020663

The information provided in this communication is not intended for retail clients. It is general in nature only and does not constitute advice or an offer to sell, or the solicitation of an offer to purchase any swap or other financial instruments, nor constitute any recommendation on our part. The information has been prepared without considering your investment objectives, financial situation, or knowledge and experience. This material is not a research report and is not intended as such. FIS is not responsible for any trading decisions taken based on this communication. Trading swaps and over-the-counter derivatives, exchange-traded derivatives, and options involve substantial risk and are not suitable for all investors. You are advised to perform an independent investigation to determine whether a transaction is suitable for you. No part of this material may be copied or duplicated in any form by any means or redistributed without our prior written consent. Freight Investor Services Ltd (FIS) is authorised and regulated by the Financial Conduct Authority (FRN: 211452) and is a member of the National Futures Association ("NFA"). Freight Investor Services PTE Ltd ("FIS PTE") is a private limited company, incorporated and registered in Singapore with company number 200603922G, and has subsidiary offices in India and Shanghai. Freight Investor Solutions DMCC ("FIS DMCC") is a private limited company, incorporated and registered in Dubai with company number DMCC1225. Further information about FIS including the location of its offices can be found on our website at freightinvestorservices.com