EMISSIONS | OIL | FERROUS | FREIGHT | AGRI | METALS | ENERGY | PHYSICAL FREIGHT |

FIS

Fuel Oil Daily Evening Report

London +44 20 7090 1134 - info@freightinvestor.com | Singapore +65 6535 5189 - info@freightinvestor.asia | Shanghai +86 21 63012568

04 December 2024

Oil and Energy Market News

Feb25 Brent crude futures have eased back into the red for today despite a larger than expected US crude stocks draw and surge in refinery runs according to the updated EIA US weekly petroleum data. The benchmark is currently down about 0.5% on the day.

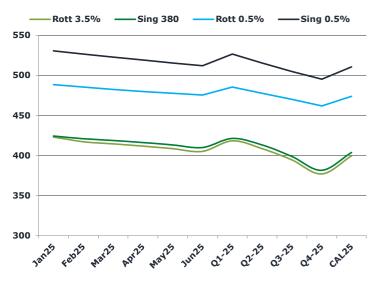
OPEC+ is progressing on discussion for a possible three-month delay to its oil production hike according to Bloomberg sources.

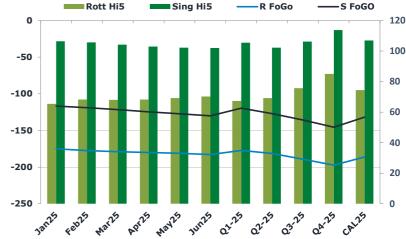
US DoE Crude Oil Inventories (W/W) 29-Nov: -5.073M (est - 1.820M; prev -1.844M)

- Distillate: +3.383M (est +1.000M; prev +416K)
- Cushing: +50K (prev -909K)
- Gasoline: +2.362M (est -678K; prev +3.314M)
- Refinery Utilization: 2.80% (est 0.40%; prev 0.30%)

Brent

73.20	Barges 3.5 %	Sing 380cst	Rott 0.5%	Sing 0.5%	Sing Hi5
Jan25	423.00	424.25	488.50	530.75	107
Feb25	417.25	421.00	485.50	526.75	106
Mar25	414.50	418.75	482.50	523.00	104
Apr25	411.75	416.25	480.00	519.25	103
May25	408.50	413.25	477.75	515.50	102
Jun25	405.25	410.00	475.50	512.00	102
Q1-25	418.25	421.25	485.50	526.75	106
Q2-25	408.50	413.25	477.75	515.50	102
Q3-25	394.50	398.75	470.25	505.00	106
Q4-25	377.00	381.50	462.00	495.25	114
CAL25	399.50	403.75	474.00	510.75	107





Fuel Oil Market News

Fuel market activity was relatively muted today, with VLSFO spreads across Sing and Rotterdam trading at flat levels on the day as we head into European market close. The Jan25 cracks are also flat on the day.

Front end HSFO spreads softened in both hubs.

	Rott GOFO	Sing GOFO	R FoGo	S FoGO	Rott Hi5
Jan25	240.51	223.26	-175.00	-116.75	66
Feb25	245.80	224.72	-177.50	-119.00	68
Mar25	247.04	225.63	-179.00	-121.50	68
Apr25	248.13	227.39	-180.00	-124.50	68
May25	250.19	229.42	-181.00	-127.25	69
Jun25	253.20	231.92	-183.00	-130.00	70
Q1-25	244.50	225.04	-177.25	-119.50	67
Q2-25	250.50	229.31	-181.25	-127.00	69
Q3-25	265.00	241.95	-189.25	-135.75	76
Q4-25	282.25	259.20	-197.25	-145.50	85
CAL25	260.50	238.81	-186.00	-131.75	75
CAL 26	288.25	256.38	0.00	-155.50	75

EMISSIONS | OIL | FERROUS | FREIGHT | AGRI | METALS | ENERGY | PHYSICAL FREIGHT |

FIS

Fuel Oil Daily Evening Report

London +44 20 7090 1134 - info@freightinvestor.com | Singapore +65 6535 5189 - info@freightinvestor.asia | Shanghai +86 21 63012568

04 December 2024

TIME SPREADS FUEL

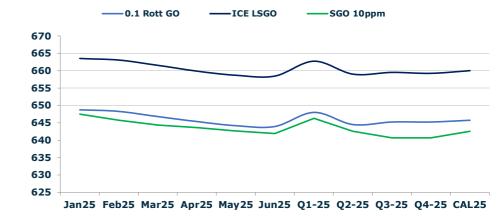
5.75			
31 1 3	3.25	3.00	4.00
2.75	2.25	3.00	4.00
2.75	2.50	2.50	4.00
3.25	3.00	2.25	4.00
3.25	3.25	2.25	4.00
9.75	8.00	7.75	11.25
14.00	8.00	7.50	11.25
17.50	8.00	8.25	11.25
28.00	28.00	27.5	34.00
	2.75 2.75 3.25 3.25 9.75 14.00 17.50	2.75 2.25 2.75 2.50 3.25 3.00 3.25 3.25 9.75 8.00 14.00 8.00 17.50 8.00	2.75 2.25 3.00 2.75 2.50 2.50 3.25 3.00 2.25 3.25 3.25 2.25 9.75 8.00 7.75 14.00 8.00 7.50 17.50 8.00 8.25

GASOIL CURVES

	Rott 0.1	SGO 10ppm	ICE GO
Jan25	648.8	647.5	663.5
Feb25	648.3	645.7	663.1
Mar25	646.8	644.4	661.5
Apr25	645.4	643.6	659.9
May25	644.2	642.7	658.7
Jun25	644.0	641.9	658.5
Q1-25	648.0	646.3	662.8
Q2-25	644.5	642.6	659.0
Q3-25	645.3	640.7	659.5
Q4-25	645.3	640.7	659.3
CAL25	645.8	642.6	660.0

EW SPREAD

	EW380	EW0.5%
Jan25	1.25	42.25
Feb25	3.75	41.25
Mar25	4.25	40.50
Apr25	4.50	39.25
May25	4.75	37.75
Jun25	4.75	36.50
Q1-25	3.00	35.50
Q2-25	4.75	34.75
Q3-25	4.25	34.25
Q4-25	4.50	33.75
CAL25	4.00	33.25



Contact US:

Luke Longhurst

Email: lukel@freightinvestor.com Mobile: (+44) 7966 968761

Jessie Deng

Email: jessied@freightinvestor.com

Mobile: (+86) 13524516743

Ricky Forman

 $\textbf{Email:} \ \mathsf{rickyf} @ \mathsf{freightinvestor.com}$

Mobile: (+44) 7868 708719

Jarryd Smith

Email: jarryds@freightinvestor.com

Mobile: (+65) 8798 4987

Sam Twyford

Email: samt@freightinvestor.com

Mobile: (+44) 7729 118643

Min Bao

Email: minb@freightinvestor.com

Mobile: (+65) 9785 4627

Archie Smith

Email: archies@freightinvestor.com

Mobile: (+44) 7355 020663

The information provided in this communication is not intended for retail clients. It is general in nature only and does not constitute advice or an offer to sell, or the solicitation of an offer to purchase any swap or other financial instruments, nor constitute any recommendation on our part. The information has been prepared without considering your investment objectives, financial situation, or knowledge and experience. This material is not a research report and is not intended as such. FIS is not responsible for any trading decisions taken based on this communication. Trading swaps and over-the-counter derivatives, exchange-traded derivatives, and options involve substantial risk and are not suitable for all investors. You are advised to perform an independent investigation to determine whether a transaction is suitable for you. No part of this material may be copied or duplicated in any form by any means or redistributed without our prior written consent. Freight Investor Services Ltd (FIS) is authorised and regulated by the Financial Conduct Authority (FRN: 211452) and is a member of the National Futures Association ("NFA"). Freight Investor Services PTE Ltd ("FIS PTE") is a private limited company, incorporated and registered in Singapore with company number 200603922G, and has subsidiary offices in India and Shanghai. Freight Investor Solutions DMCC ("FIS DMCC") is a private limited company, incorporated and registered in Dubai with company number DMCC1225. Further information about FIS including the location of its offices can be found on our website at freightinvestorservices.com