EMISSIONS | OIL | FERROUS | FREIGHT | AGRI | METALS | ENERGY | PHYSICAL FREIGHT |

# FIS

# **Fuel Oil Daily Evening Report**

London +44 20 7090 1134 - info@freightinvestor.com | Singapore +65 6535 5189 - info@freightinvestor.asia | Shanghai +86 21 63012568

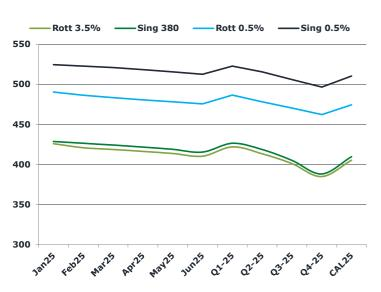
### **12 December 2024**

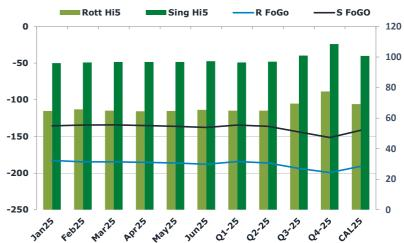
## Oil and Energy Market News

Crude has erased most of yesterday's gains, with front month Brent off about 0.5% on the day as we head into European close. Downward pressure comes from revisions of demand growth by the IEA and OPEC. Talk of an Israel-Hamas ceasefire edging closer may also provide downside.

### **Brent**

73.28	Barges 3.5 %	Sing 380cst	Rott 0.5%	Sing 0.5%	Sing Hi5
Jan25	425.75	428.75	490.50	524.75	96
Feb25	420.75	426.50	486.50	523.00	97
Mar25	418.50	424.25	483.50	521.00	97
Apr25	416.25	421.75	480.75	518.50	97
May25	413.50	419.00	478.25	515.75	97
Jun25	410.25	415.50	475.75	512.75	97
Q1-25	421.75	426.50	486.75	523.00	97
Q2-25	413.25	418.75	478.25	515.75	97
Q3-25	401.00	405.25	470.50	506.25	101
Q4-25	384.75	388.25	462.25	496.75	109
CAL25	405.25	409.75	474.50	510.50	101





### Fuel Oil Market News

VLSFO structure is softer on the day with front cracks and spreads off slightly. Jan25 cracks are 10-15 cents weaker into the European close.

HSFO spreads for both Sing and Rotterdam ticked higher on the day on a flat EW and higher Rotterdam 3.5% barge crack.

	Rott GOFO	Sing GOFO	R FoGo	S FoGO	Rott Hi5
Jan25	247.56	231.56	-182.75	-135.50	65
Feb25	250.58	230.98	-184.75	-134.50	66
Mar25	249.79	230.99	-184.75	-134.25	65
Apr25	249.63	231.85	-185.25	-135.00	65
May25	250.81	233.11	-186.00	-136.25	65
Jun25	253.39	234.97	-188.00	-137.75	66
Q1-25	249.25	230.96	-184.25	-134.50	65
Q2-25	251.25	233.13	-186.25	-136.25	65
Q3-25	263.00	244.76	-193.50	-143.75	70
Q4-25	276.75	259.90	-199.25	-151.50	78
CAL25	260.00	242.13	-190.75	-141.50	69
CAL 26	285.00	260.68	0.00	-157.75	77

EMISSIONS | OIL | FERROUS | FREIGHT | AGRI | METALS | ENERGY | PHYSICAL FREIGHT |

# FIS

## **Fuel Oil Daily Evening Report**

London +44 20 7090 1134 - info@freightinvestor.com | Singapore +65 6535 5189 - info@freightinvestor.asia | Shanghai +86 21 63012568

### **12 December 2024**

### **TIME SPREADS FUEL**

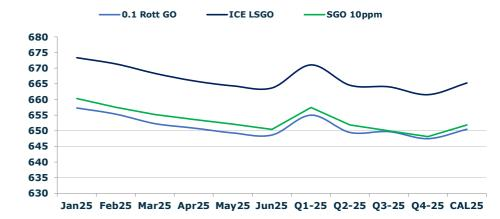
	Barges 3.5	S 380	Rott 0.5%	Sing 0.5%
Jan25/Feb25	5.00	2.25	4.00	1.75
Feb25/Mar25	2.25	2.25	3.00	1.75
Mar25/Apr25	2.25	2.50	2.75	1.75
Apr25/May25	2.75	2.75	2.50	1.75
May25/Jun25	3.25	3.50	2.50	1.75
				-
Q1-25/Q2-25	8.50	7.75	8.50	7.25
Q2-25/Q3-25	12.25	7.75	7.75	7.25
Q3-25/Q4-25	16.25	7.75	8.25	7.25
CAL25/CAL26	26.00	26.00	18.3	23.75
EW ODDE AD				

### **GASOIL CURVES**

	Rott 0.1	SGO 10ppm	ICE GO
Jan25	657.3	660.3	673.3
Feb25	655.3	657.5	671.3
Mar25	652.3	655.2	668.3
Apr25	650.9	653.6	665.9
May25	649.3	652.1	664.3
Jun25	648.6	650.5	663.6
Q1-25	655.0	657.5	671.0
Q2-25	649.5	651.9	664.5
Q3-25	649.8	650.0	664.0
Q4-25	647.5	648.2	661.5
CAL25	650.5	651.9	665.3

#### **EW SPREAD**

	EW380	EW0.5%
Jan25	3.00	34.25
Feb25	5.75	36.50
Mar25	5.75	37.50
Apr25	5.50	37.75
May25	5.50	37.50
Jun25	5.25	37.00
Q1-25	4.75	36.25
Q2-25	5.50	35.75
Q3-25	4.25	35.25
Q4-25	3.50	34.75
CAL25	4.00	34.50



### Contact US:

Luke Longhurst

Email: lukel@freightinvestor.com Mobile: (+44) 7966 968761

Jessie Deng

Email: jessied@freightinvestor.com

Mobile: (+86) 13524516743

**Ricky Forman** 

Email: rickyf@freightinvestor.com

Mobile: (+44) 7868 708719

Jarryd Smith

Email: jarryds@freightinvestor.com

Mobile: (+65) 8798 4987

Sam Twyford

Email: samt@freightinvestor.com

Mobile: (+44) 7729 118643

Min Bao

Email: minb@freightinvestor.com

Mobile: (+65) 9785 4627

**Archie Smith** 

Email: archies@freightinvestor.com

Mobile: (+44) 7355 020663

The information provided in this communication is not intended for retail clients. It is general in nature only and does not constitute advice or an offer to sell, or the solicitation of an offer to purchase any swap or other financial instruments, nor constitute any recommendation on our part. The information has been prepared without considering your investment objectives, financial situation, or knowledge and experience. This material is not a research report and is not intended as such. FIS is not responsible for any trading decisions taken based on this communication. Trading swaps and over-the-counter derivatives, exchange-traded derivatives, and options involve substantial risk and are not suitable for all investors. You are advised to perform an independent investigation to determine whether a transaction is suitable for you. No part of this material may be copied or duplicated in any form by any means or redistributed without our prior written consent. Freight Investor Services Ltd (FIS) is authorised and regulated by the Financial Conduct Authority (FRN: 211452) and is a member of the National Futures Association ("NFA"). Freight Investor Services PTE Ltd ("FIS PTE") is a private limited company, incorporated and registered in Singapore with company number 200603922G, and has subsidiary offices in India and Shanghai. Freight Investor Solutions DMCC ("FIS DMCC") is a private limited company, incorporated and registered in Dubai with company number DMCC1225. Further information about FIS including the location of its offices can be found on our website at freightinvestorservices.com