EMISSIONS | OIL | FERROUS | FREIGHT | AGRI | METALS | ENERGY | PHYSICAL FREIGHT |

FIS

Fuel Oil Daily Morning Report

London +44 20 7090 1134 - info@freightinvestor.com | Singapore +65 6535 5189 - info@freightinvestor.asia | Shanghai +86 21 63012568

16 December 2024

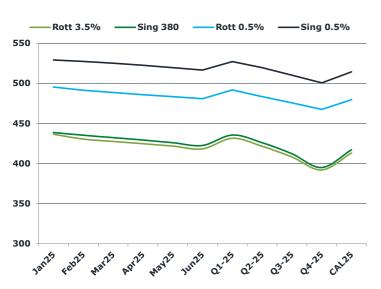
Oil and Energy Market News

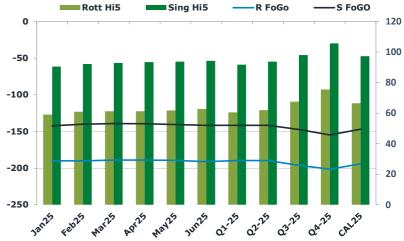
Crude markets are hovering just below Friday's settlement levels on uncertain China oil demand growth but supported by the potential for tighter sanctions on suppliers Russia and Iran.

China crude processing fell to the lowest since June at 58.51m tons, NBS showed, as apparent oil demand fell 2.1% y/y to 14.01mb/d in November, Bloomberg said.

Brent

7	4.24	Barges 3.5 %	Sing 380cst	Rott 0.5%	Sing 0.5%	Sing Hi5
J	Jan25	436.50	438.75	495.50	529.25	91
F	eb25	430.50	435.25	491.50	527.50	92
N	Mar25	427.50	432.25	488.75	525.25	93
A	Apr25	424.75	429.25	486.00	522.75	94
N	/lay25	421.75	426.00	483.50	519.75	94
J	Jun25	418.25	422.50	481.00	516.75	94
(Q1-25	431.50	435.50	492.00	527.25	92
(Q2-25	421.50	426.00	483.50	519.75	94
(Q3-25	408.25	412.25	475.75	510.25	98
(Q4-25	392.00	395.00	467.50	500.75	106
C	CAL25	413.25	417.25	479.75	514.50	97





Fuel Oil Market News

The spotlight has been on the Sing 380cst complex this morning, with the majority of fuel market volume printing in the spreads and flat price. Jan25/Feb25 spread is rallying up 75 cents from Friday's settlement and the following contracts are also edging up, as well as the Q2/Q3 spread for 2025.

VLSFO cracks are flat on the day.

	Rott GOFO	Sing GOFO	R FoGo	S FoGO	Rott Hi5
Jan25	249.05	232.80	-190.00	-142.25	59
Feb25	251.08	232.21	-190.00	-140.00	61
Mar25	250.36	232.15	-189.00	-139.25	61
Apr25	250.13	232.99	-189.00	-139.50	61
May25	251.29	234.30	-189.50	-140.50	62
Jun25	253.91	235.87	-191.25	-141.50	63
Q1-25	250.25	233.14	-189.75	-141.50	61
Q2-25	251.75	235.19	-189.75	-141.50	62
Q3-25	263.75	245.21	-196.25	-147.25	68
Q4-25	277.00	260.60	-201.50	-154.75	76
CAL25	260.75	243.94	-194.25	-146.75	67
CAL 26	285.25	262.49	0.00	-159.50	77

EMISSIONS | OIL | FERROUS | FREIGHT | AGRI | METALS | ENERGY | PHYSICAL FREIGHT |

FIS

Fuel Oil Daily Morning Report

London +44 20 7090 1134 - info@freightinvestor.com | Singapore +65 6535 5189 - info@freightinvestor.asia | Shanghai +86 21 63012568

16 December 2024

TIME SPREADS FUEL

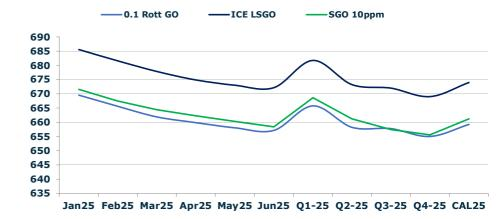
	Barges 3.5	S 380	Rott 0.5%	Sing 0.5%
Jan25/Feb25	6.00	3.50	4.00	1.75
Feb25/Mar25	3.00	3.00	2.75	1.75
Mar25/Apr25	2.75	3.00	2.75	1.75
Apr25/May25	3.00	3.25	2.50	1.75
May25/Jun25	3.50	3.50	2.50	1.75
Q1-25/Q2-25	10.00	9.50	8.50	7.50
Q2-25/Q3-25	13.25	9.50	7.75	7.50
Q3-25/Q4-25	16.25	9.50	8.25	7.50
CAL25/CAL26	26.00	26.00	15.5	20.25

GASOIL CURVES

	Rott 0.1	SGO 10ppm	ICE GO
Jan25	669.6	671.6	685.6
Feb25	665.6	667.5	681.6
Mar25	661.9	664.4	677.9
Apr25	659.9	662.2	674.9
May25	658.0	660.3	673.0
Jun25	657.2	658.4	672.2
Q1-25	665.8	668.6	681.8
Q2-25	658.3	661.2	673.3
Q3-25	657.8	657.5	672.0
Q4-25	655.0	655.6	669.0
CAL25	659.3	661.2	674.0

EW SPREAD

	EW380	EW0.5%
Jan25	2.25	33.75
Feb25	4.75	36.00
Mar25	4.75	36.50
Apr25	4.50	36.75
May25	4.25	36.25
Jun25	4.25	35.75
Q1-25	4.00	35.00
Q2-25	4.50	34.50
Q3-25	4.00	34.00
Q4-25	3.00	33.50
CAL25	4.00	33.25



Contact US:

Luke Longhurst

Email: lukel@freightinvestor.com Mobile: (+44) 7966 968761

Jessie Deng

Email: jessied@freightinvestor.com

Mobile: (+86) 13524516743

Ricky Forman

Email: rickyf@freightinvestor.com

Mobile: (+44) 7868 708719

Jarryd Smith

Email: jarryds@freightinvestor.com

Mobile: (+65) 8798 4987

Sam Twyford

Email: samt@freightinvestor.com

Mobile: (+44) 7729 118643

Min Bao

Email: minb@freightinvestor.com

Mobile: (+65) 9785 4627

Archie Smith

Email: archies@freightinvestor.com

Mobile: (+44) 7355 020663

The information provided in this communication is not intended for retail clients. It is general in nature only and does not constitute advice or an offer to sell, or the solicitation of an offer to purchase any swap or other financial instruments, nor constitute any recommendation on our part. The information has been prepared without considering your investment objectives, financial situation, or knowledge and experience. This material is not a research report and is not intended as such. FIS is not responsible for any trading decisions taken based on this communication. Trading swaps and over-the-counter derivatives, exchange-traded derivatives, and options involve substantial risk and are not suitable for all investors. You are advised to perform an independent investigation to determine whether a transaction is suitable for you. No part of this material may be copied or duplicated in any form by any means or redistributed without our prior written consent. Freight Investor Services Ltd (FIS) is authorised and regulated by the Financial Conduct Authority (FRN: 211452) and is a member of the National Futures Association ("NFA"). Freight Investor Services PTE Ltd ("FIS PTE") is a private limited company, incorporated and registered in Singapore with company number 200603922G, and has subsidiary offices in India and Shanghai. Freight Investor Solutions DMCC ("FIS DMCC") is a private limited company, incorporated and registered in Dubai with company number DMCC1225. Further information about FIS including the location of its offices can be found on our website at freightinvestorservices.com