EMISSIONS | OIL | FERROUS | FREIGHT | AGRI | METALS | ENERGY | PHYSICAL FREIGHT |

# FIS

## **Fuel Oil Daily Evening Report**

London +44 20 7090 1134 - info@freightinvestor.com | Singapore +65 6535 5189 - info@freightinvestor.asia | Shanghai +86 21 63012568

### **16 December 2024**

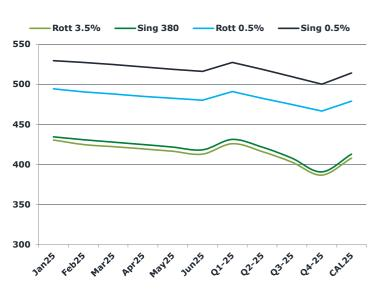
### Oil and Energy Market News

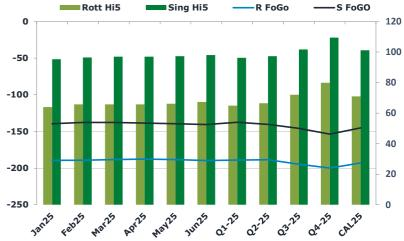
Front month Brent crude futures held within just a 60 cent range for most of today but are still down from the previous close with concern for China demand growth weighing after the latest mixed data. Upside risk from potential new sanctions on Russia and Iran remains supportive after driving gains last week.

A total of 627mbbls of open WTI crude January 25 options positions are due to expire today with most significant open exposures at \$70/bbl.

### **Brent**

73.77	Barges 3.5 %	Sing 380cst	Rott 0.5%	Sing 0.5%	Sing Hi5
Jan25	430.50	434.50	494.50	529.75	95
Feb25	425.00	431.00	490.75	527.50	97
Mar25	422.25	428.00	488.00	525.00	97
Apr25	419.50	425.00	485.25	522.00	97
May25	416.50	421.75	482.75	519.00	97
Jun25	413.00	418.25	480.25	516.25	98
Q1-25	426.00	431.25	491.00	527.50	96
Q2-25	416.25	421.75	482.75	519.00	97
Q3-25	403.00	408.00	475.00	509.75	102
Q4-25	386.75	390.75	466.75	500.25	110
CAL25	408.00	413.00	479.00	514.25	101





### Fuel Oil Market News

After being fairly flat for most of the day, Sing VLSFO market structure saw a late rally into the European close with Jan25 crack up 50 cents to \$10.00/bbl and bid on, whilst the Rotterdam counterpart is up 30 cents on the day at \$4.55/bbl.

Sing spreads edged up across HSFO and VLSFO complexes today, whilst the Rotterdam spreads actually softened.

	Rott GOFO	Sing GOFO	R FoGo	S FoGO	Rott Hi5
Jan25	253.40	234.40	-189.50	-139.25	64
Feb25	254.92	234.32	-189.25	-137.75	66
Mar25	253.91	234.72	-188.25	-137.75	66
Apr25	253.38	235.55	-187.75	-138.50	66
May25	254.42	236.87	-188.25	-139.50	66
Jun25	256.95	238.43	-189.75	-140.50	67
Q1-25	254.00	233.66	-189.00	-137.50	65
Q2-25	255.00	237.58	-188.50	-140.25	67
Q3-25	266.75	247.60	-194.75	-145.75	72
Q4-25	280.00	262.99	-200.00	-153.50	80
CAL25	264.00	246.33	-193.00	-145.00	71
CAL 26	288.25	264.88	0.00	-162.00	77

EMISSIONS | OIL | FERROUS | FREIGHT | AGRI | METALS | ENERGY | PHYSICAL FREIGHT |

# FIS

## **Fuel Oil Daily Evening Report**

London +44 20 7090 1134 - info@freightinvestor.com | Singapore +65 6535 5189 - info@freightinvestor.asia | Shanghai +86 21 63012568

### 16 December 2024

### **TIME SPREADS FUEL**

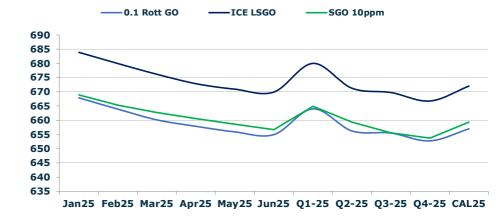
#### Barges 3.5 S 380 Rott 0.5% Sing 0.5% Jan25/Feb25 3.75 2.25 5.50 3.50 Feb25/Mar25 2.75 2.75 2.25 3.00 Mar25/Apr25 2.75 3.00 2.75 2.25 Apr25/May25 3.00 3.25 2.50 2.25 May25/Jun25 3.50 3.50 2.50 2.25 9.50 8.25 9.75 Q1-25/Q2-25 8.50 7.75 Q2-25/Q3-25 13.25 9.50 8.50 Q3-25/Q4-25 16.25 9.50 8.25 8.50 CAL25/CAL26 26.00 26.00 20.0 24.25

### **GASOIL CURVES**

No.	Rott 0.1	SGO 10ppm	ICE GO
Jan25	667.9	668.9	683.9
Feb25	663.9	665.3	679.9
Mar25	660.2	662.7	676.2
Apr25	657.9	660.6	672.9
May25	655.9	658.6	670.9
Jun25	654.9	656.7	669.9
Q1-25	664.0	664.9	680.0
Q2-25	656.3	659.3	671.3
Q3-25	655.5	655.6	669.8
Q4-25	652.8	653.7	666.8
CAL25	657.0	659.3	672.0

### **EW SPREAD**

	EW380	EW0.5%
Jan25	4.00	35.25
Feb25	6.00	36.75
Mar25	5.75	37.00
Apr25	5.50	36.75
May25	5.25	36.25
Jun25	5.25	36.00
Q1-25	5.25	35.25
Q2-25	5.50	34.75
Q3-25	5.00	34.25
Q4-25	4.00	33.75
CAL25	4.00	33.50



### Contact US:

Luke Longhurst

Email: lukel@freightinvestor.com Mobile: (+44) 7966 968761

Jessie Deng

Email: jessied@freightinvestor.com

Mobile: (+86) 13524516743

**Ricky Forman** 

 $\textbf{Email:} \ rickyf @ freight investor.com$ 

Mobile: (+44) 7868 708719

**Jarryd Smith** 

Email: jarryds@freightinvestor.com

Mobile: (+65) 8798 4987

Sam Twyford

 $\textbf{Email:} \ samt@freightinvestor.com$ 

Mobile: (+44) 7729 118643

Min Bao

Email: minb@freightinvestor.com

**Mobile:** (+65) 9785 4627

**Archie Smith** 

Email: archies@freightinvestor.com

Mobile: (+44) 7355 020663

The information provided in this communication is not intended for retail clients. It is general in nature only and does not constitute advice or an offer to sell, or the solicitation of an offer to purchase any swap or other financial instruments, nor constitute any recommendation on our part. The information has been prepared without considering your investment objectives, financial situation, or knowledge and experience. This material is not a research report and is not intended as such. FIS is not responsible for any trading decisions taken based on this communication. Trading swaps and over-the-counter derivatives, exchange-traded derivatives, and options involve substantial risk and are not suitable for all investors. You are advised to perform an independent investigation to determine whether a transaction is suitable for you. No part of this material may be copied or duplicated in any form by any means or redistributed without our prior written consent. Freight Investor Services Ltd (FIS) is authorised and regulated by the Financial Conduct Authority (FRN: 211452) and is a member of the National Futures Association ("NFA"). Freight Investor Services PTE Ltd ("FIS PTE") is a private limited company, incorporated and registered in Singapore with company number 200603922G, and has subsidiary offices in India and Shanghai. Freight Investor Solutions DMCC ("FIS DMCC") is a private limited company, incorporated and registered in Dubai with company number DMCC1225. Further information about FIS including the location of its offices can be found on our website at freightinvestorservices.com