EMISSIONS | OIL | FERROUS | FREIGHT | AGRI | METALS | ENERGY | PHYSICAL FREIGHT |

# FIS

## **Fuel Oil Daily Evening Report**

London +44 20 7090 1134 - info@freightinvestor.com | Singapore +65 6535 5189 - info@freightinvestor.asia | Shanghai +86 21 63012568

### **23 December 2024**

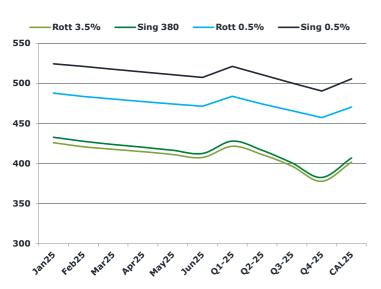
### Oil and Energy Market News

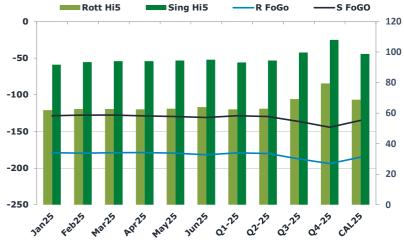
Crude has lost ground today, with front month Brent futures 1.2% weaker on the day as we head into European close but levels remain within Friday's trading range. A stronger dollar on the day is likely adding pressure amid lower liquidity as the market dies down for Christmas.

We are here tomorrow morning for cover ahead of the early European closing window 12:00-12:30 pm London time. Liquidity will be very thin after that so any last minute bits to cover please try and get into us before then. Have a wonderful Christmas to those who celebrate it and speak to you on Friday.

### **Brent**

72.04	Barges 3.5 %	Sing 380cst	Rott 0.5%	Sing 0.5%	Sing Hi5
Jan25	426.00	432.75	488.00	524.50	92
Feb25	421.00	427.75	483.75	521.25	94
Mar25	417.75	423.75	480.50	517.75	94
Apr25	414.75	420.25	477.25	514.25	94
May25	411.25	416.50	474.25	511.00	95
Jun25	407.50	412.50	471.50	507.50	95
Q1-25	421.50	428.00	484.00	521.25	93
Q2-25	411.25	416.50	474.25	511.00	95
Q3-25	396.75	400.75	466.00	500.50	100
Q4-25	377.75	382.50	457.25	490.50	108
CAL25	401.75	407.00	470.50	505.75	99





### Fuel Oil Market News

Volumes in the fuel market today were down substantially ahead of the Christmas break. Front VLSFO cracks are about 10 cents higher each, at \$5.00.bbl and \$10.85/bbl in the Rotterdam and Sing, respectively.

HSFO EW came off a dollar to \$6.50/mt in the Jan25 contract.

	Rott GOFO	Sing GOFO	R FoGo	S FoGO	Rott Hi5
Jan25	240.96	220.46	-179.00	-128.75	62
Feb25	242.26	221.21	-179.50	-127.75	63
Mar25	241.86	222.01	-179.00	-128.00	63
Apr25	241.13	222.98	-178.75	-129.00	63
May25	242.67	224.34	-179.75	-129.75	63
Jun25	245.83	225.96	-181.75	-131.00	64
Q1-25	241.75	222.01	-179.25	-128.75	63
Q2-25	243.00	224.20	-180.00	-129.75	63
Q3-25	256.75	236.23	-187.50	-136.50	69
Q4-25	273.25	252.61	-193.75	-144.50	80
CAL25	253.75	233.70	-185.00	-135.00	69
CAL 26	278.25	252.25	0.00	-150.25	75

EMISSIONS | OIL | FERROUS | FREIGHT | AGRI | METALS | ENERGY | PHYSICAL FREIGHT |

# FIS

## **Fuel Oil Daily Evening Report**

London +44 20 7090 1134 - info@freightinvestor.com | Singapore +65 6535 5189 - info@freightinvestor.asia | Shanghai +86 21 63012568

### 23 December 2024

### **TIME SPREADS FUEL**

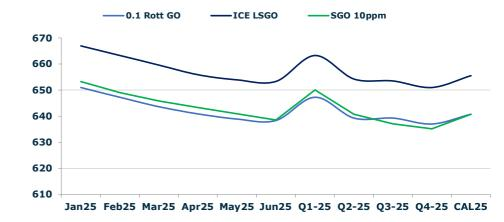
#### Rott 0.5% Barges 3.5 S 380 Sing 0.5% Jan25/Feb25 4.25 3.25 5.00 5.00 Feb25/Mar25 3.25 3.25 3.25 4.00 3.25 Mar25/Apr25 3.00 3.50 3.25 Apr25/May25 3.50 3.75 3.00 3.25 May25/Jun25 3.75 4.00 2.75 3.25 10.25 11.50 9.75 10.25 Q1-25/Q2-25 8.25 Q2-25/Q3-25 14.50 11.50 10.25 Q3-25/Q4-25 19.00 11.50 8.75 10.25 CAL25/CAL26 26.00 26.00 19.8 22.75

### **GASOIL CURVES**

	Rott 0.1	SGO 10ppm	ICE GO
Jan25	651.0	653.2	667.0
Feb25	647.3	649.0	663.3
Mar25	643.6	645.8	659.6
Apr25	640.9	643.2	655.9
May25	638.9	640.8	653.9
Jun25	638.3	638.5	653.3
Q1-25	647.3	650.0	663.3
Q2-25	639.3	640.7	654.3
Q3-25	639.3	637.0	653.5
Q4-25	637.0	635.1	651.0
CAL25	640.8	640.7	655.5

### **EW SPREAD**

	EW380	EW0.5%
Jan25	6.75	36.50
Feb25	6.75	37.50
Mar25	6.00	37.25
Apr25	5.50	37.00
May25	5.25	36.75
Jun25	5.00	36.00
Q1-25	6.50	35.25
Q2-25	5.25	34.50
Q3-25	4.00	34.00
Q4-25	4.75	33.50
CAL25	4.00	33.25



### Contact US:

Luke Longhurst

**Email:** lukel@freightinvestor.com **Mobile:** (+44) 7966 968761

Jessie Deng

Email: jessied@freightinvestor.com

Mobile: (+86) 13524516743

**Ricky Forman** 

 $\textbf{Email:} \ \mathsf{rickyf} @ \mathsf{freightinvestor.com} \\$ 

Mobile: (+44) 7868 708719

Jarryd Smith

Email: jarryds@freightinvestor.com

Mobile: (+65) 8798 4987

Sam Twyford

 $\textbf{Email:} \ samt@freightinvestor.com$ 

Mobile: (+44) 7729 118643

Min Bao

Email: minb@freightinvestor.com

Mobile: (+65) 9785 4627

**Archie Smith** 

Email: archies@freightinvestor.com

Mobile: (+44) 7355 020663

The information provided in this communication is not intended for retail clients. It is general in nature only and does not constitute advice or an offer to sell, or the solicitation of an offer to purchase any swap or other financial instruments, nor constitute any recommendation on our part. The information has been prepared without considering your investment objectives, financial situation, or knowledge and experience. This material is not a research report and is not intended as such. FIS is not responsible for any trading decisions taken based on this communication. Trading swaps and over-the-counter derivatives, exchange-traded derivatives, and options involve substantial risk and are not suitable for all investors. You are advised to perform an independent investigation to determine whether a transaction is suitable for you. No part of this material may be copied or duplicated in any form by any means or redistributed without our prior written consent. Freight Investor Services Ltd (FIS) is authorised and regulated by the Financial Conduct Authority (FRN: 211452) and is a member of the National Futures Association ("NFA"). Freight Investor Services PTE Ltd ("FIS PTE") is a private limited company, incorporated and registered in Singapore with company number 200603922G, and has subsidiary offices in India and Shanghai. Freight Investor Solutions DMCC ("FIS DMCC") is a private limited company, incorporated and registered in Dubai with company number DMCC1225. Further information about FIS including the location of its offices can be found on our website at freightinvestorservices.com