EMISSIONS | OIL | FERROUS | FREIGHT | AGRI | METALS | ENERGY | PHYSICAL FREIGHT |

FIS

Fuel Oil Daily Evening Report

London +44 20 7090 1134 - info@freightinvestor.com | Singapore +65 6535 5189 - info@freightinvestor.asia | Shanghai +86 21 63012568

12 February 2025

Oil and Energy Market News

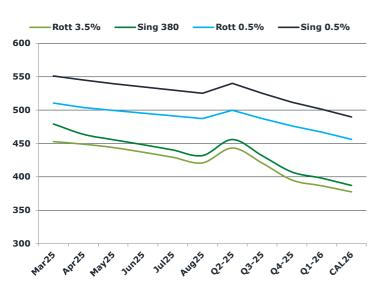
Crude prices have fallen lower today, with front month Brent futures off about 1.5% as we head into European market close. Rising US crude inventories and oversupply concerns are limiting upside pressure. Increasing Middle East tensions and risks of sanctioning tightening supplies have been supporting oil markets, albeit weighed against the potential impacts of US

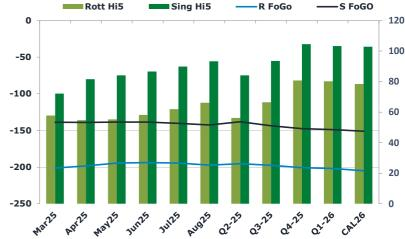
US DoE Crude Oil Inventories (W/W) 07-Feb: +4.070M (est

- +2.305M; prev +8.664M)
- Distillate: +135K (est -2.250M; prev -5.471M)
- Cushing OK Crude: +872K (prev -34K)
- Gasoline: -3.035M (est +1.210M; prev +2.233M)
- Refinery: 0.50% (est 0.20%; prev 1.00%)

Brent

_ 7	5.45	Barges 3.5 %	Sing 380cst	Rott 0.5%	Sing 0.5%	Sing Hi5
١	/lar25	452.75	479.25	510.50	551.25	72
A	Apr25	449.00	463.75	503.75	545.25	82
N	/lay25	444.00	455.75	499.25	539.75	84
J	lun25	437.00	448.25	495.25	534.75	87
,	Jul25	429.25	440.25	491.25	530.00	90
A	Aug25	421.00	432.00	487.25	525.25	93
C	Q2-25	443.25	456.00	499.50	540.00	84
C	Q3-25	420.75	431.75	487.25	525.25	94
C	Q4-25	395.25	407.25	476.00	511.75	105
C	Q1-26	386.50	398.00	466.75	501.25	103
C	AL26	377.50	387.00	456.00	489.75	103





Fuel Oil Market News

The bullish run in the Mar25/Apr25 Sing 380cst spread continued today after a few previous stagnant sessions. The spread is up by a dollar on the day at \$15.25/mt, indicating the high demand/low supply for prompt HSFO.

VLSFO structure softened for Sing and Rotterdam today, with front end cracks and spreads all weaker on the day.

	Rott GOFO	Sing GOFO	R FoGo	S FoGO	Rott Hi5
Mar25	258.96	210.71	-201.25	-138.75	58
Apr25	252.88	220.62	-198.25	-139.00	55
May25	249.72	222.51	-194.50	-138.50	55
Jun25	251.98	225.02	-193.75	-138.50	58
Jul25	256.60	230.04	-194.50	-140.25	62
Aug25	263.38	235.68	-197.25	-142.50	66
Q2-25	251.50	221.95	-195.25	-138.00	56
Q3-25	264.00	236.89	-197.50	-143.50	67
Q4-25	281.50	252.08	-200.75	-147.50	81
Q1-26	282.25	252.01	-202.00	-148.75	80
CAL26	283.50	253.70	-205.00	-151.00	79
CAL 26	309.25	256.91	0.00	-149.00	85

EMISSIONS | OIL | FERROUS | FREIGHT | AGRI | METALS | ENERGY | PHYSICAL FREIGHT |

FIS

Fuel Oil Daily Evening Report

London +44 20 7090 1134 - info@freightinvestor.com | Singapore +65 6535 5189 - info@freightinvestor.asia | Shanghai +86 21 63012568

12 February 2025

TIME SPREADS FUEL

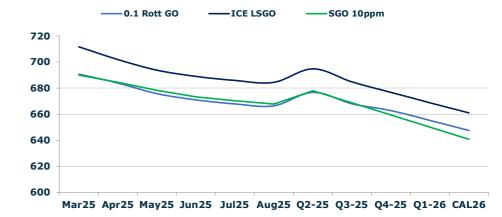
	Barges 3.5	S 380	Rott 0.5%	Sing 0.5%
Mar25/Apr25	3.75	15.50	6.75	6.00
Apr25/May25	5.00	8.00	4.50	6.00
May25/Jun25	7.00	7.50	4.00	6.00
Jun25/Jul25	7.75	8.00	4.00	6.00
Jul25/Aug25	8.25	8.25	4.00	6.00
				_
Q2-25/Q3-25	22.25	24.25	12.25	14.75
Q3-25/Q4-25	24.00	24.25	11.25	14.75
Q4-25/Q1-26	7.50	24.25	9.25	14.75
CAL26/CAL27	15.25	15.50	8.8	10.25

GASOIL CURVES

	Rott 0.1	SGO 10ppm	ICE GO
Mar25	690.7	690.0	711.7
Apr25	683.9	684.4	701.9
May25	675.7	678.3	693.7
Jun25	671.0	673.3	689.0
Jul25	667.8	670.3	685.8
Aug25	666.4	667.7	684.4
Q2-25	676.8	678.0	694.8
Q3-25	668.0	668.6	684.8
Q4-25	662.8	659.3	676.8
Q1-26	655.3	650.0	668.8
CAL26	647.5	640.7	661.0

EW SPREAD

	EW380	EW0.5%
Mar25	26.50	40.75
Apr25	14.75	41.50
May25	11.75	40.50
Jun25	11.25	39.50
Jul25	11.00	38.75
Aug25	11.00	38.00
Q2-25	12.75	37.00
Q3-25	11.00	36.25
Q4-25	12.00	35.50
Q1-26	11.50	35.00
CAL26	10.50	34.75



Contact US:

Luke Longhurst

Email: lukel@freightinvestor.com Mobile: (+44) 7966 968761

Jessie Deng

Email: jessied@freightinvestor.com

Mobile: (+86) 13524516743

Ricky Forman

 $\textbf{Email:} \ rickyf @ freight investor.com$

Mobile: (+44) 7868 708719

Jarryd Smith

Email: jarryds@freightinvestor.com

Mobile: (+65) 8798 4987

Sam Twyford

Email: samt@freightinvestor.com

Mobile: (+44) 7729 118643

Min Bao

Email: minb@freightinvestor.com

Mobile: (+65) 9785 4627

Archie Smith

Email: archies@freightinvestor.com

Mobile: (+44) 7355 020663

The information provided in this communication is not intended for retail clients. It is general in nature only and does not constitute advice or an offer to sell, or the solicitation of an offer to purchase any swap or other financial instruments, nor constitute any recommendation on our part. The information has been prepared without considering your investment objectives, financial situation, or knowledge and experience. This material is not a research report and is not intended as such. FIS is not responsible for any trading decisions taken based on this communication. Trading swaps and over-the-counter derivatives, exchange-traded derivatives, and options involve substantial risk and are not suitable for all investors. You are advised to perform an independent investigation to determine whether a transaction is suitable for you. No part of this material may be copied or duplicated in any form by any means or redistributed without our prior written consent. Freight Investor Services Ltd (FIS) is authorised and regulated by the Financial Conduct Authority (FRN: 211452) and is a member of the National Futures Association ("NFA"). Freight Investor Services PTE Ltd ("FIS PTE") is a private limited company, incorporated and registered in Singapore with company number 200603922G, and has subsidiary offices in India and Shanghai. Freight Investor Solutions DMCC ("FIS DMCC") is a private limited company, incorporated and registered in Dubai with company number DMCC1225. Further information about FIS including the location of its offices can be found on our website at freightinvestorservices.com