EMISSIONS | OIL | FERROUS | FREIGHT | AGRI | METALS | ENERGY | PHYSICAL FREIGHT |

FIS

Fuel Oil Daily Evening Report

London +44 20 7090 1134 - info@freightinvestor.com | Singapore +65 6535 5189 - info@freightinvestor.asia | Shanghai +86 21 63012568

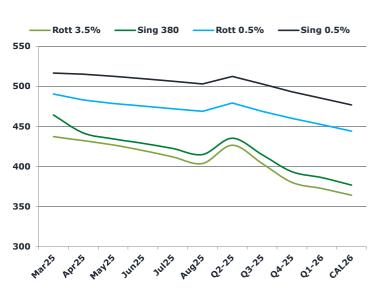
28 February 2025

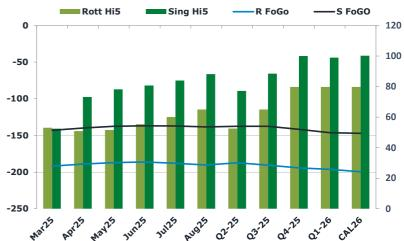
Oil and Energy Market News

Crude prices have reversed some of the gains seen yesterday, with May25 Brent crude futures down by around 1.25% on the day as we head into European market close. Further threats from President Donald Trump around tariffs on China, Mexico and Canada caused the rally yesterday. Demand uncertainty and a stronger US dollar are weighing on pricing.

Brent

72.76	Barges 3.5 %	Sing 380cst	Rott 0.5%	Sing 0.5%	Sing Hi5
Mar25	437.25	464.25	490.25	516.75	53
Apr25	432.25	442.00	483.00	515.25	73
May25	427.00	434.50	478.50	512.75	78
Jun25	420.00	429.00	475.25	509.75	81
Jul25	412.00	422.50	472.00	506.50	84
Aug25	403.75	415.00	468.75	503.25	88
Q2-25	426.50	435.25	479.00	512.50	77
Q3-25	403.75	414.75	468.75	503.25	89
Q4-25	380.25	393.50	460.00	493.50	100
Q1-26	372.50	386.25	452.25	485.25	99
CAL26	364.25	376.75	444.00	477.00	100





Fuel Oil Market News

Activity was muted in the fuel market today as a lot of participants are either travelling back from London or nursing some sore heads after this year's IE week conferences and parties.

Rotterdam 0.5% structure rallied, with the front crack trading 35 cents higher on the day at \$4.45/bbl last, whilst the Sing 0.5% equivalent actually softened. Rotterdam 0.5% spreads are also a touch higher in the front.

	Rott GOFO	Sing GOFO	R FoGo	S FoGO	Rott Hi5
Mar25	244.68	195.43	-191.75	-143.00	53
Apr25	239.63	212.98	-189.00	-139.75	51
May25	238.46	215.64	-187.00	-137.50	52
Jun25	241.49	217.41	-186.25	-136.75	55
Jul25	247.65	220.93	-187.75	-137.00	60
Aug25	255.20	226.50	-190.25	-138.25	65
Q2-25	239.75	214.76	-187.25	-137.50	53
Q3-25	255.50	225.95	-190.50	-137.50	65
Q4-25	274.00	241.61	-194.25	-141.50	80
Q1-26	276.00	245.14	-196.25	-146.25	80
CAL26	279.25	247.19	-199.50	-147.00	80
CAL 26	302.75	250.40	0.00	-140.50	87

EMISSIONS | OIL | FERROUS | FREIGHT | AGRI | METALS | ENERGY | PHYSICAL FREIGHT |

FIS

Fuel Oil Daily Evening Report

London +44 20 7090 1134 - info@freightinvestor.com | Singapore +65 6535 5189 - info@freightinvestor.asia | Shanghai +86 21 63012568

28 February 2025

TIME SPREADS FUEL

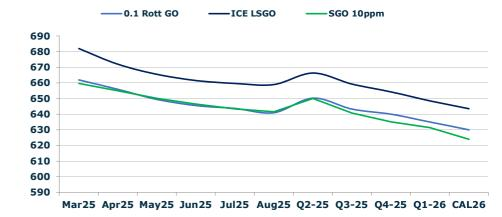
Rott 0.5% Barges 3.5 S 380 Sing 0.5% Mar25/Apr25 7.25 5.00 22.25 1.50 5.25 4.50 Apr25/May25 7.50 1.50 3.25 May25/Jun25 7.00 5.50 1.50 Jun25/Jul25 8.00 6.50 3.25 1.50 Jul25/Aug25 8.25 7.50 3.25 1.50 10.25 18.25 20.50 9.25 Q2-25/Q3-25 Q3-25/Q4-25 20.50 20.50 8.75 9.25 Q4-25/Q1-26 5.25 7.75 20.50 9.25 CAL26/CAL27 15.25 15.50 8.0 5.75

GASOIL CURVES

	Rott 0.1	SGO 10ppm	ICE GO
Mar25	661.9	659.7	681.9
Apr25	655.9	655.0	671.9
May25	649.5	650.1	665.5
Jun25	645.5	646.4	661.5
Jul25	643.6	643.4	659.6
Aug25	641.0	641.5	659.0
Q2-25	650.3	650.0	666.3
Q3-25	643.3	640.7	659.3
Q4-25	640.0	635.1	654.3
Q1-26	635.0	631.4	648.5
CAL26	630.0	623.9	643.5

EW SPREAD

	EW380	EW0.5%
Mar25	27.00	26.50
Apr25	9.75	32.25
May25	7.50	34.25
Jun25	9.00	34.50
Jul25	10.50	34.50
Aug25	11.25	34.50
Q2-25	8.75	34.25
Q3-25	11.00	34.00
Q4-25	13.25	33.50
Q1-26	13.75	33.00
CAL26	13.00	33.25



Contact US:

Luke Longhurst

Email: lukel@freightinvestor.com Mobile: (+44) 7966 968761

Jessie Deng

Email: jessied@freightinvestor.com

Mobile: (+86) 13524516743

Ricky Forman

 $\textbf{Email:} \ \mathsf{rickyf} @ \mathsf{freightinvestor.com}$

Mobile: (+44) 7868 708719

Jarryd Smith

Email: jarryds@freightinvestor.com

Mobile: (+65) 8798 4987

Sam Twyford

 $\textbf{Email:} \ samt@freightinvestor.com$

Mobile: (+44) 7729 118643

Min Bao

Email: minb@freightinvestor.com

Mobile: (+65) 9785 4627

Archie Smith

Email: archies@freightinvestor.com

Mobile: (+44) 7355 020663

The information provided in this communication is not intended for retail clients. It is general in nature only and does not constitute advice or an offer to sell, or the solicitation of an offer to purchase any swap or other financial instruments, nor constitute any recommendation on our part. The information has been prepared without considering your investment objectives, financial situation, or knowledge and experience. This material is not a research report and is not intended as such. FIS is not responsible for any trading decisions taken based on this communication. Trading swaps and over-the-counter derivatives, exchange-traded derivatives, and options involve substantial risk and are not suitable for all investors. You are advised to perform an independent investigation to determine whether a transaction is suitable for you. No part of this material may be copied or duplicated in any form by any means or redistributed without our prior written consent. Freight Investor Services Ltd (FIS) is authorised and regulated by the Financial Conduct Authority (FRN: 211452) and is a member of the National Futures Association ("NFA"). Freight Investor Services PTE Ltd ("FIS PTE") is a private limited company, incorporated and registered in Singapore with company number 200603922G, and has subsidiary offices in India and Shanghai. Freight Investor Solutions DMCC ("FIS DMCC") is a private limited company, incorporated and registered in Dubai with company number DMCC1225. Further information about FIS including the location of its offices can be found on our website at freightinvestorservices.com