EMISSIONS | OIL | FERROUS | FREIGHT | AGRI | METALS | ENERGY | PHYSICAL FREIGHT |

FIS

Fuel Oil Daily Morning Report

London +44 20 7090 1134 - info@freightinvestor.com | Singapore +65 6535 5189 - info@freightinvestor.asia | Shanghai +86 21 63012568

12 March 2025

Oil and Energy Market News

Front month Brent crude futures are holding between \$68.3/bbl and \$71.4/bbl since Mar. 4 after the fall from over \$77/bbl on Feb. 20. Recent downside pressure has been driven by risks to global demand, centred around the US and China, and with rising OPEC+ supplies from April.

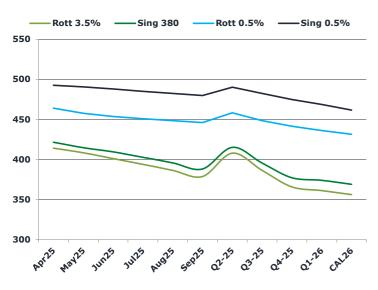
API weekly oil stock data from late yesterday according to Bloomberg.

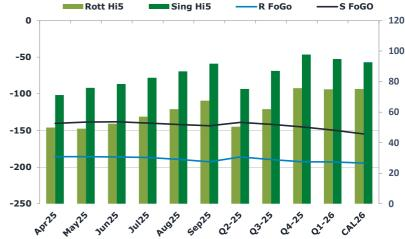
Crude +4.2mbbl Cushing -1.2mbbl Gasoline -4.6mbbl Distillate +0.4mbbl

EIA US crude inventories are today expected to show a build of 2.24mbbl and with a draw for gasoline of 1.45mbbl and distillates almost unchanged, a Bloomberg survey shows.

Brent

69.91	Barges 3.5 %	Sing 380cst	Rott 0.5%	Sing 0.5%	Sing Hi5
Apr25	414.00	421.50	464.00	492.75	71
May25	408.25	414.75	457.50	490.75	76
Jun25	401.00	409.50	453.50	488.00	79
Jul25	393.75	402.75	450.75	485.25	83
Aug25	386.25	395.75	448.25	482.50	87
Sep25	378.50	388.25	446.00	480.00	92
Q2-25	407.75	415.25	458.25	490.50	75
Q3-25	386.25	395.50	448.25	482.50	87
Q4-25	365.50	377.25	441.25	475.00	98
Q1-26	361.00	374.00	436.00	468.75	95
CAL26	356.00	369.00	431.25	461.75	93





Fuel Oil Market News

Front end Sing 380cst has been choppy this morning, with the HSFO EW falling still, as well as the Apr25/May25 spread trading across a 75 cents range during the Singapore closing window.

Sing VLSFO structure is pretty flat basis the cracks and spreads, whist Rotterdam 0.5% rallies.

	Rott GOFO	Sing GOFO	R FoGo	S FoGO	Rott Hi5
Apr25	235.79	211.54	-185.75	-140.25	50
May25	235.08	214.42	-185.75	-138.50	49
Jun25	238.57	216.54	-186.00	-138.00	53
Jul25	243.76	222.32	-186.75	-139.75	57
Aug25	251.38	228.58	-189.50	-141.75	62
Sep25	260.33	235.26	-192.75	-143.50	68
Q2-25	236.50	214.28	-186.00	-139.00	51
Q3-25	251.75	228.44	-189.75	-141.50	62
Q4-25	268.50	242.96	-192.75	-145.25	76
Q1-26	268.00	244.35	-193.00	-149.50	75
CAL26	269.75	247.49	-194.50	-154.75	75
CAL 26	278.25	247.20	0.00	-157.25	80

EMISSIONS | OIL | FERROUS | FREIGHT | AGRI | METALS | ENERGY | PHYSICAL FREIGHT |

FIS

Fuel Oil Daily Morning Report

London +44 20 7090 1134 - info@freightinvestor.com | Singapore +65 6535 5189 - info@freightinvestor.asia | Shanghai +86 21 63012568

12 March 2025

TIME SPREADS FUEL

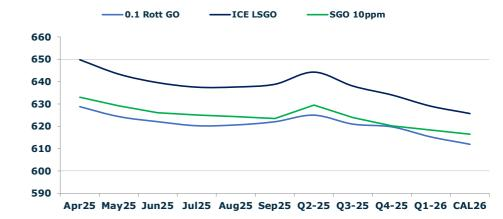
	Barges 3.5	S 380	Rott 0.5%	Sing 0.5%
Apr25/May25	5.75	6.75	6.50	2.00
May25/Jun25	7.25	5.25	4.00	2.00
Jun25/Jul25	7.25	6.75	2.75	2.00
Jul25/Aug25	7.50	7.00	2.50	2.00
Aug25/Sep25	7.75	7.50	2.25	2.00
Q2-25/Q3-25	19.00	19.75	10.00	8.00
Q3-25/Q4-25	17.75	19.75	7.00	8.00
Q4-25/Q1-26	1.50	19.75	5.25	8.00
CAL26/CAL27	12.50	12.00	7.8	14.75

GASOIL CURVES

	Rott 0.1	SGO 10ppm	ICE GO
Apr25	628.8	633.0	649.8
May25	624.3	629.2	643.3
Jun25	622.1	626.0	639.6
Jul25	620.3	625.1	637.5
Aug25	620.6	624.3	637.6
Sep25	622.1	623.5	638.8
Q2-25	625.0	629.5	644.3
Q3-25	621.0	623.9	638.0
Q4-25	619.8	620.2	634.0
Q1-26	615.3	618.4	629.0
CAL26	612.0	616.5	625.8

EW SPREAD

	EW380	EW0.5%
Apr25	7.50	28.75
May25	6.50	33.25
Jun25	8.50	34.50
Jul25	9.00	34.50
Aug25	9.50	34.25
Sep25	9.75	34.00
Q2-25	7.50	34.00
Q3-25	9.25	33.75
Q4-25	11.75	33.75
Q1-26	13.00	33.25
CAL26	14.25	32.75



Contact US:

Luke Longhurst

Email: lukel@freightinvestor.com Mobile: (+44) 7966 968761

Jessie Deng

Email: jessied@freightinvestor.com

Mobile: (+86) 13524516743

Ricky Forman

Email: rickyf@freightinvestor.com

Mobile: (+44) 7868 708719

Jarryd Smith

Email: jarryds@freightinvestor.com

Mobile: (+65) 8798 4987

Sam Twyford

Email: samt@freightinvestor.com

Mobile: (+44) 7729 118643

Min Bao

Email: minb@freightinvestor.com

Mobile: (+65) 9785 4627

Archie Smith

Email: archies@freightinvestor.com

Mobile: (+44) 7355 020663

The information provided in this communication is not intended for retail clients. It is general in nature only and does not constitute advice or an offer to sell, or the solicitation of an offer to purchase any swap or other financial instruments, nor constitute any recommendation on our part. The information has been prepared without considering your investment objectives, financial situation, or knowledge and experience. This material is not a research report and is not intended as such. FIS is not responsible for any trading decisions taken based on this communication. Trading swaps and over-the-counter derivatives, exchange-traded derivatives, and options involve substantial risk and are not suitable for all investors. You are advised to perform an independent investigation to determine whether a transaction is suitable for you. No part of this material may be copied or duplicated in any form by any means or redistributed without our prior written consent. Freight Investor Services Ltd (FIS) is authorised and regulated by the Financial Conduct Authority (FRN: 211452) and is a member of the National Futures Association ("NFA"). Freight Investor Services PTE Ltd ("FIS PTE") is a private limited company, incorporated and registered in Singapore with company number 200603922G, and has subsidiary offices in India and Shanghai. Freight Investor Solutions DMCC ("FIS DMCC") is a private limited company, incorporated and registered in Dubai with company number DMCC1225. Further information about FIS including the location of its offices can be found on our website at freightinvestorservices.com