EMISSIONS | OIL | FERROUS | FREIGHT | AGRI | METALS | ENERGY | PHYSICAL FREIGHT |

FIS

Fuel Oil Daily Morning Report

London +44 20 7090 1134 - info@freightinvestor.com | Singapore +65 6535 5189 - info@freightinvestor.asia | Shanghai +86 21 63012568

19 March 2025

Oil and Energy Market News

Brent crude futures are trading just below previous close levels after falling yesterday amid rising US crude stocks and hopes of a Ukraine peace deal. The May25 contract settled last night at \$70.56/bbl.

Russia's president Putin only agreed to a partial ceasefire, and an end to the war and sanctions is likely some way off.

API weekly oil stock data from late yesterday according to Bloomberg.

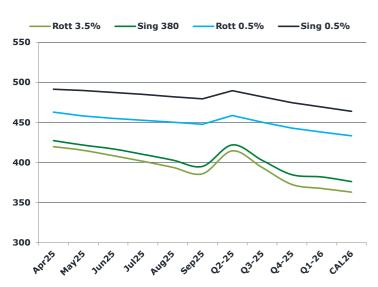
Crude +4.59mbbl Cushing -1.14mbbl Gasoline -1.71mbbl Distillate -2.15mbbl

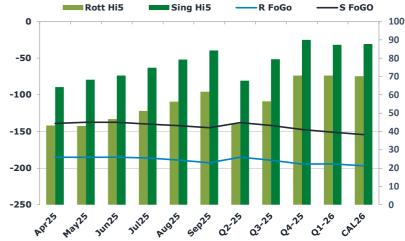
EIA US crude inventories are today expected to show a build of 0.54mbbl and with draws of 2.62mbbl for gasoline and 0.56mbbl for distillates and refinery utilisation

unchanged, a Bloomberg survey shows.

Brent

70.37	Barges 3.5 %	Sing 380cst	Rott 0.5%	Sing 0.5%	Sing Hi5
Apr25	419.75	427.25	463.00	491.50	64
May25	415.25	421.75	458.25	490.00	68
Jun25	408.50	417.00	455.25	487.50	71
Jul25	401.50	410.25	452.75	485.00	75
Aug25	394.00	403.00	450.25	482.25	79
Sep25	386.00	395.25	447.75	479.50	84
Q2-25	414.50	422.00	458.75	489.75	68
Q3-25	393.75	402.75	450.25	482.25	80
Q4-25	372.50	384.75	443.00	474.75	90
Q1-26	367.50	382.00	438.00	469.25	87
CAL26	363.00	376.25	433.25	464.00	88





Fuel Oil Market News

Front end Singapore 380cst is softening this morning, with the Apr25/May25 spread falling by a dollar already, as well as the crack and the EW also weaker. Lower crude is also driving flat price down. VLSFO structure is flat on the day.

	Rott GOFO	Sing GOFO	R FoGo	S FoGO	Rott Hi5
Apr25	228.17	203.17	-185.00	-139.00	43
May25	228.13	205.69	-185.25	-137.50	43
Jun25	231.76	208.05	-185.00	-137.50	47
Jul25	237.46	214.43	-186.25	-139.75	51
Aug25	245.15	221.31	-189.00	-142.00	56
Sep25	254.54	229.06	-192.75	-144.75	62
Q2-25	229.25	205.66	-185.00	-138.00	44
Q3-25	245.75	221.19	-189.25	-141.75	57
Q4-25	265.00	237.33	-194.50	-147.25	71
Q1-26	264.75	238.21	-194.25	-151.00	71
CAL26	267.00	242.10	-196.75	-154.25	70
CAL 26	275.50	241.81	0.00	-151.75	80

EMISSIONS | OIL | FERROUS | FREIGHT | AGRI | METALS | ENERGY | PHYSICAL FREIGHT |

FIS

Fuel Oil Daily Morning Report

London +44 20 7090 1134 - info@freightinvestor.com | Singapore +65 6535 5189 - info@freightinvestor.asia | Shanghai +86 21 63012568

19 March 2025

TIME SPREADS FUEL

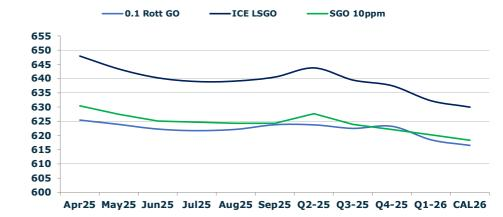
	Barges 3.5	S 380	Rott 0.5%	Sing 0.5%
Apr25/May25	4.50	5.50	4.75	1.50
May25/Jun25	6.75	4.75	3.00	1.50
Jun25/Jul25	7.00	6.75	2.50	1.50
Jul25/Aug25	7.50	7.25	2.50	1.50
Aug25/Sep25	8.00	7.75	2.50	1.50
Q2-25/Q3-25	18.50	19.25	8.50	7.50
Q3-25/Q4-25	17.50	19.25	7.25	7.50
Q4-25/Q1-26	1.00	19.25	5.00	7.50
CAL26/CAL27	12.50	12.00	2.8	9.75

GASOIL CURVES

	Rott 0.1	SGO 10ppm	ICE GO
Apr25	625.4	630.4	647.9
May25	623.9	627.4	643.4
Jun25	622.3	625.1	640.3
Jul25	621.7	624.7	639.0
Aug25	622.1	624.3	639.1
Sep25	623.8	624.3	640.5
Q2-25	623.8	627.7	643.8
Q3-25	622.5	623.9	639.5
Q4-25	623.3	622.1	637.5
Q1-26	618.5	620.2	632.3
CAL26	616.5	618.4	630.0

EW SPREAD

	EW380	EW0.5%
Apr25	7.50	28.50
May25	6.50	31.75
Jun25	8.50	32.25
Jul25	8.75	32.25
Aug25	9.00	32.00
Sep25	9.25	31.75
Q2-25	7.50	31.75
Q3-25	9.00	31.75
Q4-25	12.25	31.75
Q1-26	14.50	31.50
CAL26	14.25	31.25



Contact US:

Luke Longhurst

Email: lukel@freightinvestor.com **Mobile:** (+44) 7966 968761

Jessie Deng

Email: jessied@freightinvestor.com

Mobile: (+86) 13524516743

Ricky Forman

 $\textbf{Email:} \ \mathsf{rickyf} @ \mathsf{freightinvestor.com} \\$

Mobile: (+44) 7868 708719

Jarryd Smith

Email: jarryds@freightinvestor.com

Mobile: (+65) 8798 4987

Sam Twyford

 $\textbf{Email:} \ samt@freightinvestor.com$

Mobile: (+44) 7729 118643

Min Bao

Email: minb@freightinvestor.com

Mobile: (+65) 9785 4627

Archie Smith

Email: archies@freightinvestor.com

Mobile: (+44) 7355 020663

The information provided in this communication is not intended for retail clients. It is general in nature only and does not constitute advice or an offer to sell, or the solicitation of an offer to purchase any swap or other financial instruments, nor constitute any recommendation on our part. The information has been prepared without considering your investment objectives, financial situation, or knowledge and experience. This material is not a research report and is not intended as such. FIS is not responsible for any trading decisions taken based on this communication. Trading swaps and over-the-counter derivatives, exchange-traded derivatives, and options involve substantial risk and are not suitable for all investors. You are advised to perform an independent investigation to determine whether a transaction is suitable for you. No part of this material may be copied or duplicated in any form by any means or redistributed without our prior written consent. Freight Investor Services Ltd (FIS) is authorised and regulated by the Financial Conduct Authority (FRN: 211452) and is a member of the National Futures Association ("NFA"). Freight Investor Services PTE Ltd ("FIS PTE") is a private limited company, incorporated and registered in Singapore with company number 200603922G, and has subsidiary offices in India and Shanghai. Freight Investor Solutions DMCC ("FIS DMCC") is a private limited company, incorporated and registered in Dubai with company number DMCC1225. Further information about FIS including the location of its offices can be found on our website at freightinvestorservices.com