EMISSIONS | OIL | FERROUS | FREIGHT | AGRI | METALS | ENERGY | PHYSICAL FREIGHT |

FIS

Fuel Oil Daily Evening Report

London +44 20 7090 1134 - info@freightinvestor.com | Singapore +65 6535 5189 - info@freightinvestor.asia | Shanghai +86 21 63012568

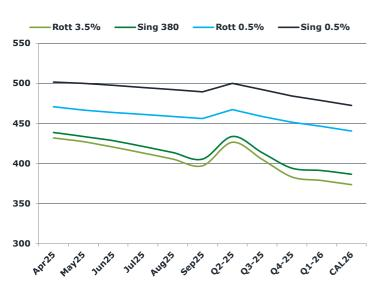
21 March 2025

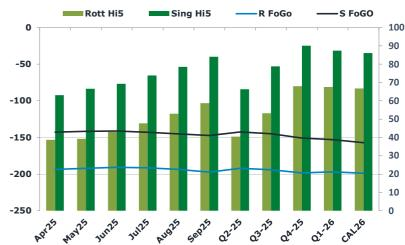
Oil and Energy Market News

Crude markets have been steady today, heading into the European close at flat on the day. Benchmarks are holding on to the firm gains seen yesterday, and remain on track for a net weekly gain after the US sanctioned a Chinese independent refinery for the first time, along with sanctions on a further eight tankers carrying Iranian crude. Heightened geopolitical tension in the Middle East and uncertainty around any ceasefire arrangement in Ukraine has added support.

Brent

72.09	Barges 3.5 %	Sing 380cst	Rott 0.5%	Sing 0.5%	Sing Hi5
Apr25	432.00	438.75	470.75	501.75	63
May25	427.25	433.75	466.50	500.25	67
Jun25	420.50	428.50	463.50	497.75	69
Jul25	413.25	421.25	461.00	495.00	74
Aug25	405.50	413.75	458.50	492.25	79
Sep25	397.25	405.50	456.00	489.50	84
Q2-25	426.50	433.75	467.00	500.00	66
Q3-25	405.25	413.50	458.50	492.25	79
Q4-25	383.25	394.25	451.25	484.25	90
Q1-26	378.75	391.25	446.25	478.50	87
CAL26	373.50	386.50	440.25	472.50	86





Fuel Oil Market News VLSFO is flat on the day amid steady crude and unchanged

cracks. Spreads did go slightly bid in the morning but then held steady through the afternoon. A similar story on the HSFO side of things too, with cracks and spreads fairly unchanged in what was a steady day for fuel.

	Rott GOFO	Sing GOFO	R FoGo	S FoGO	Rott Hi5
Apr25	232.38	205.63	-193.75	-142.75	39
May25	231.21	208.09	-192.00	-141.50	39
Jun25	233.78	210.59	-190.75	-141.25	43
Jul25	239.15	216.79	-191.50	-143.00	48
Aug25	246.55	223.47	-193.50	-145.00	53
Sep25	255.88	231.20	-197.25	-147.25	59
Q2-25	232.50	208.81	-192.00	-142.50	41
Q3-25	247.25	223.48	-194.00	-144.75	53
Q4-25	266.25	240.86	-198.25	-150.75	68
Q1-26	264.50	240.14	-197.00	-153.00	68
CAL26	265.50	243.03	-198.75	-157.00	67
CAL 26	274.00	242.73	0.00	-152.75	80

EMISSIONS | OIL | FERROUS | FREIGHT | AGRI | METALS | ENERGY | PHYSICAL FREIGHT |

FIS

Fuel Oil Daily Evening Report

London +44 20 7090 1134 - info@freightinvestor.com | Singapore +65 6535 5189 - info@freightinvestor.asia | Shanghai +86 21 63012568

21 March 2025

TIME SPREADS FUEL

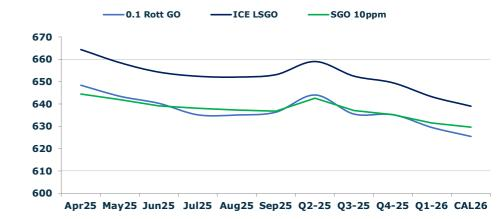
	Barges 3.5	S 380	Rott 0.5%	Sing 0.5%
Apr25/May25	4.75	5.00	4.25	1.50
May25/Jun25	6.75	5.25	3.00	1.50
Jun25/Jul25	7.25	7.25	2.50	1.50
Jul25/Aug25	7.75	7.50	2.50	1.50
Aug25/Sep25	8.25	8.25	2.50	1.50
				-
Q2-25/Q3-25	19.75	20.25	8.50	7.75
Q3-25/Q4-25	18.25	20.25	7.25	7.75
Q4-25/Q1-26	1.50	20.25	5.00	7.75
CAL26/CAL27	12.50	12.00	-0.8	8.00

GASOIL CURVES

	Rott 0.1	SGO 10ppm	ICE GO
Apr25	648.4	644.4	664.4
May25	643.5	641.8	658.5
Jun25	640.3	639.1	654.3
Jul25	635.1	638.0	652.4
Aug25	635.0	637.2	652.0
Sep25	636.4	636.7	653.1
Q2-25	644.0	642.6	659.0
Q3-25	635.5	637.0	652.5
Q4-25	635.3	635.1	649.5
Q1-26	629.5	631.4	643.3
CAL26	625.5	629.5	639.0

EW SPREAD

	EW380	EW0.5%
Apr25	6.75	31.00
May25	6.50	33.75
Jun25	8.00	34.25
Jul25	8.00	34.00
Aug25	8.25	33.75
Sep25	8.25	33.50
Q2-25	7.25	33.25
Q3-25	8.25	33.00
Q4-25	11.00	32.75
Q1-26	12.50	32.50
CAL26	14.50	32.00



Contact US:

Luke Longhurst

Email: lukel@freightinvestor.com

Mobile: (+44) 7966 968761

Jessie Deng

Email: jessied@freightinvestor.com

Mobile: (+86) 13524516743

Ricky Forman

Email: rickyf@freightinvestor.com

Mobile: (+44) 7868 708719

Jarryd Smith

Email: jarryds@freightinvestor.com

Mobile: (+65) 8798 4987

Sam Twyford

Email: samt@freightinvestor.com

Mobile: (+44) 7729 118643

Min Bao

Email: minb@freightinvestor.com

Mobile: (+65) 9785 4627

Archie Smith

Email: archies@freightinvestor.com

Mobile: (+44) 7355 020663

The information provided in this communication is not intended for retail clients. It is general in nature only and does not constitute advice or an offer to sell, or the solicitation of an offer to purchase any swap or other financial instruments, nor constitute any recommendation on our part. The information has been prepared without considering your investment objectives, financial situation, or knowledge and experience. This material is not a research report and is not intended as such. FIS is not responsible for any trading decisions taken based on this communication. Trading swaps and over-the-counter derivatives, exchange-traded derivatives, and options involve substantial risk and are not suitable for all investors. You are advised to perform an independent investigation to determine whether a transaction is suitable for you. No part of this material may be copied or duplicated in any form by any means or redistributed without our prior written consent. Freight Investor Services Ltd (FIS) is authorised and regulated by the Financial Conduct Authority (FRN: 211452) and is a member of the National Futures Association ("NFA"). Freight Investor Services PTE Ltd ("FIS PTE") is a private limited company, incorporated and registered in Singapore with company number 200603922G, and has subsidiary offices in India and Shanghai. Freight Investor Solutions DMCC ("FIS DMCC") is a private limited company, incorporated and registered in Dubai with company number DMCC1225. Further information about FIS including the location of its offices can be found on our website at freightinvestorservices.com