EMISSIONS | OIL | FERROUS | FREIGHT | AGRI | METALS | ENERGY | PHYSICAL FREIGHT |

# FIS

## **Fuel Oil Daily Morning Report**

London +44 20 7090 1134 - info@freightinvestor.com | Singapore +65 6535 5189 - info@freightinvestor.asia | Shanghai +86 21 63012568

### 25 March 2025

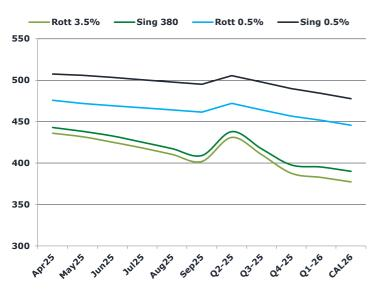
### Oil and Energy Market News

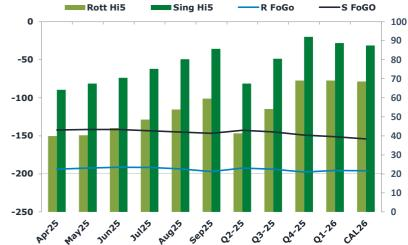
Crude markets are edging up this morning, building on gains of more than 1% from yesterday as the impact of announced U.S. tariffs on countries that buy Venezuelan oil is weighed against the updated US industry based inventory data.

U.S. President Trump signed an order to charge importers of Venezuelan oil and gas a 25% "secondary" tariff from April 2, whether it comes indirectly or directly. The supply accounts for just under 1% of global output but could hit the main importers China and India.

### **Brent**

73.28	Barges 3.5 %	Sing 380cst	Rott 0.5%	Sing 0.5%	Sing Hi5
Apr25	436.00	443.00	475.75	507.25	64
May25	431.75	438.25	472.00	505.75	68
Jun25	425.25	432.75	469.25	503.25	71
Jul25	418.25	425.25	466.75	500.50	75
Aug25	410.50	417.50	464.25	497.75	80
Sep25	402.00	409.25	461.50	495.00	86
Q2-25	431.00	438.00	472.25	505.50	68
Q3-25	410.25	417.25	464.25	497.75	81
Q4-25	387.75	397.75	456.75	489.75	92
Q1-26	382.75	395.25	451.75	484.00	89
CAL26	377.25	390.00	445.75	477.50	88





#### Fuel Oil Market News

Lots of action in the front end of the Sing 0.5% curve this morning, with the Apr25/May25 spread trading in decent volume at \$1.50/mt and bid on in the market, posing the question of could this finally be the breakout of this spread after weeks of historic lows.

VLSFO cracks are flat on the day, so with slightly higher Brent, flat price is edging up in the London open.

	Rott GOFO	Sing GOFO	R FoGo	S FoGO	Rott Hi5
Apr25	233.54	206.54	-193.75	-142.25	40
May25	232.63	209.35	-192.50	-141.75	40
Jun25	235.16	212.17	-191.25	-141.75	44
Jul25	240.04	218.41	-191.50	-143.25	49
Aug25	247.13	225.26	-193.50	-145.00	54
Sep25	256.38	232.62	-197.00	-146.75	60
Q2-25	233.75	210.15	-192.50	-142.75	41
Q3-25	247.75	225.31	-193.75	-144.75	54
Q4-25	266.50	241.09	-197.50	-149.00	69
Q1-26	264.50	239.86	-195.50	-151.00	69
CAL26	264.50	241.39	-196.00	-154.00	69
CAL 26	273.00	241.10	0.00	-153.00	78

| EMISSIONS | OIL | FERROUS | FREIGHT | AGRI | METALS | ENERGY | PHYSICAL FREIGHT |

## FIS

## **Fuel Oil Daily Morning Report**

London +44 20 7090 1134 - info@freightinvestor.com | Singapore +65 6535 5189 - info@freightinvestor.asia | Shanghai +86 21 63012568

### 25 March 2025

#### **TIME SPREADS FUEL**

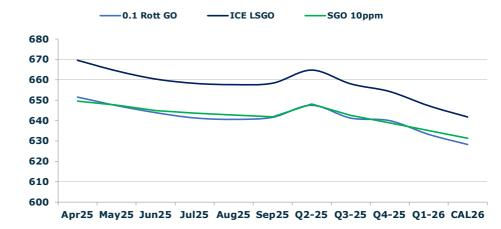
	Barges 3.5	S 380	Rott 0.5%	Sing 0.5%
Apr25/May25	4.25	4.75	3.75	1.50
May25/Jun25	6.50	5.50	2.75	1.50
Jun25/Jul25	7.00	7.50	2.50	1.50
Jul25/Aug25	7.75	7.75	2.50	1.50
Aug25/Sep25	8.50	8.25	2.75	1.50
Q2-25/Q3-25	20.00	20.75	8.00	7.75
Q3-25/Q4-25	18.75	20.75	7.50	7.75
Q4-25/Q1-26	1.00	20.75	5.00	7.75
CAL26/CAL27	12.50	12.00	3.0	11.50

### **GASOIL CURVES**

	Rott 0.1	SGO 10ppm	ICE GO
Apr25	651.5	649.5	669.5
May25	647.4	647.6	664.4
Jun25	643.9	644.9	660.4
Jul25	641.3	643.7	658.3
Aug25	640.6	642.8	657.6
Sep25	641.6	641.9	658.4
Q2-25	647.5	648.2	664.8
Q3-25	641.3	642.6	658.0
Q4-25	640.0	638.8	654.3
Q1-26	633.3	635.1	647.3
CAL26	628.3	631.4	641.8

### **EW SPREAD**

	EW380	EW0.5%
Apr25	7.00	31.50
May25	6.50	33.75
Jun25	7.50	34.00
Jul25	7.00	33.75
Aug25	7.00	33.50
Sep25	7.25	33.50
Q2-25	7.00	33.25
Q3-25	7.00	33.00
Q4-25	10.00	32.75
Q1-26	12.50	32.25
CAL26	13.50	32.25
Contact LIC:		



### Contact US:

Luke Longhurst
Email: lukel@freightinvestor.com
Mobile: (+44) 7966 968761

Jessie Deng

Email: jessied@freightinvestor.com

Mobile: (+86) 13524516743

Ricky Forman

 $\textbf{Email:} \ rickyf@freightinvestor.com$ 

Mobile: (+44) 7868 708719

**Jarryd Smith** 

Email: jarryds@freightinvestor.com

Mobile: (+65) 8798 4987

Sam Twyford

Email: samt@freightinvestor.com

Mobile: (+44) 7729 118643

Min Bao

Email: minb@freightinvestor.com

Mobile: (+65) 9785 4627

Archie Smith

Email: archies@freightinvestor.com

Mobile: (+44) 7355 020663

The information provided in this communication is not intended for retail clients. It is general in nature only and does not constitute advice or an offer to sell, or the solicitation of an offer to purchase any swap or other financial instruments, nor constitute any recommendation on our part. The information has been prepared without considering your investment objectives, financial situation, or knowledge and experience. This material is not a research report and is not intended as such. FIS is not responsible for any trading decisions taken based on this communication. Trading swaps and over-the-counter derivatives, exchange-traded derivatives, and options involve substantial risk and are not suitable for all investors. You are advised to perform an independent investigation to determine whether a transaction is suitable for you. No part of this material may be copied or duplicated in any form by any means or redistributed without our prior written consent. Freight Investor Services Ltd (FIS) is authorised and regulated by the Financial Conduct Authority (FRN: 211452) and is a member of the National Futures Association ("NFA"). Freight Investor Services PTE Ltd ("FIS PTE") is a private limited company, incorporated and registered in Singapore with company number 200603922G, and has subsidiary offices in India and Shanghai. Freight Investor Solutions DMCC ("FIS DMCC") is a private limited company, incorporated and registered in Dubai with company number DMCC1225. Further information about FIS including the location of its offices can be found on our website at freightinvestorservices.com