## FIS CONTAINER FFA REPORT

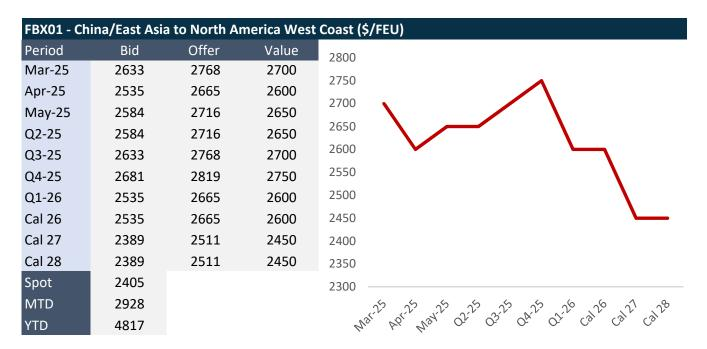
info@freightinvestor.com | freightinvestorservices.com | (+44) 2070901120

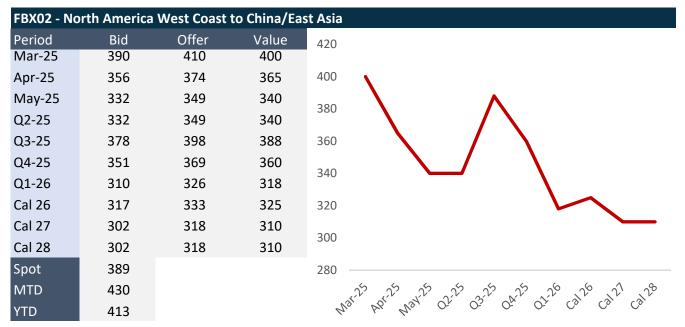
## 3/5/2025

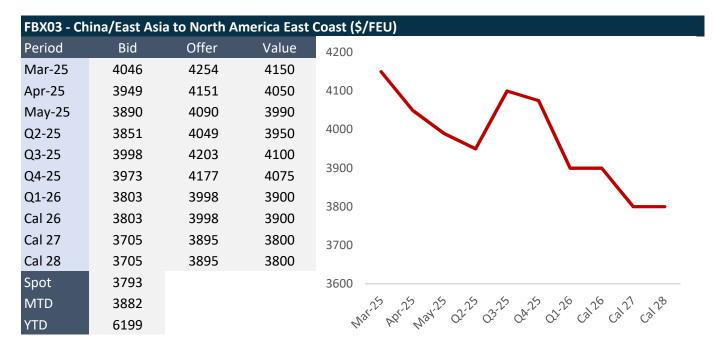
Over the last week, FBX01 has seen the most significant moves. FBX01 has had a 32.5% loss of \$1157 to \$2405/FEU. This is its' lowest level since Dec2023.

FBX03 also lost 18% - \$835 - this week to \$3793/FEU. FBX11 & FBX13 had smaller losses of just \$17 & \$27 respectively.

FBX02 dropped 16% by \$73 to \$389/FEU. FBX12 remained unchanged.







FBX1	11 Chir	na/East Asia	to North Eu	ope (\$/FEU)	)
Perio	od	Bid	Offer	Value	3600
Mar	-25	2925	3075	3000	
Apr-	25	2901	3049	2975	3100
May	<b>/-25</b>	2852	2998	2925	
Q2-2	25	2828	2973	2900	2600
Q3-2	25	2901	3049	2975	
Q4-2	25	2852	2998	2925	2100
Q1-2	26	2584	2716	2650	1600
Cal 2	26	2779	2921	2850	1000
Cal 2	27	2633	2768	2700	1100
Cal 2	28	2633	2768	2700	
Spot	t	3012			600
MTD	_	3012			4
YTD		3867			4

<b>FBX12</b> - No	orth Europe to	china/East	: Asia <b>(\$/FE</b> L	J)
Period	Bid	Offer	Value	470
Mar-25	412	434	423	
Apr-25	419	441	430	460
May-25	419	441	430	450
Q2-25	419	441	430	
Q3-25	449	472	460	440
Q4-25	449	472	460	430
Q1-26	424	446	435	400
Cal 26	449	472	460	420
Cal 27	449	472	460	410
Cal 28	449	472	460	400
Spot	422			400
MTD	422			" " " " " " " " " " " " " " " " " " "
YTD	466			7 , 7

FBX13 - Ch	ina/East Asia	a to the Med	iterranean (	\$/FEU)
Period	Bid	Offer	Value	4200
Mar-25	4022	4228	4125	
Apr-25	3851	4049	3950	4000
May-25	3803	3998	3900	
Q2-25	3803	3998	3900	3800
Q3-25	3851	4049	3950	
Q4-25	3803	3998	3900	3600
Q1-26	3413	3588	3500	3400
Cal 26	3583	3767	3675	3400
Cal 27	3388	3562	3475	3200
Cal 28	3388	3562	3475	
Spot	4147			3000
MTD	4220			4
YTD	4813			12

Written by Kieran Walsh

Samuel Margo

KieranW@freightinvestor.com t: +44 (0) 204 519 2856

m: +44 (0) 7749701509

SamuelM@freightinvestor.com m: +44 (0) 7519996844

The information provided in this communication is not intended for retail clients. It is general in nature only and does not constitute advice or an offer to sell, or the solicitation of an offer to purchase any swap or other financial instruments, nor constitute any recommendation on our part. The information has been prepared without considering your investment objectives, financial situation, or knowledge and experience. This material is not a research report and is not intended as such. FIS is not responsible for any trading decisions taken based on this communication. Trading swaps and over-the-counter derivatives, exchange-traded derivatives, and options involve substantial risk and are not suitable for all investors. You are advised to perform an independent investigation to determine whether a transaction is suitable for you. No part of this material may be copied or duplicated in any form by any means or redistributed without our prior written consent. Freight Investor Services Ltd (FIS) is authorised and regulated by the Financial Conduct Authority (FRN: 211452) and is a member of the National Futures Association ("NFA"). Freight Investor Services PTE Ltd ('FIS PTE') is a private limited company, incorporated and registered in Singapore with company number 200603922G, and has subsidiary offices in India and Shanghai. Freight Investor Solutions DMCC ('FIS DMCC') is a private limited company, incorporated and registered in Dubai with company number DMCC1225. Further information about FIS including the location of its offices can be found on our website