## **FIS** CONTAINER FFA REPORT

info@freightinvestor.com | freightinvestorservices.com | (+44) 2070901120

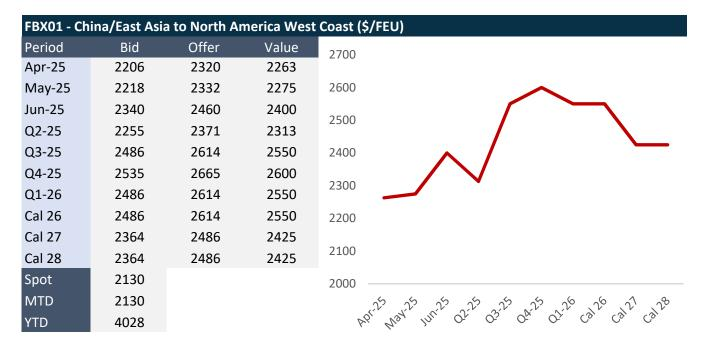
## 4/2/2025

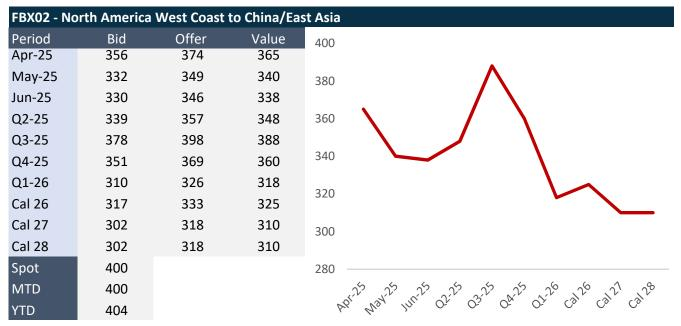
Over the last week, FBX13 saw the most noticable move, down \$362 to \$2877/FEU. This is its' lowest level since Dec23.

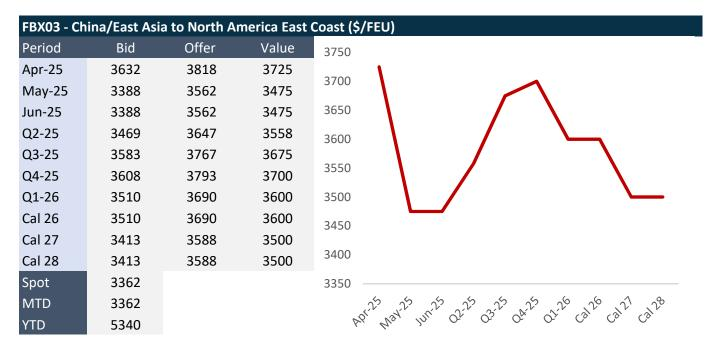
FBX01 and FBX03 are also both down \$58 & \$9 respectively.

FBX11 is the only fronthaul route with an increase in price this week. It is up \$56 to \$2314/FEU.

Looking at the backhaul routes, FBX02 had a \$25 jump to \$400/FEU. FBX12 is also up by just \$6 to \$429/FEU.







FBX11 Chi	na/East Asia t	to North Eu	rope (\$/FEU)	
Period	Bid	Offer	Value	3100
Apr-25	2511	2639	2575	
May-25	2559	2691	2625	2600
Jun-25	2657	2793	2725	2300
Q2-25	2576	2708	2642	2100
Q3-25	2803	2947	2875	2100
Q4-25	2754	2896	2825	
Q1-26	2486	2614	2550	1600
Cal 26	2486	2614	2550	
Cal 27	2413	2537	2475	1100
Cal 28	2413	2537	2475	
Spot	2314			600
MTD	2314			P
YTD	3486			P

FBX12	- North Europe	to China/East	: Asia <b>(\$/FEU</b>
Period	Bid	Offer	Value
Apr-25	419	441	430
May-25	419	441	430
Jun-25	419	441	430
Q2-25	419	441	430
Q3-25	449	472	460
Q4-25	449	472	460
Q1-26	424	446	435
Cal 26	449	472	460
Cal 27	449	472	460
Cal 28	449	472	460
Spot	429		
MTD	429		
YTD	451		

FBX13 -	China/East Asi	ia to the Med	literranean (	\$/FEU)
Period	Bid	Offer	Value	3700
Apr-25	3486	3664	3575	
May-25	3461	3639	3550	3600
Jun-25	3461	3639	3550	3500
Q2-25	3469	3647	3558	
Q3-25	3534	3716	3625	3400
Q4-25	3559	3741	3650	3300
Q1-26	3169	3331	3250	3300
Cal 26	3315	3485	3400	3200
Cal 27	3169	3331	3250	3100
Cal 28	3169	3331	3250	2100
Spot	2877			3000
MTD	2877			7
YTD	4421			8

Written by Kieran Walsh

Samuel Margo

KieranW@freightinvestor.com t: +44 (0) 204 519 2856 SamuelM@freightinvestor.com m: +44 (0) 7519996844

m: +44 (0) 7749701509

The information provided in this communication is not intended for retail clients. It is general in nature only and does not constitute advice or an offer to sell, or the solicitation of an offer to purchase any swap or other financial instruments, nor constitute any recommendation on our part. The information has been prepared without considering your investment objectives, financial situation, or knowledge and experience. This material is not a research report and is not intended as such. FIS is not responsible for any trading decisions taken based on this communication. Trading swaps and over-the-counter derivatives, exchange-traded derivatives, and options involve substantial risk and are not suitable for all investors. You are advised to perform an independent investigation to determine whether a transaction is suitable for you. No part of this material may be copied or duplicated in any form by any means or redistributed without our prior written consent. Freight Investor Services Ltd (FIS) is authorised and regulated by the Financial Conduct Authority (FRN: 211452) and is a member of the National Futures Association ("NFA"). Freight Investor Services PTE Ltd ('FIS PTE') is a private limited company, incorporated and registered in Singapore with company number 200603922G, and has subsidiary offices in India and Shanghai. Freight Investor Solutions DMCC ('FIS DMCC') is a private limited company, incorporated and registered in Dubai with company number DMCC1225. Further information about FIS including the location of its offices can be found on our website