## FIS CONTAINER FFA REPORT

info@freightinvestor.com | freightinvestorservices.com | (+44) 2070901120

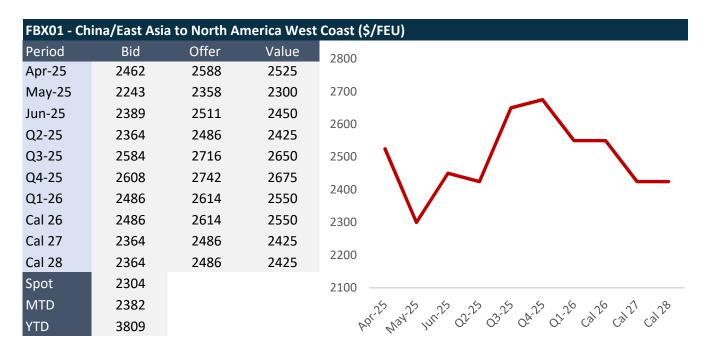
## 4/16/2025

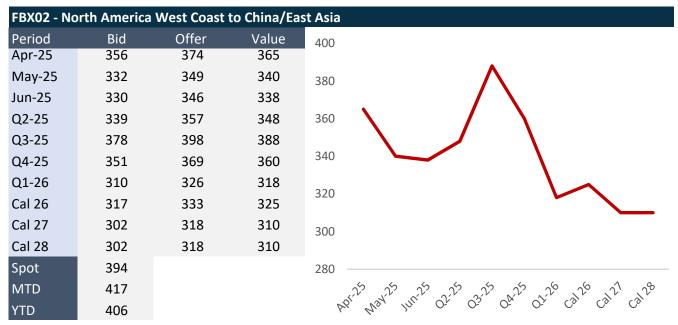
Over the last week, FBX03 saw the most notable move down \$232 to \$3405/FEU. FBX01 is also down by \$149 to \$2304/FEU.

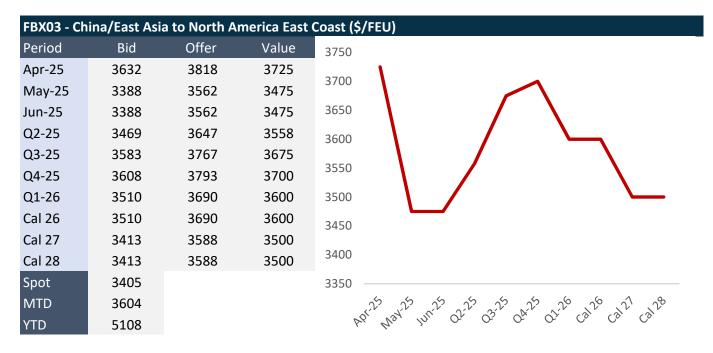
FBX11 is down less notably by just \$89 to \$2260/FEU.

FBX13 is the only fronthaul route to rise this week, up \$89 to \$2836/FEU.

Looking at the backhaul routes, FBX02 was down \$40 and FBX12 was up \$20.







F	BX11 Chir	na/East Asia t	to North Eu	rope (\$/FEU)	
F	Period	Bid	Offer	Value	3100
F	Apr-25	2486	2614	2550	
ľ	May-25	2559	2691	2625	2600
J	lun-25	2730	2870	2800	2300
C	Q2-25	2592	2724	2658	2100
C	Q3-25	2828	2973	2900	2100
C	Q4-25	2828	2973	2900	
C	Q1-26	2633	2768	2700	1600
C	Cal 26	2486	2614	2550	
(	Cal 27	2413	2537	2475	1100
C	Cal 28	2413	2537	2475	
S	Spot	2260			600
N	MTD	2376			P
Υ	/TD	3337			P

<b>FBX12</b> - No	orth Europe to	o China/East	: Asia <b>(\$/FE</b> L	J)
Period	Bid	Offer	Value	465
Apr-25	419	441	430	460
May-25	419	441	430	455
Jun-25	419	441	430	450
Q2-25	419	441	430	445
Q3-25	449	472	460	440
Q4-25	449	472	460	435
Q1-26	424	446	435	430
Cal 26	449	472	460	425
Cal 27	449	472	460	
Cal 28	449	472	460	420
Spot	463			415
MTD	446			P <sub>2</sub>
YTD	451			,

FBX13 - Ch	ina/East Asia	to the Med	literranean (	\$/FEU)
Period	Bid	Offer	Value	3700
Apr-25	3486	3664	3575	
May-25	3461	3639	3550	3600
Jun-25	3461	3639	3550	3500
Q2-25	3469	3647	3558	
Q3-25	3534	3716	3625	3400
Q4-25	3559	3741	3650	3300
Q1-26	3169	3331	3250	2300
Cal 26	3315	3485	3400	3200
Cal 27	3169	3331	3250	3100
Cal 28	3169	3331	3250	3100
Spot	2836			3000
MTD	2788			P
YTD	4199			P

Written by Kieran Walsh

Samuel Margo

KieranW@freightinvestor.com t: +44 (0) 204 519 2856

m: +44 (0) 7749701509

SamuelM@freightinvestor.com m: +44 (0) 7519996844

The information provided in this communication is not intended for retail clients. It is general in nature only and does not constitute advice or an offer to sell, or the solicitation of an offer to purchase any swap or other financial instruments, nor constitute any recommendation on our part. The information has been prepared without considering your investment objectives, financial situation, or knowledge and experience. This material is not a research report and is not intended as such. FIS is not responsible for any trading decisions taken based on this communication. Trading swaps and over-the-counter derivatives, exchange-traded derivatives, and options involve substantial risk and are not suitable for all investors. You are advised to perform an independent investigation to determine whether a transaction is suitable for you. No part of this material may be copied or duplicated in any form by any means or redistributed without our prior written consent. Freight Investor Services Ltd (FIS) is authorised and regulated by the Financial Conduct Authority (FRN: 211452) and is a member of the National Futures Association ("NFA"). Freight Investor Services PTE Ltd ('FIS PTE') is a private limited company, incorporated and registered in Singapore with company number 200603922G, and has subsidiary offices in India and Shanghai. Freight Investor Solutions DMCC ('FIS DMCC') is a private limited company, incorporated and registered in Dubai with company number DMCC1225. Further information about FIS including the location of its offices can be found on our website