FIS

Fuel Oil Daily Evening Report

London +44 20 7090 1134 - info@freightinvestor.com | Singapore +65 6535 5189 - info@freightinvestor.asia | Shanghai +86 21 63012568

Oil and Energy Market News

The July Brent crude future is down 0.80% on the day, having reversed earlier small gains due to an increased trade optimism as US and China agreed to start talks. Trump said on Tuesday the bombing of Yemen will stop as a ceasefire with the Houthis is brokered via Oman, in a move he said will stop attacks on ships. Here is the API weekly oil stock data from late yesterday according to Bloomberg.

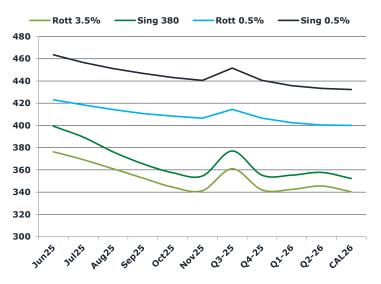
Crude -4.49mbbl Cushing -0.854mbbl Gasoline -1.97mbbl Distillate +2.24mbbl

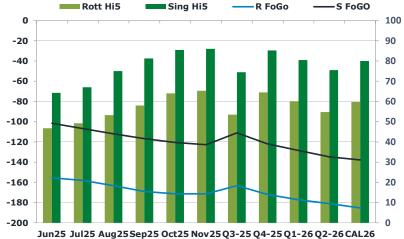
EIA US crude inventories are today expected to show a draw of 1.63mbbl and with a draw of 1.42mbbl for gasoline, draw of 0.39mbbl for distillates and 0.45 percentage point rise in refinery utilisation, a Bloomberg survey shows.

07 May 2025

Brent

61.41	Barges 3.5 %	Sing 380cst	Rott 0.5%	Sing 0.5%	Sing Hi5
Jun25	376.25	399.25	423.00	463.50	64
Jul25	369.25	389.50	418.50	456.50	67
Aug25	361.00	376.25	414.25	451.25	75
Sep25	352.75	365.50	410.75	446.75	81
Oct25	344.50	357.50	408.50	443.00	86
Nov25	341.25	354.50	406.50	440.50	86
Q3-25	361.00	377.00	414.50	451.50	75
Q4-25	342.00	355.25	406.50	440.50	85
Q1-26	342.50	355.25	402.50	435.75	81
Q2-26	345.50	357.75	400.25	433.25	76
CAL26	340.25	352.25	400.00	432.25	80





Fuel Oil Market News

An active day on back-end spreads with Sing 0.5% spreads going well bid as far as Q3 26. The June/July 25 contract trades at 6.75 in good volume, up 25c from its settlement. Sing 0.5% cracks pushed up to highs of \$11.93/bbl from its \$11.46.bbl settlement. The Sing 380 crack is up \$0.60 on the day trading at \$1.40/bbl. Even with 0.5% cracks strong, a lower crude keeps flat price flat on the day.

	Rott GOFO	Sing GOFO	R FoGo	S FoGO	Rott Hi5
Jun25	202.35	165.85	-155.50	-101.50	47
Jul25	207.35	173.74	-158.00	-106.75	49
Aug25	216.38	187.06	-163.25	-112.00	53
Sep25	226.88	197.89	-169.00	-116.75	58
Oct25	235.17	205.89	-171.25	-120.50	64
Nov25	236.46	208.74	-171.25	-122.75	65
Q3-25	216.75	185.48	-163.25	-111.00	54
Q4-25	236.50	207.23	-172.00	-122.00	65
Q1-26	237.25	209.09	-177.25	-128.50	60
Q2-26	235.75	210.31	-181.00	-134.75	55
CAL26	245.00	217.68	-185.25	-137.75	60
CAL 26	236.20	210.13	0.00	-124.75	70

EMISSIONS | OIL | FERROUS | FREIGHT | AGRI | METALS | ENERGY | PHYSICAL FREIGHT |

FIS

Fuel Oil Daily Evening Report

London +44 20 7090 1134 - info@freightinvestor.com | Singapore +65 6535 5189 - info@freightinvestor.asia | Shanghai +86 21 63012568

07 May 2025

TIME SPREADS FUEL

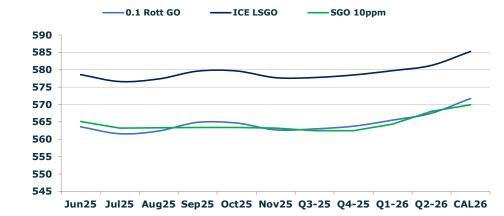
	Barges 3.5	S 380	Rott 0.5%	Sing 0.5%
Jun25/Jul25	7.00	9.75	4.50	7.00
Jul25/Aug25	8.25	13.25	4.25	5.25
Aug25/Sep25	8.25	10.75	3.50	4.50
Sep25/Oct25	8.25	8.00	2.25	3.75
Oct25/Nov25	3.25	3.00	2.00	2.50
Q3-25/Q4-25	19.00	21.75	8.00	11.00
Q4-25/Q1-26	-0.50	21.75	4.00	11.00
Q1-26/Q2-26	-3.00	21.75	2.25	11.00
CAL26/CAL27	5.50	4.75	2.3	-0.75

GASOIL CURVES

	Rott 0.1	SGO 10ppm	ICE GO
Jun25	563.6	565.1	578.6
Jul25	561.6	563.2	576.6
Aug25	562.4	563.3	577.4
Sep25	564.9	563.4	579.6
Oct25	564.7	563.4	579.7
Nov25	562.7	563.2	577.7
Q3-25	563.0	562.5	577.8
Q4-25	563.8	562.5	578.5
Q1-26	565.5	564.3	579.8
Q2-26	567.5	568.1	581.3
CAL26	571.8	569.9	585.3

EW SPREAD

	EW380	EW0.5%
Jun25	23.00	40.50
Jul25	20.25	38.00
Aug25	15.25	37.00
Sep25	12.75	36.00
Oct25	13.00	34.50
Nov25	13.25	34.00
Q3-25	16.00	33.75
Q4-25	13.25	33.50
Q1-26	12.75	33.25
Q2-26	12.25	33.00
CAL26	11.25	33.00



Contact US:

Luke Longhurst Email: lukel@freightinvestor.com

Mobile: (+44) 7966 968761

Jessie Deng

Email: jessied@freightinvestor.com

Mobile: (+86) 13524516743

Ricky Forman

 $\textbf{Email:} \ \mathsf{rickyf} @ \mathsf{freightinvestor.com}$

Mobile: (+44) 7868 708719

Jarryd Smith

Email: jarryds@freightinvestor.com

Mobile: (+65) 8798 4987

Sam Twyford

Email: samt@freightinvestor.com

Mobile: (+44) 7729 118643

Min Bao

Email: minb@freightinvestor.com

Mobile: (+65) 9785 4627

Archie Smith

Email: archies@freightinvestor.com

Mobile: (+44) 7355 020663

The information provided in this communication is not intended for retail clients. It is general in nature only and does not constitute advice or an offer to sell, or the solicitation of an offer to purchase any swap or other financial instruments, nor constitute any recommendation on our part. The information has been prepared without considering your investment objectives, financial situation, or knowledge and experience. This material is not a research report and is not intended as such. FIS is not responsible for any trading decisions taken based on this communication. Trading swaps and over-the-counter derivatives, exchange-traded derivatives, and options involve substantial risk and are not suitable for all investors. You are advised to perform an independent investigation to determine whether a transaction is suitable for you. No part of this material may be copied or duplicated in any form by any means or redistributed without our prior written consent. Freight Investor Services Ltd (FIS) is authorised and regulated by the Financial Conduct Authority (FRN: 211452) and is a member of the National Futures Association ("NFA"). Freight Investor Services PTE Ltd ("FIS PTE") is a private limited company, incorporated and registered in Singapore with company number 200603922G, and has subsidiary offices in India and Shanghai. Freight Investor Solutions DMCC ("FIS DMCC") is a private limited company, incorporated and registered in Dubai with company number DMCC1225. Further information about FIS including the location of its offices can be found on our website at freightinvestorservices.com