EMISSIONS | OIL | FERROUS | FREIGHT | AGRI | METALS | ENERGY | PHYSICAL FREIGHT |

FIS

Fuel Oil Daily Morning Report

London +44 20 7090 1134 - info@freightinvestor.com | Singapore +65 6535 5189 - info@freightinvestor.asia | Shanghai +86 21 63012568

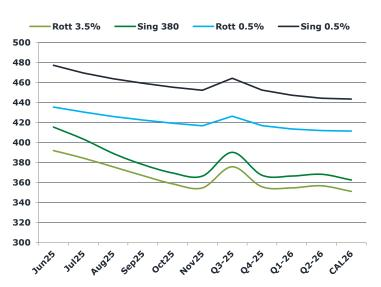
Oil and Energy Market News

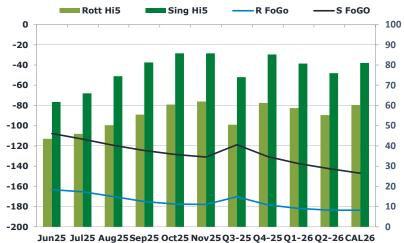
July Brent Crude is up 1.25% so far this morning. Crude oil prices continue to rally after news of a US trade deal with the UK and talks scheduled with China this weekend drove optimism across markets. Focus is still on a positive deal between the US and China. US Treasury Secretary Bessent and Trade Representative Greer will meet China's Vice Premier Lifeng in Switzerland on Saturday. Oversupply risks from an OPEC+ cause downward pressure and lead increase in supply and concerns for an impact of a global slowdown on oil demand.

09 May 2025

Brent

63.58	Barges 3.5 %	Sing 380cst	Rott 0.5%	Sing 0.5%	Sing Hi5
Jun25	392.00	415.50	435.50	477.25	62
Jul25	384.50	403.50	430.50	469.50	66
Aug25	375.75	389.25	426.00	463.75	75
Sep25	367.00	378.00	422.50	459.25	81
Oct25	358.75	369.50	419.25	455.25	86
Nov25	354.75	366.50	416.75	452.25	86
Q3-25	375.75	390.25	426.25	464.25	74
Q4-25	355.75	367.25	417.00	452.50	85
Q1-26	354.75	366.50	413.50	447.25	81
Q2-26	356.75	368.25	412.00	444.25	76
CAL26	351.25	362.50	411.50	443.50	81





Fuel Oil Market News

Both Singapore high and low sulphur spreads were active this morning in the early window but are flat now. Cracks look steady on the day so far. With cracks flat, but Brent ticking up we have seen a slight push in flat price, with the June Sing 0.5% trading \$5 above settlement so far.

	Rott GOFO	Sing GOFO	R FoGo	S FoGO	Rott Hi5
Jun25	206.76	169.51	-163.25	-107.75	44
Jul25	211.37	179.20	-165.25	-113.25	46
Aug25	220.13	194.12	-170.00	-119.50	50
Sep25	230.40	205.82	-175.00	-124.50	56
Oct25	238.07	214.25	-177.50	-128.50	61
Nov25	239.71	216.65	-177.75	-131.00	62
Q3-25	220.75	192.71	-170.25	-118.75	51
Q4-25	239.50	215.71	-178.25	-130.50	61
Q1-26	240.50	218.33	-181.75	-137.50	59
Q2-26	238.75	218.44	-183.50	-142.50	55
CAL26	243.75	227.91	-183.50	-147.00	60
CAL 26	236.50	221.12	0.00	-133.75	69

EMISSIONS | OIL | FERROUS | FREIGHT | AGRI | METALS | ENERGY | PHYSICAL FREIGHT |

FIS

Fuel Oil Daily Morning Report

London +44 20 7090 1134 - info@freightinvestor.com | Singapore +65 6535 5189 - info@freightinvestor.asia | Shanghai +86 21 63012568

09 May 2025

TIME SPREADS FUEL

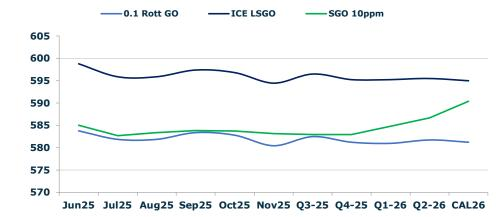
	Barges 3.5	S 380	Rott 0.5%	Sing 0.5%
Jun25/Jul25	7.50	12.00	5.00	7.75
Jul25/Aug25	8.75	14.25	4.50	5.75
Aug25/Sep25	8.75	11.25	3.50	4.50
Sep25/Oct25	8.25	8.50	3.25	4.00
Oct25/Nov25	4.00	3.00	2.50	3.00
Q3-25/Q4-25	20.00	23.00	9.25	11.75
Q4-25/Q1-26	1.00	23.00	3.50	11.75
Q1-26/Q2-26	-2.00	23.00	1.50	11.75
CAL26/CAL27	5.75	5.50	2.3	-0.75

GASOIL CURVES

	Rott 0.1	SGO 10ppm	ICE GO
Jun25	583.8	585.0	598.8
Jul25	581.9	582.7	595.9
Aug25	581.9	583.4	595.9
Sep25	583.4	583.8	597.4
Oct25	582.8	583.7	596.8
Nov25	580.5	583.1	594.5
Q3-25	582.5	583.0	596.5
Q4-25	581.3	583.0	595.3
Q1-26	581.0	584.8	595.3
Q2-26	581.8	586.7	595.5
CAL26	581.3	590.4	595.0

EW SPREAD

	EW380	EW0.5%
Jun25	23.50	41.75
Jul25	19.00	39.00
Aug25	13.50	37.75
Sep25	11.00	36.75
Oct25	10.75	36.00
Nov25	11.75	35.50
Q3-25	14.50	35.00
Q4-25	11.50	34.25
Q1-26	11.75	33.75
Q2-26	11.50	33.25
CAL26	12.00	32.75



Contact US:

Luke Longhurst

Email: lukel@freightinvestor.com Mobile: (+44) 7966 968761

Jessie Deng

Email: jessied@freightinvestor.com

Mobile: (+86) 13524516743

Ricky Forman

Email: rickyf@freightinvestor.com

Mobile: (+44) 7868 708719

Jarryd Smith

Email: jarryds@freightinvestor.com

Mobile: (+65) 8798 4987

Sam Twyford

 $\textbf{Email:} \ samt@freightinvestor.com$

Mobile: (+44) 7729 118643

Min Bao

Email: minb@freightinvestor.com

Mobile: (+65) 9785 4627

Archie Smith

Email: archies@freightinvestor.com

Mobile: (+44) 7355 020663

The information provided in this communication is not intended for retail clients. It is general in nature only and does not constitute advice or an offer to sell, or the solicitation of an offer to purchase any swap or other financial instruments, nor constitute any recommendation on our part. The information has been prepared without considering your investment objectives, financial situation, or knowledge and experience. This material is not a research report and is not intended as such. FIS is not responsible for any trading decisions taken based on this communication. Trading swaps and over-the-counter derivatives, exchange-traded derivatives, and options involve substantial risk and are not suitable for all investors. You are advised to perform an independent investigation to determine whether a transaction is suitable for you. No part of this material may be copied or duplicated in any form by any means or redistributed without our prior written consent. Freight Investor Services Ltd (FIS) is authorised and regulated by the Financial Conduct Authority (FRN: 211452) and is a member of the National Futures Association ("NFA"). Freight Investor Services PTE Ltd ("FIS PTE") is a private limited company, incorporated and registered in Singapore with company number 200603922G, and has subsidiary offices in India and Shanghai. Freight Investor Solutions DMCC ("FIS DMCC") is a private limited company, incorporated and registered in Dubai with company number DMCC1225. Further information about FIS including the location of its offices can be found on our website at freightinvestorservices.com