# FIS

## **Fuel Oil Daily Morning Report**

London +44 20 7090 1134 - info@freightinvestor.com | Singapore +65 6535 5189 - info@freightinvestor.asia | Shanghai +86 21 63012568

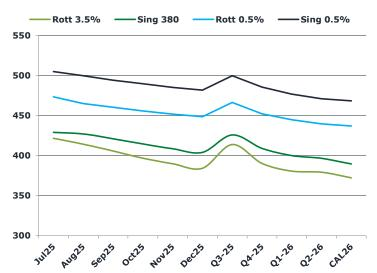
### 24 June 2025

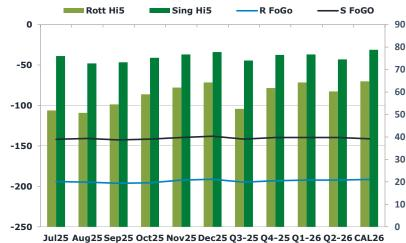
### Oil and Energy Market News

Oil prices fell sharply from a high of \$81.40/bbl following U.S. President Donald Trump's announcement of a ceasefire between Iran and Israel. Front-month Brent has now dropped to its lowest level since June 11. Iran was expected to cease military operations by 0500 BST, with Israel to follow by 1100 BST. President Trump warned that the truce must not be violated. However, there are emerging reports that the ceasefire may already have been broken, with Israel accusing Iran of launching missiles shortly after the truce took effect. As a result, the geopolitical risk premium is beginning to unwind, though the situation remains fluid. Fears of major disruptions to Iranian oil infrastructure and shipping through the Strait of Hormuz have temporarily eased. Market uncertainty persists, driven by geopolitical volatility, ongoing trade tensions, and OPEC's gradual output normalisation—all of which continue to shape the global demand-supply balance.

#### **Brent**

| 69.34 | Barges 3.5 % | Sing 380cst | Rott 0.5% | Sing 0.5% | Sing Hi5 |
|-------|--------------|-------------|-----------|-----------|----------|
| Jul25 | 421.50       | 429.00      | 473.25    | 505.00    | 76       |
| Aug25 | 414.25       | 427.00      | 465.00    | 499.75    | 73       |
| Sep25 | 405.75       | 421.00      | 460.25    | 494.25    | 73       |
| Oct25 | 396.75       | 414.50      | 455.75    | 489.75    | 75       |
| Nov25 | 389.75       | 408.50      | 451.75    | 485.25    | 77       |
| Dec25 | 384.25       | 404.00      | 448.50    | 481.75    | 78       |
| Q3-25 | 413.75       | 425.75      | 466.25    | 499.75    | 74       |
| Q4-25 | 390.25       | 409.00      | 452.00    | 485.50    | 77       |
| Q1-26 | 380.50       | 400.00      | 444.75    | 476.75    | 77       |
| Q2-26 | 379.25       | 396.50      | 439.50    | 471.00    | 75       |
| CAL26 | 372.25       | 389.50      | 437.00    | 468.25    | 79       |





### Fuel Oil Market News

This morning, we have seen a push on VLSFO crack products, the July Sing 0.5% crack is currently up \$0.25/bbl and the July Rott 0.5% crack is currently up \$0.49/bbl. With a harsh drop on Brent, we have seen a huge effect on flat price across the board. The July Sing 0.5% contract is currently down \$15/mt on the day. Sing 380 spreads have looked well offered this morning, with fierce changes across the 2025 curve. The July / Aug Sing 380 contract is currently down \$1.75/mt from settlement, with the Sep / Oct Sing 380 contract seeing the biggest change, currently down \$2.25/mt from settlement.

|        | Rott GOFO | Sing GOFO | R FoGo  | S FoGO  | Rott Hi5 |
|--------|-----------|-----------|---------|---------|----------|
| Jul25  | 245.64    | 217.64    | -194.00 | -141.75 | 52       |
| Aug25  | 245.47    | 213.53    | -194.75 | -140.75 | 51       |
| Sep25  | 250.72    | 215.80    | -196.25 | -142.50 | 55       |
| Oct25  | 254.50    | 216.72    | -195.50 | -141.50 | 59       |
| Nov25  | 254.32    | 216.38    | -192.25 | -139.75 | 62       |
| Dec25  | 255.61    | 215.67    | -191.25 | -138.00 | 64       |
| Q3-25  | 247.25    | 215.57    | -194.75 | -141.50 | 53       |
| Q4-25  | 254.75    | 216.26    | -193.00 | -139.75 | 62       |
| Q1-26  | 256.50    | 216.22    | -192.25 | -139.50 | 64       |
| Q2-26  | 252.50    | 214.15    | -192.25 | -139.75 | 60       |
| CAL26  | 256.25    | 219.89    | -191.50 | -141.25 | 65       |
| CAL 26 | 258.00    | 238.63    | 0.00    | -160.25 | 65       |

EMISSIONS | OIL | FERROUS | FREIGHT | AGRI | METALS | ENERGY | PHYSICAL FREIGHT |

# FIS

## **Fuel Oil Daily Morning Report**

London +44 20 7090 1134 - info@freightinvestor.com | Singapore +65 6535 5189 - info@freightinvestor.asia | Shanghai +86 21 63012568

### 24 June 2025

### **TIME SPREADS FUEL**

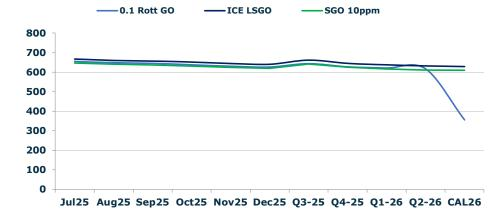
|             | Barges 3.5 | S 380 | Rott 0.5% | Sing 0.5% |
|-------------|------------|-------|-----------|-----------|
| Jul25/Aug25 | 7.25       | 2.00  | 8.25      | 5.25      |
| Aug25/Sep25 | 8.50       | 6.00  | 4.75      | 5.50      |
| Sep25/Oct25 | 9.00       | 6.50  | 4.50      | 4.50      |
| Oct25/Nov25 | 7.00       | 6.00  | 4.00      | 4.50      |
| Nov25/Dec25 | 5.50       | 4.50  | 3.25      | 3.50      |
|             |            |       |           |           |
| Q3-25/Q4-25 | 23.50      | 16.75 | 14.25     | 14.25     |
| Q4-25/Q1-26 | 9.75       | 16.75 | 7.25      | 14.25     |
| Q1-26/Q2-26 | 1.25       | 16.75 | 5.25      | 14.25     |
|             |            |       |           |           |
| CAL26/CAL27 | 12.50      | 13.75 | 10.8      | 14.00     |
| EW CDDEAD   | -          | -     |           |           |

### **GASOIL CURVES**

| -     | Rott 0.1 | SGO 10ppm | ICE GO |
|-------|----------|-----------|--------|
| Jul25 | 654.1    | 646.6     | 667.1  |
| Aug25 | 647.7    | 640.5     | 659.7  |
| Sep25 | 644.5    | 636.8     | 656.5  |
| Oct25 | 637.3    | 631.2     | 651.3  |
| Nov25 | 630.1    | 624.9     | 644.1  |
| Dec25 | 625.9    | 619.7     | 639.9  |
| Q3-25 | 643.3    | 641.3     | 661.0  |
| Q4-25 | 626.8    | 625.3     | 645.0  |
| Q1-26 | 621.0    | 616.2     | 637.0  |
| Q2-26 | 617.3    | 610.7     | 631.8  |
| CAL26 | 355.5    | 609.4     | 628.5  |

#### **EW SPREAD**

|       | EW380 | EW0.5% |
|-------|-------|--------|
| Jul25 | 7.50  | 31.75  |
| Aug25 | 12.75 | 34.75  |
| Sep25 | 15.25 | 34.00  |
| Oct25 | 17.75 | 34.00  |
| Nov25 | 18.75 | 33.50  |
| Dec25 | 19.75 | 33.25  |
| Q3-25 | 12.00 | 32.50  |
| Q4-25 | 18.75 | 31.75  |
| Q1-26 | 19.50 | 31.50  |
| Q2-26 | 17.25 | 31.50  |
| CAL26 | 14.50 | 31.50  |



### Contact US:

Luke Longhurst
Email: lukel@freightinvestor.com

Mobile: (+44) 7966 968761

Jessie Deng

Email: jessied@freightinvestor.com

Mobile: (+86) 13524516743

**Ricky Forman** 

Email: rickyf@freightinvestor.com

Mobile: (+44) 7868 708719

Jarryd Smith

Email: jarryds@freightinvestor.com

Mobile: (+65) 8798 4987

Sam Twyford

Email: samt@freightinvestor.com

Mobile: (+44) 7729 118643

Min Bao

Email: minb@freightinvestor.com

Mobile: (+65) 9785 4627

Archie Smith

Email: archies@freightinvestor.com

Mobile: (+44) 7355 020663

The information provided in this communication is not intended for retail clients. It is general in nature only and does not constitute advice or an offer to sell, or the solicitation of an offer to purchase any swap or other financial instruments, nor constitute any recommendation on our part. The information has been prepared without considering your investment objectives, financial situation, or knowledge and experience. This material is not a research report and is not intended as such. FIS is not responsible for any trading decisions taken based on this communication. Trading swaps and over-the-counter derivatives, exchange-traded derivatives, and options involve substantial risk and are not suitable for all investors. You are advised to perform an independent investigation to determine whether a transaction is suitable for you. No part of this material may be copied or duplicated in any form by any means or redistributed without our prior written consent. Freight Investor Services Ltd (FIS) is authorised and regulated by the Financial Conduct Authority (FRN: 211452) and is a member of the National Futures Association ("NFA"). Freight Investor Services PTE Ltd ("FIS PTE") is a private limited company, incorporated and registered in Singapore with company number 200603922G, and has subsidiary offices in India and Shanghai. Freight Investor Solutions DMCC ("FIS DMCC") is a private limited company, incorporated and registered in Dubai with company number DMCC1225. Further information about FIS including the location of its offices can be found on our website at freightinvestorservices.com