FIS CONTAINER FFA REPORT

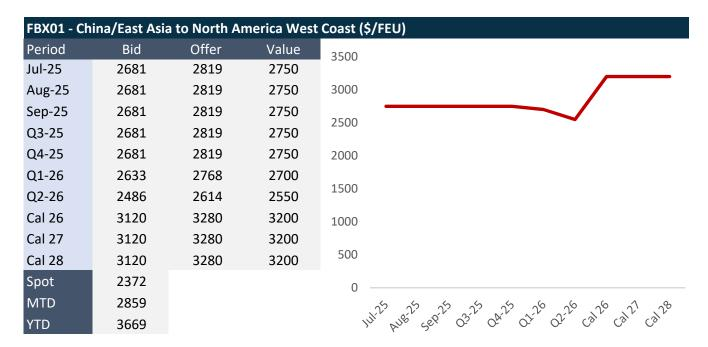
info@freightinvestor.com | freightinvestorservices.com | (+44) 2070901120

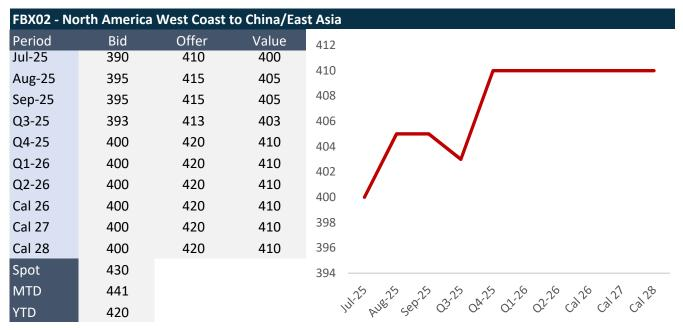
7/9/2025

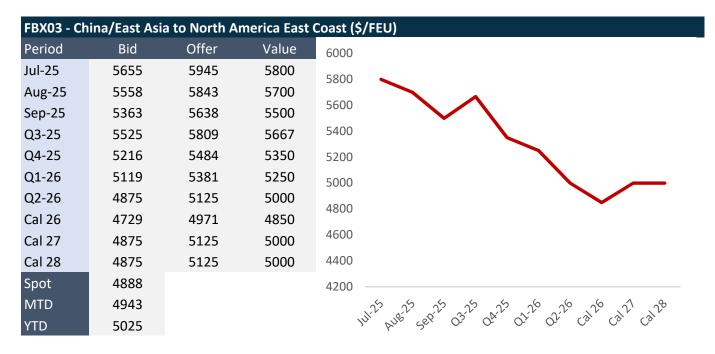
Over the last week, all FBX routes have fallen in spot price. Most notably, FBX01 has declined \$1077 - 31% - to \$2372/FEU. FBX13 saw the next largest move, down \$190 to \$3806/FEU.

FBX03 dropped by \$71 to \$4888/FEU and FBX11 dropped just \$16 to its' current spot rate of \$3542/FEU.

On the backhaul routes, FBX02 and FBX12 were down \$29 and \$30 respectively.







FBX11 Chi	na/East Asia	to North Eu	rope (\$/FEU)	J)
Period	Bid	Offer	Value	4100
Jul-25	2925	3075	3000	
Aug-25	2925	3075	3000	3600
Sep-25	2876	3024	2950	3100
Q3-25	2908	3058	2983	
Q4-25	2803	2947	2875	2600
Q1-26	2681	2819	2750	2100
Q2-26	2633	2768	2700	2100
Cal 26	3608	3793	3700	1600
Cal 27	3413	3588	3500	1100
Cal 28	3413	3588	3500	1100
Spot	3542			600
MTD	3496			Miss Mary Saby Osiya Origa Osiya (aya (aya)
YTD	3060			11, 12 18 285 03 0/2 03 07 08 02 08

FBX12	- North Euro	pe to China/Ea	ast Asia (\$/FE l	J)
Period	Bid	Offer	Value	440
Jul-25	400	420	410	435
Aug-25	400	420	410	430
Sep-25	400	420	410	
Q3-25	400	420	410	425
Q4-25	405	425	415	420
Q1-26	405	425	415	415
Q2-26	405	425	415	410
Cal 26	424	446	435	405
Cal 27	424	446	435	400
Cal 28	424	446	435	
Spot	453			395
MTD	478			S
YTD	450			

FBX13 - Ch	ina/East Asia	to the Med	iterranean (\$/FEU)
Period	Bid	Offer	Value	4400
Jul-25	4193	4408	4300	
Aug-25	4144	4356	4250	4200
Sep-25	3900	4100	4000	
Q3-25	4078	4288	4183	4000
Q4-25	3705	3895	3800	
Q1-26	3656	3844	3750	3800
Q2-26	3510	3690	3600	3600
Cal 26	3900	4100	4000	3000
Cal 27	3900	4100	4000	3400
Cal 28	3900	4100	4000	0.00
Spot	3806			3200
MTD	3877			,
YTD	3963			`

Written by Kieran Walsh

Samuel Margo

KieranW@freightinvestor.com t: +44 (0) 204 519 2856 SamuelM@freightinvestor.com m: +44 (0) 7519996844

m: +44 (0) 7749701509

The information provided in this communication is not intended for retail clients. It is general in nature only and does not constitute advice or an offer to sell, or the solicitation of an offer to purchase any swap or other financial instruments, nor constitute any recommendation on our part. The information has been prepared without considering your investment objectives, financial situation, or knowledge and experience. This material is not a research report and is not intended as such. FIS is not responsible for any trading decisions taken based on this communication. Trading swaps and over-the-counter derivatives, exchange-traded derivatives, and options involve substantial risk and are not suitable for all investors. You are advised to perform an independent investigation to determine whether a transaction is suitable for you. No part of this material may be copied or duplicated in any form by any means or redistributed without our prior written consent. Freight Investor Services Ltd (FIS) is authorised and regulated by the Financial Conduct Authority (FRN: 211452) and is a member of the National Futures Association ("NFA"). Freight Investor Services PTE Ltd ('FIS PTE') is a private limited company, incorporated and registered in Singapore with company number 200603922G, and has subsidiary offices in India and Shanghai. Freight Investor Solutions DMCC ('FIS DMCC') is a private limited company, incorporated and registered in Dubai with company number DMCC1225. Further information about FIS including the location of its offices can be found on our website